# VICTORIAN VET STUDENT STATISTICAL COLLECTION GUIDELINES – 2025

Revision: March 2025



Jobs, Skills, Industry and Regions



Title:	Victorian VET Student Statistical Collection Guidelines – 2025			
Published by:	Policy and Strategy Division			
	Skills and Employment			
	Department of Jobs, Skills, Industry and Regions			
	Level 32, 35 Collins Street			
	Melbourne VIC 3000			
Postal address:	PO Box 4367			
	Melbourne VIC 3001			
Contact:	Via SVTS Enquiry			
Published on:	DJSIR website			
Released:	October 2024			
Revised:	4/3/2025			
Authorised by:	The Victorian Government			
	1 Treasury Place			
	East Melbourne VIC 3002			

© Copyright State of Victoria, Department of Jobs, Skills, Industry and Regions 2025 Except for any logos, emblems, trademarks, artwork, and photography this

document is made available under the terms of the Creative Commons Attribution 3.0 Australia license.



ent



# Revisions

This section documents minor amendments including corrections, grammar, or formatting changes applied to the most recently published Guidelines. It may also include changes previously communicated via a Contract Notification or SVTS release notes. The purpose of a Revision section is to allow more frequent and up to date communication of changes that affect the Victorian VET Student Statistical Collection. These types of changes form part of the document maintenance process and do not require executive approval.

The Victorian VET Student Statistical Collection Guidelines versions with a summary of changes, will continue to be published annually or more frequent depending on the scope of changes throughout the collection year. Revisions will be published on a as needs basis and announced on SVTS when released. This will allow timely corrections and updates and limit the annual versions for major changes.

Revision date	Revision Description
4/3/2025	For the ANZSCO data element, removed reference to OSCA – Occupation Standard Classification for Australia, 2024 and reinstated the 2024 Guidelines version of the data element description.
	The 2025 update was premature and will be reinstated when these changes are implemented in TGA. For updates, please refer to the NCVER website on managing the transition from ANZSCO in AVETMISS and national reporting.





# **Section Overview**

Revisions	4
About this document	11
Data submission	15
Submission structure	16
File structures overview	18
Data element definitions	
Glossary	201
Appendix 1: Standard enrolment questions	209
Appendix 2: Websites and publications	223
Appendix 3: Summary of Changes	225
Appendix 4: Specific reporting requirements	226



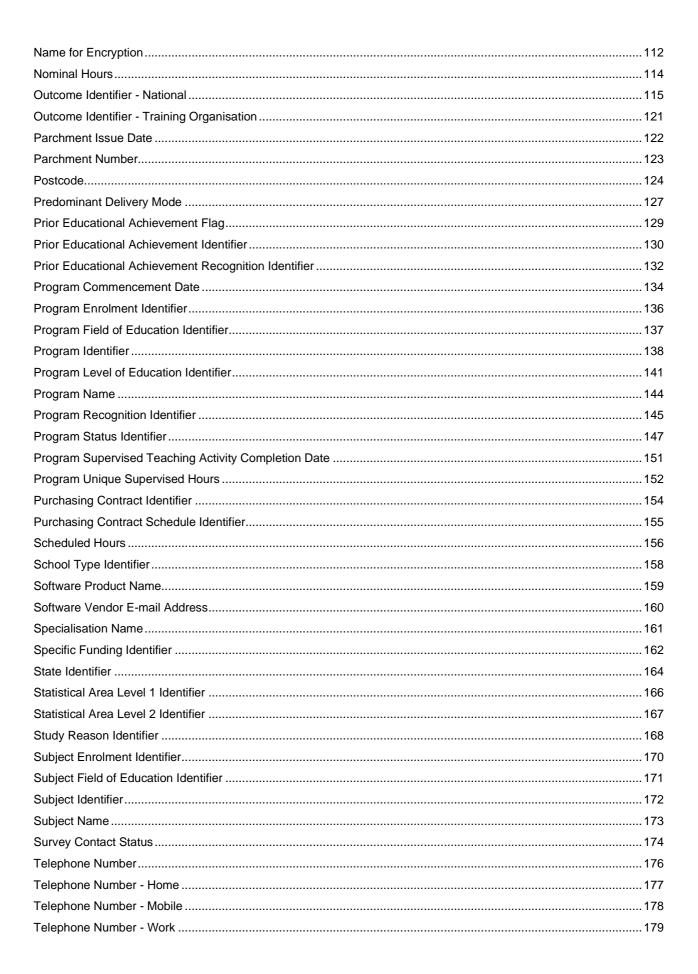
# TABLE OF CONTENTS

Revisions	4
About this document	11
Scope of the collection	11
Document audience	
How to use this document	
Department services	
AVETMISS	
Classification tables	
Privacy	
Changes to the collection	14
Data submission	15
Submission process and frequency	
Submitting your data	15
Submission structure	16
Introduction	
File format	
Field formats	
File record requirements	16
File structures overview	
NAT00010 - Training Organisation file	
NAT00020 - Training Organisation Delivery Location file	
NAT00030 - Program file	
NAT00060 - Subject file	
NAT00080 - Client file	
NAT00085 – Client Contact Details file	
NAT00090 – Client Disability file	
NAT00100 – Client Prior Educational Achievement file	
NAT00120 – Training Activity file	
NAT00130 - Program Completed file	
Data element definitions	
Activity End Date	
Activity Start Date	
Address Building/Property Name	41
Address First Line	
Address Flat/Unit Details	
Address - Suburb, Locality or Town	
Address Postal Delivery Box	
Address Second Line	

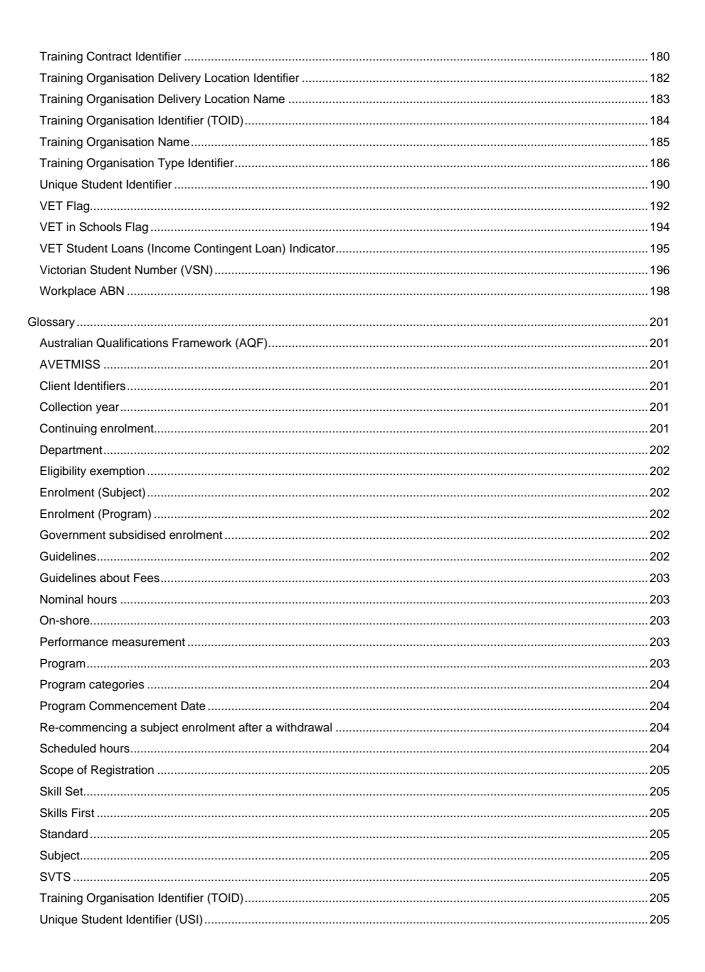


Address Street Name	
Address Street Number	
ANZSCO Identifier	54
Associated Program Identifier	
At School Flag	57
Client Family Name	
Client Fees - Other	59
Client Given Name	61
Client Identifier	
Client Identifier - Apprenticeships	64
Client Industry of Employment	
Client Occupation Identifier	
Client Title	70
Client Tuition Fee	71
Commencing Program Cohort Identifier	73
Commencing Program Identifier	75
Commenced While At School Flag	77
Contact Name	
Country Identifier	
Date of Birth	81
Date Program Completed	
Delivery Mode Identifier	
Delivery Provider ABN	
Disability Flag	
Disability Type Identifier	
Eligibility Exemption Indicator	
E-mail Address	
E-mail Address (Alternative)	
Enrolment Date	
Facsimile Number	
Fee Exemption/Concession Type Identifier	
Funding Eligibility Key	
Funding Source Identifier - National	
Funding Source Identifier - State Training Authority	
Gender	
Highest School Level Completed Identifier	
Hours Attended	
Indigenous Status Identifier	
Industry Code (ANZSIC)	
Issued Flag	
Labour Force Status Identifier	
Language Identifier	













Usual residence	
Valid final outcome	
Victorian Student Number (VSN)	
Withdrawn /discontinued enrolments	
Appendix 1: Standard enrolment questions	
Introduction	
Name	
Date of birth	
Gender	
Contact details	210
Usual residence	210
Postal address	
Language and cultural diversity	211
Disability	211
Schooling	
Previous qualification achieved	
Employment	
Study reason	
Victorian Student Number	
Unique Student Identifier	
Commencing program cohort identifier	
Student enrolment privacy notice	
Victorian Government VET Student Enrolment Privacy Notice	
Appendix 2: Websites and publications	
Appendix 3: Summary of Changes	
Appendix 4: Specific reporting requirements	



# About this document

# Scope of the collection

The Victorian VET Student Statistical Collection captures information about training activity in Victoria. This includes, but is not limited to, information on registered training organisations (RTOs), training activity, students' demographic, and prior education details as well as enrolment and qualification completion details associated with Vocational Education and Training (VET) delivery for domestic and international students, both in Victoria and offshore.

Data is collected from all VET providers that operate in Victoria, are in receipt of State or Commonwealth Government funding, and are recognised by the Victorian Registration and Qualifications Authority (VRQA), the Australian Skills Quality Authority (ASQA), and/or the Adult, Community and Further Education (ACFE) Board Victoria.

These include:

- TAFE institutes
- Universities
- Learn Local Organisations (formerly Adult Community Education (ACE) providers); and
- Private RTOs.

It is a contractual requirement that RTOs with a Victorian VET Funding Contract must report total VET activity (including fee for service data) to the Department of Jobs, Skills, Industry and Region (the Department) via the Skills Victoria Training System (SVTS) in the month following the training activity occurring.

While nationally recognised training activity is required to be reported by RTOs, there is no requirement for RTOs to submit non-VET (hobby and recreational) activity. If RTOs do report non-VET activity, care must be taken to ensure that both the program and corresponding subject are flagged as *non-VET* in the appropriate files.

RTOs who are **also** delivering outside of Victoria must report interstate enrolments in accordance with the directions of the State Training Authority of the state the training is taking place, or directly to the National Centre for Vocational Education Research (NCVER).

Victorian VET activity data collected via SVTS is submitted to NCVER on RTOs behalf, so there is no need to submit the same data to NCVER.

To maintain and protect the privacy of both RTOs and students, only the minimum data required for Department business purposes and the national Australian Vocational Education and Training Management Information Statistical Standard (AVETMISS) provider collection is collected.

The AVETMISS and associated collection protocols ensure comparability over time and across geographical boundaries. The definitions, business rules and other terms set out in these Guidelines are based on the definitions in Release 8.0 of the <u>AVETMISS VET Provider Collection Specifications</u> published by the National Centre for Vocational Education Research (NCVER).

Where differences exist between the Victorian Guidelines and AVETMISS, the Department will recode submitted data to comply with the national AVETMISS standard before submitting to NCVER.

# Document audience

## Providers

All Victorian VET providers required to submit data through SVTS will need to be familiar with this document to understand the nature, scope, and requirements of the statistical collection.

## Software developers and data analysts

Software developers, as well as systems personnel and data analysts in larger organisations, will need the technical detail contained in this document. These include the file specifications, business rules and data elements.







# How to use this document

There are six critical parts to this document:

## 1. Data submission - how and when to submit your data

The <u>Data submission section</u> contains information regarding the Department website used to upload data and the collection submission dates.

#### 2. Submission structure

The Submission structure section contains information about the files and field formats required by the collection.

Go to the Submission structure section for more information.

#### 3. File structures overview

File structure overview provides an overview of the ten NAT files and each data element collected/reported in the respective NAT files.

#### 4. Data elements

An alphabetical listing of data elements appears in the Contents section at the beginning of this document. The list is linked and will take you to specific information about each data element including:

- the definition and purpose of the element,
- the files in which it appears,
- any recent changes to the element; and
- the format of the element and which values you can use.

#### 5. Glossary

A <u>Glossary</u> of standard terms can be found at the end of the document. The glossary contains extended definitions (more detailed information) of the business rules surrounding data elements.

## 6. Appendixes

#### Standard enrolment form questions

Wording for inclusion in your student enrolment privacy notice is provided in Appendix 1, which also provides a set of Standard enrolment form questions designed to ensure that the information obtained through the statistical collection is consistent across the whole VET sector.

For more information, go to the Privacy information section and Appendix 1: Standard enrolment questions.

#### Websites and publications

A list of websites and publications for more details on organisations referred to with the document.

## Summary of changes

A Summary of Changes is published separately from this document and is available on the Department's website.

## Specific reporting requirements

List of specific items and their reporting requirements.



# **Department services**

The Department supports VET providers by:

- offering technical and electronic resources
- improving systems and practices
- · working with other jurisdictions to improve the statistical collection; and
- a Validation Supplement to these guidelines, which describes validations applied to data submitted and their impact on the Department's acceptance and use of the data, and a Funding Source Identifier - STA Supplement outlining all state specific funding codes, are available on the Department's website.

# **AVETMISS**

The Victorian statistical collection forms part of a national VET statistical collection often referred to as the AVETMISS (Australian Vocational Education and Training Management Information Statistical Standard) VET Provider Collection.

These guidelines are based on AVETMISS Release 8.0 (the Standard), which provides the framework for the collection and the definitions of individual data elements. The Standard was developed to provide data definitions for information related to students, training programs and VET providers.

By using a common language and providing required data, VET providers contribute to the effective planning, efficient output, and promotion of VET at the local, state and national levels.

# **Classification tables**

The codes and classifications used in the guidelines are taken from existing national classifications to allow information to be used and reported consistently across a variety of statistical collections.

The major source of national classifications is the Australian Bureau of Statistics (ABS). However, the specific classification tables listed below can be downloaded from the NCVER web site.

ANZSCO Identifier (Occupation)

ANZSIC Identifier (Industry)

<u>Country</u>

Language Identifier

Subject Field of Education

Program Field of Education Identifier

For more information about the reference tables related to these guidelines, go to NCVER website.

All accredited programs and National Training Package qualifications are coded, classified, and recorded on the National Register on Vocational Education and Training (TGA) located at <u>training.gov.au</u>.





# Privacy

Any personal information collected by the Department for VET purposes is protected in accordance with the *Privacy and Data Protection Act 2014 (Vic)* and the *Health Records Act 2001 (Vic)*. For more information about the *Privacy and Data Protection Act 2014 (Vic)* and about the Information Privacy Principles, please go to Office of the Victorian Information Commissioner website.

Use of student details, including student contact details, is consistent with the <u>Student Enrolment Privacy Notice</u>. This is a standard privacy notice provided for inclusion in all enrolment forms, which advises students as to how their data may be supplied to and used by the Department.

You will need to update this notice with your organisation's contact details. You will also need to add to this notice to cover the use your organisation, NCVER, and any other Commonwealth agencies (i.e., VET Student Loans Scheme) makes of the details that students provide.

RTOs that have a VET Funding Contract with the Department to deliver government subsided training are specifically required to advise their students that they may be contacted to request their participation in the national NCVER Student Outcomes Survey and/or Department endorsed research projects and/or Departmental training provider audits or reviews.

The student should sign the privacy notice and enrolment form to confirm that the details they are providing are accurate and that they understand the privacy notice. Where the training provider has an electronic enrolment system, a checkbox or similar electronic confirmation should be used to obtain confirmation of the accuracy of the student data and the student's acceptance of the privacy notice.

RTOs must retain evidence that the student is aware of the purposes for which information may be used. This can be achieved by retaining evidence that the student has acknowledged a **Privacy Notice and Student Declaration** as part of their enrolment process.

For information about national privacy protections, refer to Office of the Australian Information Commissioner website.

# Changes to the collection

The Summary of Changes to Victorian VET Student Statistical Collection Guidelines document is a separate document published on SVTS each time changes are being implemented and may be outside the annual publication cycle of the guidelines.



# Data submission

# Submission process and frequency

The submission process involves a web browser-based upload of ten NAT files to SVTS via the Department website link listed below.

The ten files are specified in the File structures section.

All providers who receive government funding for training delivery are required to submit Total VET Activity data every month in line with these guidelines.

Reporting is to be consistent with VET Funding Contracts and contracts for services between the VET provider and the Department. These requirements are reflected by the business rules specified in these guidelines.

Each monthly submission *must* include full details for all reportable training activity already delivered within the collection year. This includes delivery already commenced/underway and/or completed in the current collection year. The Program (Qualification) Completions file may include enrolments completed in previous years that have not been previously reported. Providers may also submit details of future activity that is planned for commencement within the current collection year if this activity is reported with a subject *Outcome Identifier - National* code of '85 - activity not yet started', this type of activity should NOT have a *Date Program Completed* value against the Program Enrolment.

Providers are advised that the deadline for final, accurate submission of all contracted 2024 training activity data is **5:00pm** (AEST) on 15 January 2025.

The frequency of reporting to the National VET Provider Collection **is quarterly submissions**. It is expected that data is accurate for each submission.

Quarterly submission period	Final date for submission to DET
January – March	31 March 2025
January – June	30 June 2025
January - September	30 September 2025
January - December (final submission for collection year)	5:00pm (AEST) 15 January 2026

# Submitting your data

For more information about submitting data, go to DJSIR website.

To submit data, go to: SVTS on the DJSIR website.





# Submission structure

# Introduction

This section provides information for software developers. Developers' note: Please ensure your software conforms to the following file structure business rule requirements. For more information go to the <u>File structures section</u>

# File format

For each of the ten files listed, create one fixed ASCII text 'flat' file of information.

Files are to be named NATXXXXX.txt as documented in these guidelines, where XXXXX indicates the number of the relevant NAT file.

# Field formats

The following table describes the standard field formats.

Field type	Format requirement
Alphanumeric fields	All alphanumeric fields must be left justified, and space filled. All letters must be capitalised. Alphanumeric fields are field type A.
Numeric fields	All numeric fields must be right justified and zero filled. Numeric fields are field type N.
Date fields	All date fields must be in the format DDMMYYYY, where each sub-field is right justified and zero filled. Date fields are field type D.
Year fields	All year fields must be in the format YYYY.

# File record requirements

The following table lists each file and describes the record requirements.

File name	File name	Record requirement
Training Organisation	NAT00010.txt	One record.
Training Organisation Delivery Location	NAT00020.txt	One record for each location where the training organisation conducts a training activity.
Program	NAT00030.txt	One record for each program that the training organisation has conducted in the submission year.
<u>Subject</u>	NAT00060.txt	One record for each subject that the training organisation has conducted in the submission year.
<u>Client</u>	NAT00080.txt	One record for each student enrolled by the training organisation in the submission year.
Client Contact Details	NAT00085.txt	One record for each student who appears in the Client file (NAT00080).
<u>Client Disability</u>	NAT00090.txt	One record for each disability declared by a student enrolled by the training organisation.





File name	File name	Record requirement
Client Prior Educational Achievement	NAT00100.txt	One record for each prior educational achievement declared by a student enrolled by the training organisation.
Training Activity	NAT00120.txt	One record for each separate subject or unit of competency enrolment by a student.
Program Completed	NAT00130.txt	One record for each entitlement to a program (qualification) or skill set by a student enrolled by the training organisation.



# File structures overview

# NAT00010 Training Organisation File

Training Organisation IdentifierTraining Organisation NameTraining Organisation Type IdentifierAddress First LineAddress Second LineAddress Second LineAddress Second LineAddress Suburb, Locality or TownPostcodeState IdentifierContact NameTelephone NumberFacsimile NumberE-mail AddressSoftware Product NameSoftware Vendor E-mail Address

# NAT00020 Training Organisation Delivery Location

Training Organisation Identifier

Training Organisation Delivery Location Identifier

Training Organisation Delivery Location Name

Postcode

State Identifier

Address - Suburb, Locality or Town

Country Identifier

Address Building/Property Name

Address Flat/Unit Details

Address Street Number

Address Street Name

# NAT00030 Program File

Program Identifier Program Name Nominal Hours Program Recognition Identifier Program Level of Education Identifier Program Field of Education Identifier ANZSCO (Occupation Type) Identifier VET Flag

# NAT00060 Subject File

Subject Identifier Subject Name Subject Field of Education Identifier VET Flag Nominal Hours

# NAT00080 Client File

**Client Identifier** Name for Encryption Highest School Level Completed Identifier Gender Date of Birth Postcode Indigenous Status Identifier Language Identifier Labour Force Status Identifier **Country Identifier Disability Flag** Prior Educational Achievement Flag At School Flag Address - Suburb, Locality or Town Unique Student Identifier State Identifier Address Building/Property Name Address Flat/Unit Details Address Street Number Address Street Name Survey Contact Status Statistical Area Level 1 Identifier Statistical Area Level 2 Identifier Victorian Student Number (VSN) **Client Industry of Employment Client Occupation Identifier** 

Victorian state specific data elements



# NAT00085 Client Contact Details File

**Client Identifier Client Title Client Given Name Client Family Name** Address Building/Property Name Address Flat/Unit Details Address Street Number Address Street Name Address Postal Delivery Box Address - Suburb, Locality or Town Postcode State Identifier **Telephone Number - Home** 

**Telephone Number - Work Telephone Number - Mobile** E-mail Address E-mail Address (Alternative)

## NAT00090 Client Disability File

**Client Identifier** 

**Disability Type Identifier** 

#### **NAT00100 Client Prior Educational** Achievement

**Client Identifier** 

Prior Educational Achievement Identifier

Prior Educational Achievement Recognition Identifier

#### NAT00130 Program Completed File

**Training Organisation Identifier Program Identifier Client Identifier** Date Program Completed **Issued Flag** Parchment Issue Date Parchment Number Program Commencement Date Program Supervised Teaching Activity Completion Date **Program Unique Supervised Hours Program Status Identifier Program Enrolment Identifier** 

Commencing Program Cohort Identifier

Commenced While at School Flag

**Specialisation Name** 

# NAT00120 Training Activity File

Training Organisation Identifier Training Organisation Delivery Location Identifier **Client Identifier** Subject Identifier **Program Identifier** Activity Start Date Activity End Date **Delivery Mode Identifier Outcome Identifier - National** Funding Source Identifier - National **Commencing Program Identifier** Training Contract Identifier **Client Identifier - Apprenticeships** Study Reason Identifier VET in Schools Flag Specific Funding (Specific Program) Identifier School Type Identifier Outcome Identifier - Training Organisation Funding Source Identifier - STA **Client Tuition Fee** Fee Exemption/Concession Type Identifier **Purchasing Contract Identifier** Purchasing Contract Schedule Identifier Hours Attended Associated Program Identifier **Scheduled Hours** Predominant Delivery Mode Program Commencement Date Eligibility Exemption Indicator VET Student Loans (Income Contingent Loan) Indicator Industry Code (ANZSIC) Enrolment Date Subject Enrolment Identifier **Client Fees - Other Delivery Provider ABN** Funding Eligibility Key Program Enrolment Identifier Workplace ABN



# NAT00010 - Training Organisation file

## File name

NAT00010.txt

# Purpose

The Training Organisation (NAT00010) file provides details of the organisation responsible for administering the information contained in the collection files.

## Description

This file contains a single record for information about the training organisation that is providing the data.

# **Business rules**

#### File relationships:

The same Training Organisation Identifier (TOID) reported in this file must appear in the:

- Training Organisation Delivery Location (NAT00020) file; and the
- Program Completed (Qualification Completed) (NAT00130) file.

General:

This file must contain only one record.

## Specific:

**TOID:** The TOID must be prefixed with the relevant number of leading zeroes.

Postcode: This must be a valid postcode and must not include the values OSPC or @@@@.

State Identifier: This must not be 99 - other (overseas but not an Australian territory or dependency).

Address: The training organisation must not have an overseas address.

E-mail Address and Telephone Number (RTO): The e-mail address and telephone number provided should be either:

- the most appropriate to respond to queries about your data submission (preferred); or
- the official e-mail address of the training provider.

The *E-mail Address* and *Telephone Number* fields should be kept up to date so that every submission provides the most current contact details.

Fields that may be blank: (subject to any business rules under each individual data element)

- Address Second Line
- Facsimile Number
- Software Product Name



# NAT00010 - Training Organisation file (continued)

Name	Position	Size	Туре
Training Organisation Identifier	1	10	A
Training Organisation Name	11	100	A
Training Organisation Type Identifier	111	2	Ν
Address First Line	113	50	A
Address Second Line	163	50	A
Address - Suburb, Locality or Town	213	50	A
Postcode	263	4	A
State Identifier	267	2	Ν
Contact Name	269	60	A
Telephone Number	329	20	A
Facsimile Number	349	20	A
E-mail Address	369	80	A
Software Product Name	449	20	A
Software Vendor E-mail Address	469	80	A
Carriage Return/Line Feed (ASCII 13/10)	549	2	
Total record length excluding carriage return		548	





# NAT00020 - Training Organisation Delivery Location file

## File name

NAT00020.txt

# Purpose

The Training Organisation Delivery Location (NAT00020) file provides information about the geographic location of training activity undertaken by students during the collection period.

## Description

This file contains a record for each delivery location used by a training organisation during the collection period.

## **Business rules**

#### File relationships:

This file must contain one record for each unique *Training Organisation Delivery Location Identifier* reported in the Training Activity (NAT00120) file.

#### Specific:

*Address:* This must be the physical delivery location associated with enrolment activity at a training organisation during the collection period.

**Training Organisation Delivery Location Identifier:** This must refer to the same training delivery physical location in every collection year. New locations must be reported with a new *Training Organisation Delivery Location Identifier*.

Records should not be created for locations in the same immediate vicinity such as classrooms or buildings that share the same address and each *Training Organisation Delivery Location Identifier* must have a unique address.

**Postcode:** The Postcode should represent the physical location at which training is delivered. This must not be related to a post office box address.

Where delivery does not occur at a physical location (such as online or by distance education), the postcode of where the training is being coordinated must be used.

If delivery occurs at an overseas location, the code OSPC must be used in place of a postcode.

Country Identifier: @@@@ is not a valid value in for this identifier in the NAT00020 file.

Fields that may be blank: (subject to any business rules under each individual data element)

- Address Building/Property Name
- Address Flat/Unit Details





# NAT00020 - Training Organisation Delivery Location file (continued)

Name	Position	Size	Туре
Training Organisation Identifier	1	10	A
Training Organisation Delivery Location Identifier	11	10	A
Training Organisation Delivery Location Name	21	100	A
Postcode	121	4	A
State Identifier	125	2	Ν
Address - Suburb, Locality or Town	127	50	A
Country Identifier	177	4	A
Address Building/Property Name	181	50	A
Address Flat/Unit Details	231	30	A
Address Street Number	261	15	A
Address Street Name	276	70	A
Carriage Return/Line Feed (ASCII 13/10)	346	2	
Total record length excluding carriage return		345	





# NAT00030 - Program file

## File name

NAT00030.txt

# Purpose

The Program (NAT00030) file provides information about Programs that are undertaken and/or completed by students during the collection period.

# Description

A Program relates to structured study and/or skills acquisition including, where appropriate, practical experience.

## **Business rules**

#### File relationships:

Each program record listed in this file must appear in either the:

- Training Activity (NAT00120) file; or
- Program Completed (NAT00130) file.

#### General:

Where the Program is nationally recognised the national code and name must be used.

The file must contain one record per unique Program Identifier.

#### Specific:

**Program Identifier:** If this is a nationally accredited code, the code and name must match that on <u>TGA</u>. If this is locally assigned, the code assigned must not match a nationally recognised *Program Identifier* code.

*Program Recognition Identifier:* If this is a nationally accredited Program, the code and name must match that on <u>TGA</u>. A Skill Set is distinguished from a Program using identifiers:

- '13 Nationally recognised skill set, specified in a national training package'; or
- '16 Locally recognised skill set'.

No field in this file can be blank unless the file is empty because no Program delivery is occurring (as per pre-accredited training).

Name	Position	Size	Туре
Program Identifier	1	10	A
Program Name	11	100	A
Nominal Hours	111	4	Ν
Program Recognition Identifier	115	2	N
Program Level of Education Identifier	117	3	Ν
Program Field of Education Identifier	120	4	N
ANZSCO (Occupation Type) Identifier	124	6	A
VET Flag	130	1	A
Carriage Return/Line Feed (ASCII 13/10)	131	2	
Total record length excluding carriage return		130	





# NAT00060 - Subject file

# File name

NAT00060.txt

# Purpose

The Subject (NAT00060) file provides information about Subjects that are undertaken during the collection period.

# Description

This file contains a record for each Subject associated with activity at a training organisation during the collection period.

# **Business rules**

#### File relationships:

This file must contain one record for each unique Subject Identifier recorded in the Training Activity (NAT00120) file.

## Specific:

Subject Identifier: If this is a nationally accredited code, the code and name must match that on TGA.

Nominal Hours: For locally developed subjects these must not be 0000 and must be less than 3000.

No field in this file can be blank.

Name	Position	Size	Туре
Subject Identifier	1	12	A
Subject Name	13	100	A
Subject Field of Education Identifier	113	6	A
VET Flag	119	1	A
Nominal Hours	120	4	Ν
Carriage Return/Line Feed (ASCII 13/10)	124	2	
Total record length excluding carriage return		123	



# NAT00080 - Client file

## File name

NAT00080.txt

# Purpose

The Client (NAT00080) file provides information about students who undertake and/or complete training activity during the collection period.

## Description

This file contains a record for each student who has participated in VET activity (has a record on the NAT00120 file), or who is reported as 'completing' (has a record on the NAT00130 file) at the training organisation within the collection period.

## **Business rules**

#### File relationships:

An associated Client Identifier record must exist in the:

- Client Contact Details (NAT00085) file,
- Training Activity (NAT00120) file, and/or
- Program Completed (NAT00130) file.

#### General:

The Client Identifier must be unique to the student and there must be only one record per student.

Some student information will change over time, for example, employment category. The training organisation should update the student's information each time they create or modify activity records.

To protect student privacy, student usual address information is geo-coded to aggregated statistical areas and the fields Address Building/Property Name, Address Flat/Unit Details, Address Street Number and Address Street Name are deleted before state and territory training organisations submit the data to the National VET Provider Collection.

#### Specific:

Client Identifier: this must remain the same for a student in each collection year for every enrolment undertaken.

Address (All address fields): The provided address must be the student's usual residential street address (see <u>glossary</u> <u>definition</u>). This is distinguishable from their current residential address (which includes a temporary address a student relocates to for training, work, or other purposes). This means that the international address must be used for both international onshore and offshore students.

The address must be a physical address (street number and name) and not a post office box.

Fields that may be blank: (subject to any business rules under each individual data element)

- Address Suburb, Locality or Town
- Unique Student Identifier
- Address Building/Property Name
- Address Flat/Unit Details
- Address Street Number
- Address Street Name
- Survey Contact Status (subject to business rules)
- Victorian Student Number (VSN)
- Client Industry of Employment
- Client Occupation Identifier

Page | 26

# NAT00080 - Client file (continued)

Name	Position	Size	Туре
Client Identifier	1	10	A
Name for Encryption	11	60	А
Highest School Level Completed Identifier	71	2	А
Gender	73	1	А
Date of Birth	74	8	D
Postcode	82	4	А
Indigenous Status Identifier	86	1	А
Language Identifier	87	4	А
Labour Force Status Identifier	91	2	А
Country Identifier	93	4	А
Disability Flag	97	1	А
Prior Educational Achievement Flag	98	1	А
At School Flag	99	1	А
Address - Suburb, Locality or Town	100	50	А
Unique Student Identifier	150	10	А
State Identifier	160	2	А
Address Building/Property Name	162	50	А
Address Flat/Unit Details	212	30	А
Address Street Number	242	15	А
Address Street Name	257	70	А
Survey Contact Status	327	1	А
Statistical Area Level 1 Identifier	328	11	А
Statistical Area Level 2 Identifier	339	9	А
Victorian Student Number (VSN)	348	9	Ν
Client Industry of Employment	357	1	A
Client Occupation Identifier	358	1	Ν
Carriage Return/Line Feed (ASCII 13/10)	359	2	
Total record length excluding carriage return		358	



# NAT00085 - Client Contact Details file

## File name

NAT00085.txt

# Purpose

The Client Contact Details (NAT00085) file provides the student's mailing address details. Use of all student details, including student contact details, is consistent with the <u>Student Enrolment Privacy Notice</u>.

# Description

This file contains a record for each student who has participated in training, or who has been recorded in the Program Completed (NAT00130) file in the collection year.

## **Business rules**

## File relationships:

Students included in this file must have associated records in the:

- Client (NAT00080) file and at least one record in either
- Training Activity (NAT00120) or Program Completed (NAT00130) files.

On-shore international students should use the 'usual postal address details' on the Client Contact Details (NAT00085) file and have 'OSPC – Overseas address location' reported as the postcode on the Client (NAT00080) file.

#### General:

This file must contain records for all students who have completed training and/or participated in training in the collection period.

Fields that may be blank: (subject to any business rules under each individual data element)

- Client Title
- Address Building/Property Name
- Address Flat/Unit Details
- Telephone Number Home
- Telephone Number Work
- Telephone Number Mobile
- E-mail Address
- E-mail Address [alternative]

Note: If the Postcode has a value of @@@@, or OSPC then the following fields may also be blank:

- Address Street Number; and/or
- Address Street Name and Address Suburb, Locality or Town



# NAT00085 - Client Contact Details file (continued)

Name	Position	Size	Туре
Client Identifier	1	10	A
<u>Client Title</u>	11	4	A
Client Given Name	15	40	A
Client Family Name	55	40	А
Address Building/Property Name	95	50	А
Address Flat/Unit Details	145	30	А
Address Street Number	175	15	А
Address Street Name	190	70	А
Address Postal Delivery Box	260	22	А
Address – Suburb, Locality or Town	282	50	А
Postcode	332	4	A
State Identifier	336	2	А
<u>Telephone Number – Home</u>	338	20	А
Telephone Number – Work	358	20	А
Telephone Number – Mobile	378	20	А
E-mail Address	398	80	А
E-mail Address (Alternative)	478	80	А
Carriage Return/Line Feed (ASCII 13/10)	558	2	
Total record length excluding carriage return		557	



# NAT00090 - Client Disability file

## File name

NAT00090.txt

# Purpose

The Client Disability (NAT00090) file provides information about the participation of students who declare a disability, impairment or long-term condition.

## Description

This file contains a record for each disability, impairment, or long-term condition associated with a student. A student may have more than one type of disability, impairment, or long-term condition.

## **Business rules**

#### File relationships:

*Client Identifiers* included in this file must exist in the Client (NAT00080) file and the *Disability Flag* for these students must be Y.

If the Disability Flag field displays N or @ in the Client (NAT00080) file, there must be no records for that student in this file.

If a student indicates that they have a disability, impairment, or long-term condition but fails to identify the disability type:

- the Disability Flag in the Client (NAT00080) file must be Y, and
- the associated Client Disability (NAT00090) file record must contain the Disability Type Identifier 99 UNSPECIFIED.

#### General:

Disability details are normally collected from the student at the time of enrolling with a training organisation.

In cases where a student has more than one disability type, the Client Identifier will occur in more than one record.

**Note:** If a student has specified multiple disability types within the range 11-18 then the following *Disability Type Identifier* values must not be used:

- 19 Other, or
- 99 Not specified.

Each Client Identifier/Disability Type Identifier combination must be unique.

No fields in this file can be blank.

Name	Position	Size	Туре
Client Identifier	1	10	А
Disability Type Identifier	11	2	Ν
Carriage Return/Line Feed (ASCII 13/10)	13	2	
Total record length excluding carriage return		12	





# NAT00100 - Client Prior Educational Achievement file

#### File name

NAT000100.txt

# Purpose

The Client Prior Education Achievement (NAT00100) file provides information about student pathways between VET and other educational sectors.

## Description

This file contains a record for each type of prior educational achievement associated with a student. A student may have more than one type of prior educational achievement.

#### **Business rules**

#### File relationships:

*Client Identifiers* included in this file must exist in the Client (NAT00080) file and the *Prior Educational Achievement Flag* for these students must be Y.

If the *Prior Educational Achievement Flag* field displays  $\mathbb{N}$  in the Client (NAT00080) file, there must be no records for that student in this file.

If a student indicates that they have a prior educational achievement but fails to identify the educational achievement type:

- the Prior Educational Achievement Flag in the Client (NAT00080) file must be Y; and
- the associated Prior Educational Achievement (NAT00100) file record must contain the *Prior Educational* Achievement Identifier 990 MISCELLANEOUS EDUCATION.

#### General:

Prior educational achievement details are normally collected from the student at enrolment.

This file records the different types of student prior educational achievement. Where a student has more than one prior educational achievement type, the *Client Identifier* will occur in more than one record.

Each Client Identifier/Prior Educational Achievement Identifier combination must be unique.

If a student indicates that they have a prior educational achievement, the *Prior Educational Achievement Recognition Identifier* must have one of the following values:

- A Australian
- E AUSTRALIAN EQUIVALENT
- I INTERNATIONAL

No fields in this file can be blank.

Name	Position	Size	Туре
Client Identifier	1	10	А
Prior Educational Achievement Identifier	11	3	Ν
Prior Educational Achievement Recognition Identifier	14	1	A
Carriage Return/Line Feed (ASCII 13/10)	15	2	
Total record length excluding carriage return		14	



# NAT00120 – Training Activity file

#### File name

NAT00120.txt

# Purpose

The Training Activity (NAT00120) file provides information about training activity undertaken by students during the collection period. This information is used to measure activity and output for the VET sector and will appear on a client's *Unique Student Identifier* transcript, where applicable.

# Description

This file contains a record for each Subject enrolment a student is active in during the collection period.

## **Business rules**

#### File relationships:

For each unique *Training Organisation Delivery Location Identifier* reported in this file, there must be a corresponding record in the Training Organisation Delivery Location (NAT00020) file.

For each unique *Program Identifier* reported in this file, there must be a corresponding record in the Program (NAT00030) file.

For each unique Subject Identifier in this file, there must be a corresponding record in the Subject (NAT00060) file.

For each unique *Client Identifier* in this file, there must be corresponding records in both the Client (NAT00080) file and the Client Contact Details (NAT00085) file. A VET Program Enrolment for a *Client Identifier, Program Identifier* and *Program Commencement Date* combination with a *Program Level of Education Identifier* other than 912 or 999, on the Training Activity (NAT00120) file, must also exist on the Program Completions (NAT00130) file.

#### General:

A single entry in the Training Activity (NAT00120) file should reflect a single Subject Enrolment.

This Subject Enrolment must be included in all statistical submissions between the Activity Start Date and the final submission for the end of the collection year relevant to the Activity End Date.

#### Correcting incorrectly reported details

Where a Subject Enrolment has been incorrectly reported to SVTS, the training provider must correct the details in the next possible submission and by no later than by the end of the following month or the final submission for the collection year (whichever is earlier).

All Subject Enrolments and all associated details must be correct by the final submission for each collection year.

#### **Duplicate records:**

There should be no duplicate Subject Enrolments in the Training Activity (NAT00120) file. Duplicate Subject Enrolments are defined as records with identical values for the *Client Identifier, Program Identifier, Subject Identifier* and the same or overlapping *Activity Start Date* and/or *Activity End Date*.



# NAT00120 - Training Activity file (continued)

# **Business rules (cont.)**

#### Specific:

**Outcome Identifier – National:** Where the Activity End Date of Subject Enrolment is in the future, the enrolment must be reported with an Outcome Identifier – National value of 70 – CONTINUING ENROLMENT if training is being delivered or with code 50 – RPL ASSESSMENT STARTED AND RESULTS NOT YET AVAILABLE, if the activity relates to RPL assessment.

**Scheduled Hours:** The full Scheduled Hours for a Subject Enrolment must be reported every time the Subject Enrolment is included in a submission. This requirement applies to all reporting, including for Subjects that run across more than one collection year.

*Hours Attended:* This is mandatory where a student withdraws from a Subject Enrolment after participating in that unit of competency or subject, when reporting a superseded subject with an *Outcome Identifier – National* value of 61, or *Outcome Identifier – National* value of 82 when reporting LNSUPPORT.

The value will be zero if student was enrolled in error or has withdrawn/discontinued with no attendance.

Will be blank for all enrolments where the student has not withdrawn/discontinued.

If a non-integer value is submitted for *Hours Attended*, SVTS will use only the integer value. For example, if 14.2 is submitted, SVTS will use 14. If 14.9 is submitted, SVTS will use 14.

**Specific Funding Identifier:** This field must only be used when *Funding Source Identifier – National* is '13 - COMMONWEALTH SPECIFIC PURPOSE PROGRAMS'.

Program Identifier: The Program Identifier may be blank if the Subject Enrolment is a subject - only enrolment.

If the Program Identifier is blank, the Client Identifier – Apprenticeships and Training Contract Identifier must be blank.

If the Program Identifier is blank, the Commencing Program Identifier must be 8 - UNIT OF COMPETENCY OR SUBJECT ENROLMENT ONLY.

Note: A relevant *Program Identifier* may be provided for a subject only enrolment, as long as the *Commencing Program Identifier* is 8.

Fields that may be blank: (subject to any business rules under each individual data element)

- Outcome Identifier Training Organisation
- Program Identifier
- Specific Funding Identifier
- Client Identifier Apprenticeships
- Training Contract Identifier
- Purchasing Contract Identifier
- Funding Eligibility Key
- Purchasing Contract Schedule Identifier
- Industry code (ANZSIC)
- Hours Attended
- Workplace ABN



# NAT00120 - Training Activity file (continued)

Name	Position	Size	Туре
Training Organisation Identifier	1	10	A
Training Organisation Delivery Location Identifier	11	10	А
Client Identifier	21	10	А
Subject Identifier	31	12	А
Program Identifier	43	10	А
Activity Start Date	53	8	D
Activity End Date	61	8	D
Delivery Mode Identifier	69	3	А
Outcome Identifier – National	72	2	Ν
Funding Source Identifier – National	74	2	Ν
Commencing Program Identifier	76	1	Ν
Training Contract Identifier	77	10	А
Client Identifier - Apprenticeships	87	10	А
Study Reason Identifier	97	2	А
VET in Schools Flag	99	1	А
Specific Funding (Specific Program) Identifier	100	10	А
School Type Identifier	110	2	А
Outcome Identifier - Training Organisation	112	3	А
Funding Source Identifier - State Training Authority	115	3	А
Client Tuition Fee	118	5	Ν
Fee Exemption/Concession Type Identifier	123	2	А
Purchasing Contract Identifier	125	12	А
Purchasing Contract Schedule Identifier	137	3	А
Hours Attended	140	4	Ν
Associated Program Identifier	144	10	А
Scheduled Hours	154	4	Ν
Predominant Delivery Mode	158	1	А
Program Commencement Date	159	8	D
Eligibility Exemption Indicator	167	1	А
VET Student Loans (Income Contingent Loan) Indicator	168	1	А





Industry Code (ANZSIC)	169	2	Ν
Enrolment Date	171	8	D
Subject Enrolment Identifier	179	50	А
Client Fees - Other	229	5	Ν
Delivery Provider ABN	234	11	Ν
Funding Eligibility Key	245	10	А
Program Enrolment Identifier	255	50	А
Workplace ABN	305	11	Ν
Carriage Return/Line Feed (ASCII 13/10)	316	2	
Total record length excluding carriage return		315	



# NAT00130 - Program Completed file

## File name

NAT00130.txt

# Purpose

The Program Completed (NAT00130) file provides information about students completing the requirements of a recognised Qualifications, Program or Skill Set.

This information is used to measure successful outcomes from the VET sector and will appear on the client's *Unique Student Identifier* transcript, where applicable.

## Description

This file contains a record for each Program Enrolment on the Training Activity (NAT00120) file reported during a collection period.

# **Business rules**

#### File relationships:

- *Client Identifiers* included in this file must exist in the Client (NAT00080) file.
- Program Identifiers included in this file must exist in the Program (NAT00030) file.
- Training Organisation Identifiers included in this file must exist in the Training Organisation (NAT00010) file.

A record for each Program Enrolment (record on the NAT00120 with a *Program ID* listed) must be reported in the NAT00130 file as soon as training has commenced if the intent of that Program Enrolment is vocational.

This will be signalled by the *VET Flag* in the in the Program (NAT00030) file being coded N (No - The intention of the program of study is not vocational).

For Program Enrolments that have been completed in years prior to the collection period but where that program completion has not previously been reported, the associated record will no longer exist on the Training Activity (NAT00120) file. A Client record must still exist on the Client (NAT00080) file and Client Contact Details (NAT00085) file and the Program ID must exist on the Program (NAT00030) file. A collection year ends on the 31<sup>st</sup> of December of any given collection year. Completions with Date Program Completed after this date are deemed as belonging to a new collection year must be reported at the opening of the new collection year.

## Example:

When reporting the final submission for 2024 collection year and a final unit was completed on 5 January 2025, the student must be reported with an *Outcome Identifier – National* value of 70 CONTINUING ENROLMENT and reported with the final outcome in the 2025 collection year.

#### General:

There may be multiple *Client Identifier/Program Identifier* records on the Program Completed (NAT00130) file, but only unique records for the *Client Identifier/Program Identifier/Program Commencement Date* combination.

Where the student has completed the requirements of multiple Programs or Skill Sets and has been enrolled in all these (trained/assessed or was issued with a certificate), all these Program Enrolments are to be reported.

For Apprenticeship and Traineeship enrolments, the on-the-job component must be completed before the qualification can be reported. The student must be reported as completed on Epsilon before this completion can be reported on SVTS.

Completions reported in one collection year should not be re-reported in future collection years. A valid, up to date, Program Completed (NAT00130) file must be reported with every data submission to SVTS.

Senior Secondary Education (Year 11 or Year 12) and Junior Secondary Education (Year 10) are recognised as qualifications attained when delivered within the VET sector and can be recorded in the Program Completed (NAT00130) file.



## NAT00130 - Program Completed file (continued)

### **Business rules (cont.)**

#### Specific:

*Date Program Completed:* This must be left blank until the training activity is complete and then it must be populated with the date the training completed.

Only one record per combination of *Program Identifier, Client Identifier* and *Date Program Completed* can be reported in the Program Completed (NAT000130) file.

The reporting of a Program Completion must be based on entitlement to a qualification and not qualifications issued.

*Issued Flag:* The reported issuing of a qualification must relate to the reported *Program ID*. If the student is issued with a completion in a different Program, a new record must be created on the Program Completed (NAT00130) file for the new Program and the *Issued Flag* reported against that Program.

Fields that may be blank: (subject to any business rules under each individual data element)

- Date Program Completed
- Parchment Issue Date
- Program Supervised Teaching Activity Completion Date
- Program Unique Supervised Hours
- Parchment Number
- Program Enrolment Identifier
- Commencing Program Cohort Identifier
- Specialisation Name

### Data elements in the NAT00130

Name	Position	Size	Туре
Training Organisation Identifier	1	10	А
Program Identifier	11	10	А
Client Identifier	21	10	А
Date Program Completed	31	8	D
Issued Flag	39	1	А
Parchment Issue Date	40	8	D
Parchment Number	48	25	А
Program Commencement Date	73	8	D
Program Supervised Teaching Activity Completion Date	81	8	D
Program Unique Supervised Hours	89	5	Ν
Program Status Identifier	94	2	А
Program Enrolment Identifier	96	50	А
Commencing Program Cohort Identifier	146	6	А
Commenced While At School Flag	152	1	А
Specialisation Name	153	100	А
Carriage Return/Line Feed (ASCII 13/10)	253	2	
Total record length excluding carriage return		252	



# Data element definitions

### Activity End Date

### **Element description**

The date training activity and/or assessment ends for a Subject Enrolment.

### File

Training Activity (NAT00120)

### Purpose

This field provides information about patterns of activity and participation.

### **Business rules**

### General:

If the date is unknown, report the realistic expected end date.

Every Subject Enrolment must be included in all statistical submissions between the Activity Start Date and the final submission for the end of the collection year relevant to the Activity End Date.

### Specific:

The Activity End Date must:

- be on or after the Activity Start Date,
- not be more than five years after Activity Start Date; and
- not be before the start of the collection period.

The period of time between the Activity Start Date and this element must cover all training delivery and assessment activities.

Note: For Apprentices, this includes the time taken for employer confirmation.

If the Subject Enrolment is not completed, the Subject must have an Outcome Identifier - National value of:

- 70 CONTINUING ENROLMENT
- 50 RPL assessment started and results not yet available, if the activity relates to RPL or assessment
- 79 Waiting Employer signoff
- 85 Not yet started



## Activity End Date (continued)

This field must not be blank.

### **Field format**

Value	Description
Length	8
Туре	Date
Justification	None
Fill character	None

Value	Description
DDMMYYYY	A valid date.



### Activity Start Date

### **Element description**

The date on which training activity starts for the Subject Enrolment.

### File

Training Activity (NAT00120)

### Purpose

This field provides information about patterns of activity and participation.

### **Business rules**

#### General:

For Recognition of Prior Learning (RPL) activity (*Outcome Identifier - National* 50, 51 and 52), the *Activity Start Date* should reflect the date that the student first submitted their (RPL) evidence for assessment.

#### Specific:

The Activity Start Date must:

- be on or before the Activity End Date,
- not be after the end of the collection period,
- be on or after the Program Commencement Date, and
- not be more than five years prior to collection period.

The period between this element and the Activity End Date must cover all training delivery and assessment activities.

Activity Start Date for online training is the date of the actual start of training activity when materials are accessed not when the training materials are made available.

For training that is clustered delivery, the Activity Start Date is the first date activity started in those specific subjects.

When a client is issued with a credit transfer the *Activity Start Date* is the date when the credit transfer is administratively processed by the training organisation and joined to an underway Program Enrolment. This should not occur before the first supervised training or assessment has taken place (i.e., on or before the *Program Commencement Date*).

### This field must not be blank.

### **Field format**

Value	Description
Length	8
Туре	Date
Justification	None
Fill character	None

Value	Description
DDMMYYYY	A valid date.





## Address Building/Property Name

### **Element description**

Address Building/Property Name is the official place name or common usage name for an address site, including the name of a building, Aboriginal community, homestead, building complex, agricultural property, park, or unbounded address site.

### Files

Client (NAT00080)

Client Contact Details (NAT00085)

Training Organisation Delivery Location (NAT00020)

### Purpose

Address Building/Property Name is used along with other address details to collect physical address information.

### **Business rules**

#### Specific:

### Client (NAT00080) and Client Contact Details (NAT00085)

In the Client and Client Contact Details files, the *Address Building/Property Name* must represent the student's usual residential address. (See <u>glossary definition of usual residence</u>)

#### Training Organisation Delivery Location (NAT00020)

In the Training Organisation Delivery Location file, the *Address Building/Property Name* must represent the name of the physical building/property where the training is being delivered.

The Address Building/Property Name in the Training Organisation Delivery Location file will be used by the Department to assist in identifying physical locations of VET training delivery.

### For TAFEs and Dual Sectors only:

From the 1st of January 2025 it will be mandatory for TAFEs to use this data element to report the campus name against each *Training Organisation Delivery Location Identifier*. In some instances, this may be the same as the *Training Organisation Delivery Location Name*.

Where the Training Organisation Delivery Location Identifier represents:

- on campus delivery, report the campus name,
- off campus (third party or workplace based) delivery, report "Off Campus",
- external (online or correspondence) delivery, report the campus name where the training is being administered from.

Note: there may be a one-to-one relationship between the data in the *Training Organisation Delivery Location Identifier* and the *Address Building/Property Name* or many-to-one relationship where there are many *Training Organisation Delivery Location Identifiers* belonging to one campus name.

For TAFEs and Dual Sectors, this field must not be blank. For other providers this field may be blank subject to rules above.





### **Field format**

Value	Description
Length	50
Туре	Alphanumeric
Justification	Left
Fill character	Space

Value	Description
Text	For TAFEs, it is the campus name, for all other providers it is the name of building or property.



### Address First Line

### **Element description**

The first line of an address provides the street number and name (including floor and building name if relevant).

### File

Training Organisation (NAT00010)

### Purpose

To provide a means of physically locating training organisations.

### **Business rules**

### General:

This line must not contain the name of a town, suburb or postcode.

If this line contains insufficient space, use the Address Second Line field to continue the address details.

This field must not be blank.

### **Field format**

Value	Description
Length	50
Туре	Alphanumeric
Justification	Left
Fill character	Space

Value	Description
Text	Street number and name (and floor and building name if relevant) details.



### Address Flat/Unit Details

### **Element description**

Address Flat/Unit Details identifies an address within a building/sub-complex.

### Files

Client (NAT00080)

Client Contact Details (NAT00085)

Training Organisation Delivery Location (NAT00020)

### Purpose

Address Flat/Unit Details are used along with other address details to collect physical address information.

### **Business rules**

#### General:

The Address Flat/Unit Details field must be used when the Address Street Number and Address Street Name are not enough to describe the specific physical location of the student or training organisation. In these cases, the details of the building unit must be provided.

Examples:

- Apartment 17
- Unit 17
- Level 3
- Suite 1A level 3
- Shop 5

### Specific:

### Client (NAT00080)

The Address Flat/Unit Details must represent the student's usual residential apartment, flat or unit address details. See glossary definition of usual residence.

#### **Client Contact Details (NAT00085)**

The Address Flat/Unit Details must represent the student's postal address and must not be the postal address of an organisation or training provider.

#### Training Organisation Delivery Location (NAT00020)

The Address Flat/Unit Details must represent the details of the physical Flat/Unit where the training is being delivered.

The Address Flat/Unit Details in the Training Organisation Delivery Location file will be used by the Department to assist in identifying physical locations of VET training delivery.

This field may be blank subject to rules above.



## Address Flat/Unit Details (continued)

### Field format

Value	Description
Length	30
Туре	Alphanumeric
Justification	Left
Fill character	Space

Value	Description
Text	Flat, unit or apartment details.



### Address - Suburb, Locality or Town

### **Element description**

Provides the name of the suburb, locality, or town of the physical location of a training organisation or client's address.

For the Client Contact Details file, it provides the name of the suburb, locality or town of the address for the delivery of mail.

### Files

Training Organisation (NAT00010)

Training Organisation Delivery Location (NAT00020)

Client (NAT00080)

Client Contact Details (NAT00085)

### Purpose

To provide:

- a means of physically locating training organisations (NAT00010) and students (NAT00080);
- a means of physically locating where training is being delivered (NAT00020);
- the name of the suburb, locality, or town of the address for the delivery of mail (NAT00085); and
- coding for geographic regions.

#### **Business rules**

#### General:

This field must only contain a suburb, locality or town name.

This field must be a physical location. For example, it must not be a locked bag, post office bag or large volume receiver.

For the Client (NAT00080) file, it must represent the student's usual residential suburb, locality or town and cannot be that of an organisation. See <u>glossary definition of usual residence</u>.

For the Client Contact Detail (NAT00085) file, the *Address – Suburb, Locality or Town* must be the student's own postal address, not that of an organisation or the registered training provider.

#### Specific:

The combination of the data in the *Postcode* and the *Address - Suburb, Locality or Town* fields must match the Australia Post listing.

#### Training Organisation (NAT00010) file:

• This field must not be blank.

#### Training Organisation Delivery Location (NAT00020) file

- This field must not be blank.
- For overseas delivery locations, populate with suburb/locality or town of the training organisation overseas delivery location.

#### Client (NAT00080) file

This field must not be blank unless postcode is OSPC or @@@@.





### Address - Suburb, Locality or Town (continued)

### **Business rules (cont.)**

### Client Contact Detail (NAT00085) file

- The combination of data in the *Postcode* and the *Address Suburb, Locality or Town* fields must match the Australia Post listing.
- This field may be blank if the Postcode has a value of @@@@, or OSPC.

This field may be blank subject to rules above.

### **Field format**

Value	Description
Length	50
Туре	Alphanumeric
Justification	Left
Fill character	Space

Value	Description
Text	The name of suburb, locality or town.





### **Element description**

Address Postal Delivery Box identifies the postal address details where mail is to be delivered when the delivery location is a box, bag or rural mailbox.

Where applicable Address Postal Delivery Box consists of a postal delivery type and postal delivery number.

Examples:

- PO Box 1234
- Locked Bag 520

### File

Client Contact Details (NAT00085)

#### Purpose

Address Postal Delivery Box is used with other address details to collect postal address information.

#### **Business rules**

#### General:

Address Postal Delivery Box must not contain street name or number and must contain sufficient details for postal delivery.

Address Postal Delivery Box must be the student's own Postal Delivery Box and not that of an organisation or the training provider.

### This field may be blank.

### **Field format**

Value	Description
Length	22
Туре	Alphanumeric
Justification	Left
Fill character	Space

Value	Description
Text	Address postal delivery box.



## Address Second Line

### **Element description**

The second line of an address provides a continuation of the street name and number (including floor and business name, if relevant).

### File

Training Organisation (NAT00010)

### Purpose

To provide a means of physically locating training organisations.

### **Business rules**

#### General:

This line must not contain the name of the suburb, locality, town, or postcode.

If the complete name and number of the street (including floor and business name if relevant) is provided in the Address First Line field, this field will be blank.

This field may be blank subject to rules above.

### **Field format**

Value	Description
Length	50
Туре	Alphanumeric
Justification	Left
Fill character	Space

Value	Description
Text	The continuation of street number and name (and floor and building name if relevant) details.



### Address Street Name

### **Element description**

Address Street Name identifies the name of the street.

### Files

Client (NAT00080)

Client Contact Details (NAT00085)

Training Organisation Delivery Location (NAT00020)

### Purpose

Address Street Number is used along with other address details to collect physical address information.

### **Business rules**

#### General:

The Address Street Name must not contain a building/unit or flat name.

The Address Street Name field can contain the street name, street type (street, avenue, place etc.) and street suffix (additional information to define the street i.e., direction)

Example:

• Smith Street East

### Specific:

### Client (NAT00080) file

In the Client (NAT00080) file, the *Address Street Name* must represent the street name of the student's usual residential address. See <u>glossary definition of usual residence</u>.

For students who do not provide residential address details or students whose address does not contain a street address (i.e., students from Aboriginal communities), the *Address Street Name* must be reported as 'not specified'.

This field may only be blank if postcode is OSPC or @@@@

### Client Contact Details (NAT00085) file

Address Street Name must be the street name of the student's own postal address and not that of an organisation or the training provider.

This field may only be blank if Postcode is OSPC, @@@@ or Address Post Office Box is not blank.

### Training Organisation Delivery Location (NAT00020) file

The Address Street Name must represent the street name of the Training Organisation's training delivery address.

Place of address must be a physical address (street number and name) and not a post office box.

This field must not be blank.

This field may be blank subject to rules above, depending on the NAT file.



## Address Street Name (continued)

### Field format

Value	Description
Length	70
Туре	Alphanumeric
Justification	Left
Fill character	Space

Value	Description
Text	Street name, type, and suffix.



### Address Street Number

### **Element description**

Address Street Number identifies the street number of the address.

### Files

Client (NAT00080)

Client Contact Details (NAT00085)

Training Organisation Delivery Location (NAT00020)

### Purpose

Address Street Number is used alongside other address details to collect physical address information.

### **Business rules**

#### General:

The Address Street Number must not contain the floor level or flat/unit number.

Address Street Number may contain a lot number only when a street number has not been specifically allocated or is not readily identifiable with the property.

#### Example:

- 168
- 168 -170
- Lot 168

### Specific:

### Client (NAT00080) file

In the Client file, the *Address Street Number* must represent the street number of the student's usual residential address. Place of usual address must be a physical address (street number and name) and not a post office box.

#### See glossary definition of usual residence.

Where a student does not provide residential address details or address does not contain a street address (i.e., students from Aboriginal communities), the *Address Street Number* must have the value 'not specified'.

This field may only be blank if postcode is OSPC or @@@@.

### Client Contact Details (NAT00085) file

This field may only be blank if postcode is OSPC, @@@@ or Address Post Office Box is not blank.

### Training Organisation Delivery Location (NAT00020) file

The Address Street Number must represent the Training Organisation's training delivery address street number.

This field may only be blank when there is no registered street number for the registered address.

This field may be blank subject to rules above.



## Address Street Number (continued)

### Field format

Value	Description
Length	15
Туре	Alphanumeric
Justification	Left
Fill character	Space

Value	Description
Text	Address street or lot number.





## **ANZSCO** Identifier

### **Element description**

A code that uniquely identifies the type of occupation(s) to which a Program relates. The classification is based on the Australian Bureau of Statistics, ANZSCO - Australian and New Zealand Standard Classification of Occupations, ABS Catalogue No. 1220.0, 2013 (first edition, revision 2).

### File

Program (NAT00030)

### Purpose

To monitor VET delivery against occupations at state and national levels.

### **Business rules**

#### General:

Training organisations reporting activity in locally accredited programs are requested to classify each program to a single ANZSCO code according to the most common occupational outcome that the program is designed to provide.

Where a program relates to more than one ANZSCO code, the ANZSCO Identifier must reflect the primary (or most significant) occupational type to which the program relates.

For training package qualifications and nationally accredited programs, the *ANZSCO Identifier* must match that published for the relevant qualification or program on <u>TGA website</u>.

For government subsidised program enrolments, this field must be reported with a valid *Program Identifier* as specified on TGA and on the organisation's scope of delivery.

#### Specific:

Where the training:

- is general education and not occupationally specific, GEN19 must be assigned,
- is non-industry specific, GEN20 must be assigned, and
- has no occupational outcome, NONVET must be assigned and the VET Flag field in the Program (NAT00030) file must be set to N.



## ANZSCO (continued)

### This field must not be blank.

### **Field format**

Value	Description
Length	6
Туре	Alphanumeric
Justification	Left
Fill character	Space

Value	Description
100000-899999	Valid 6-digit ANZSCO code.
GEN19	Occupational non-specific - general education.
GEN20	Non-industry specific training.
NONVET	Non-VET program - no occupational outcome.



## Associated Program Identifier

### **Element description**

A code that uniquely identifies an enrolment in a superseded Program.

### File

Training Activity (NAT00120)

### Purpose

To identify enrolments in superseded Programs.

### **Business rules**

#### General:

This field must not be blank for government subsidised superseding enrolments.

All RTOs delivering Government subsidised training are required to report the *Program Identifier* of a superseded Program in the *Associated Program Identifier* field whenever transitioning into a new qualification.

When a government subsidised Program has been transitioned, the *Program Identifier* of the old, superseded Program must be reported in the *Associated Program Identifier* field of the replacement Program.

Where a fee for service Program is being transitioned into a government subsidised Program, these enrolments must be treated as new enrolments under Skills First (formerly VTG Funding) and therefore no Associated Program Identifier should be reported.

When transitioning students from fee for service delivery into government subsidised delivery, all subjects passed in the fee for service enrolment must be reported as a credit transfer in the government subsidised enrolment.

#### Specific:

The Associated Program Identifier must not contain spaces and must be a nationally accredited program.

### This field may be blank subject to rules above.

### **Field format**

Value	Description
Length	10
Туре	Alphanumeric
Justification	Left
Fill character	Space

Value	Description
Text	A valid Program Identifier.



## At School Flag

### **Element description**

A flag that indicates whether a student is attending secondary school.

### File

Client (NAT00080)

Program Completed (NAT00130)

### Purpose

To enable analysis of participation in VET programs by students still attending secondary school.

### **Business rules**

#### General:

The training organisation normally collects this information via a standard question on the student's enrolment form. For more information, go to <u>Appendix 1: Standard enrolment questions</u>.

### Specific:

If a student is:

- still attending secondary school, set the flag to Y
- not attending secondary school, set the flag to N
- commencing a new enrolment and now is no longer at secondary school, the At School Flag must be changed to N

If the student's Highest School Level Completed Identifier = 02 (DID NOT GO TO SCHOOL) set the At School Flag to N.

During the life of an enrolment or for new enrolments, if the student's school status changes, this flag can be updated on the Client (NAT00080) file.

**Note:** If the student is attending school and the flag is set to Y then the student cannot commence a government subsidised Program unless the enrolment is a school-based apprenticeship or traineeship, then the *VET in Schools Flag* must be 'N' and the *At School Flag* must be 'Y'.

### This field must not be blank.

### **Field format**

Value	Description
Length	1
Туре	Alphanumeric
Justification	None
Fill character	None

Value	Description
Y	Yes - the student is still attending secondary school.
Ν	No - the student is not attending secondary school.



## **Client Family Name**

### **Element description**

A field that contains the student's family name. This is the official family name.

### File

Client Contact Details (NAT00085)

### Purpose

To facilitate identification, issuance and contact with students.

### **Business rules**

#### General:

There may be rare occasions where a student does not have a family name or a given first name but only one name by which they are known. In these instances, report the name they are known by in the *Client Family Name* field and "none" in the *Client First Name* field.

The student's family name must be reported exactly as it appears on the form of ID used to verify a student's identity.

If the student has a valid *Unique Student Identifier* (USI), then the name must be the same as the name used when they applied for the USI.

If the family name has changed since the student applied for a USI, then report their current name and the student must notify the USI Register of the name change.

Where a student has the same first and last name, report that name in both fields.

### This field must not be blank.

### Field format

Value	Description
Length	40
Туре	Alphanumeric
Justification	Left
Fill character	Space

Value	Description
Text	The student's family name.



### **Client Fees - Other**

### **Element description**

A field that captures fees/cost (excluding Client Tuition Fee) levied to a student for that Program Enrolment.

### File

Training Activity (NAT00120)

### Purpose

To facilitate a better understanding of fees charged to a student within the government subsidised training market.

### **Business rules**

#### General:

The *Client Fees* - *Other* amount is to be reported against each Subject where fees other than tuition fees have been charged. This fee/cost includes such things as materials and equipment costs charged to the students/sponsor as part of an enrolment requirement when undertaking training.

For reporting purposes, where an employer or another party pays the fee on behalf of a student this payment is still considered as charged to the student and therefore must be reported in the *Client Fees - Other* field.

In cases where a provider charges one upfront non-tuition fee for the entire Program Enrolment and there is no specific fee per Subject, the total amount charged for the Program should be divided evenly against the Subjects being reported.

If Subjects are later added to the training plan where one upfront fee was charged, the fees charged per Subject will need to be readjusted to reflect the total amount charged to the student for the Program Enrolment.

If a student withdraws from a Subject and the fee is refunded, then 00000 is to be reported against that subject. If fees were charged even though the student has withdrawn, then report the fee amount.

**Note:** Where a provider levy some or all fees at a program enrolment (not subject enrolment) level, the sum of fees charged across all subject enrolments should match the total (rounded to the nearest dollar) non-tuition fees the student has been charged.

**Note:** For all training, the rounded total dollar amount of the *Client Fees* - *Other* (excluding *Client Tuition Fee*) is to be reported against the student's enrolment.

This field must be 00000 where no such fees/costs are charged.

This field must not be blank.





## Client Fees - Other (continued)

### Field format

Value	Description
Length	5
Туре	Numeric
Justification	Right
Fill character	Zero

Value	Description
00000	Where no Client Fees - Other is charged.
00001-99999	Where Client Fees - Other is charged. Positive dollar amounts are only valid.



### **Client Given Name**

### **Element description**

A field that contains the student's legal given name(s).

### File

Client Contact Details (NAT00085)

### Purpose

To facilitate identification, issuance and contact with students.

### **Business rules**

#### General:

The Client Given Name must be reported exactly as it appears on the form of ID used to verify a student's identity.

If the student has two given names or a first given name and a middle name, these must be reported as first name, space, and middle name.

The text should not include initials, title, numbers nor dashes.

Example:

- Name: Given name is Mary and middle name is Gwen
- Format: Mary Gwen

If the student has a valid *Unique Student Identifier*, then the name must be the same as the name used when they applied for the *Unique Student Identifier*. This includes exact text and format.

### This field must not be blank.

### **Field format**

Value	Description
Length	40
Туре	Alphanumeric
Justification	Left
Fill character	Space

Value	Description
Text	The student's given name.



### **Client Identifier**

### **Element description**

A code that uniquely identifies a student within a training organisation.

### Files

Client (NAT00080)

Client Contact Details (NAT00085)

Client Disability (NAT00090)

Client Prior Educational Achievement (NAT00100)

Training Activity (NAT00120)

Program (Qualification) Completed (NAT00130)

### Purpose

To provide a mechanism for linking information relating to individual students.

### **Business rules**

### File structure rules:

For each *Client Identifier* in the Client (NAT00080) file there must be a corresponding *Client Identifier* in the Client Contact Details (NAT00085) file.

For each Client Identifier in the Client (NAT00080) file there must be at least one corresponding record in the:

- Training Activity (NAT00120) file; or
- Program Completed (NAT00130) file.

### General:

All alphabetic characters in the *Client Identifier* field must not contain spaces for new commencements from 1/1/2021.

### Specific:

Each student must have only one identifier within the training organisation.

The identifier must be unique to the student and remain the same across all years and across all activity undertaken by that student.

Client Identifier will usually be the client's 'student number'.

Note that Unique Student Identifier codes are not to be assigned to the client as the Client Identifier.

This field must not be blank.





## Client Identifier (continued)

### Field format

Value	Description
Length	10
Туре	Alphanumeric
Justification	Left
Fill character	Space

Value	Description
Text	A unique client identifier within the training organisation.



## **Client Identifier - Apprenticeships**

### **Element description**

A code that uniquely identifies apprentices and trainees undertaking an apprenticeship or traineeship under a training agreement.

### File

Training Activity (NAT00120)

### Purpose

To provide a mechanism for identifying students registered as apprentices and trainees in Victoria.

### **Business rules**

#### File structure rules:

For each *Client Identifier - Apprenticeships* value in the Training Activity (NAT00120) file, there must be a corresponding *Training Contract Identifier* value in the Training Activity (NAT00120) file.

#### General:

This field must be blank if the:

- Program Identifier is blank in the Training Activity (NAT00120) file; or
- Training Contract Identifier is blank in the Training Activity (NAT00120) file.

When an apprentice or trainee is registered, the Department EPSILON Registration System assigns the *Client Identifier* - *Apprenticeships*. This number should be inserted into enrolments where the training provided is part of an apprenticeship or traineeship training program.

In Victoria, *Client Identifier - Apprenticeships* (*Client Identifier - Australian Apprenticeships*) is numeric and must be reported as numeric.

**Do not include** the *Client Identifier* - *Apprenticeships* for enrolments or completions not relevant to apprenticeship/traineeship programs.

### Obtaining a code

Obtain Client Identifier - Apprenticeship (Client Identifier - Australian Apprenticeships) from the:

- registration acknowledgement letter issued to each new apprentice or trainee, or
- Apprentice Administration Branch (telephone 1300 722 603), or
- EPSILON Registration System where the RTO has been given access.

#### **Related fields**

If the value in the *Funding Source Identifier - State Training Authority* field is specific to apprentices/trainees, then ensure the following fields are not blank:

- Client Identifier Apprenticeships (Client Identifier Australian Apprenticeships)
- Training Contract Identifier (Training Contract Identifier Australian Apprenticeships).

If the value in the *Funding Source Identifier* - *State Training Authority* field is **NOT** specific to apprentices/trainees, then ensure the following fields **ARE** blank:

- Client Identifier Apprenticeships (Client Identifier Australian Apprenticeships)
- Training Contract Identifier (Training Contract Identifier Australian Apprenticeships).

This field may be blank subject to rules above.



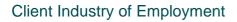
## Client Identifier - Apprenticeships (continued)

### Field format

Value	Description
Length	10
Туре	Alphanumeric
Justification	Left
Fill character	None

Value	Description
Text	A valid client identifier code for Australian apprenticeships (Numeric for Victoria).
Blank	This field can only be blank if the <i>Training Contract Identifier</i> field is blank.





### **Element description**

A broad industry code in line with the Australian and New Zealand Standard Industrial Classification which (ANZSIC) captures the industry code of a student's employer.

### File

Client (NAT00080)

### Purpose

To facilitate monitoring of student employment pathways.

#### **Business rules**

#### General:

Students who have indicated that they are employed or have recently become unemployed, and who are undertaking VET training activity, will need to be reported with the industry code of their employer or recent employer.

#### Specific:

The Client Industry of Employment field may be blank when the student has indicated that their Labour Force Status is:

- 06 UNEMPLOYED SEEKING FULL TIME WORK,
- 07 UNEMPLOYED SEEKING PART-TIME WORK,
- 08 NOT EMPLOYED NOT SEEKING WORK,
- 00 NOT STATED.

This field may be blank subject to rules above.

### **Field format**

Value	Description
Length	1
Туре	Alpha
Justification	None
Fill character	None



## Client Industry of Employment (continued)

Value	Description
A	Agriculture, Forestry and Fishing
В	Mining
С	Manufacturing
D	Electricity, Gas, Water and Waste Services
E	Construction
F	Wholesale Trade
G	Retail Trade
Н	Accommodation and Food Services
1	Transport, Postal and Warehousing
J	Information Media and Telecommunications
К	Financial and Insurance Services
L	Rental, Hiring and Real Estate Services
Μ	Professional, Scientific and Technical Services
Ν	Administrative and Support Services
0	Public Administration and Safety
Ρ	Education and Training
Q	Health Care and Social Assistance
R	Arts and Recreation Services
S	Other Services
Blank	May be blank if Labour Force Status is: 06 - Unemployed - seeking full time work, 07 - Unemployed - seeking part-time work, 08 - Not employed not seeking work, @ @ - Not stated





## **Client Occupation Identifier**

### **Element description**

A field that identifies the type of occupation a student is employed in.

The classification is based on the Australian Bureau of Statistics, OSCA – Occupation Standard Classification for Australia, 2024, version 1.0.

### File

Client (NAT00080)

### Purpose

To provide a mechanism for analysing a student's training pathway.

### **Business rules**

From 1 January 2015 when a student indicates that they are employed or have recently been unemployed, they must nominate a valid broad occupation code of their current or recent occupation as the *Client Occupation Identifier*.

The Client Occupation Identifier may be blank if the student has indicated that their Labour Force Status is:

- 06 UNEMPLOYED SEEKING FULL TIME WORK,
- 07 UNEMPLOYED SEEKING PART-TIME WORK,
- 08 NOT EMPLOYED NOT SEEKING WORK,
- @@ NOT STATED.

This field may be blank subject to rules above.

### **Field format**

Value	Description
Length	1
Туре	Numeric (Integer)
Justification	None
Fill character	None



## Client Occupation Identifier (continued)

### Field value

Value	Description
1	Manager
2	Professionals
3	Technicians and Trades Workers
4	Community and Personal Service Workers
5	Clerical and Administrative Workers
6	Sales Workers
7	Machinery Operators and Drivers
8	Labourer's
9	Other
Blank	May be blank if Labour Force Status is: 06 - Unemployed - seeking full time work, 07 - Unemployed - seeking part-time work, 08 - Not employed not seeking work, @ @ - Not stated

ment

## **Client Title**

### **Element description**

A field that contains the formal title to be used for correspondence with the student.

### File

Client Contact Details (NAT00085)

### Purpose

To facilitate contact with students.

### **Business rule**

This field may be blank subject to rules above.

### **Field format**

Value	Description
Length	4
Туре	Alphanumeric
Justification	Left
Fill character	Space

Value	Description
Text	The student's preferred title. For example, Mr, Mrs, Miss, Ms, Dr, Rev, or Hon



### **Client Tuition Fee**

### **Element description**

The tuition fee amount (represented as an hourly rate), that a student has been charged for an enrolment.

### File

Training Activity (NAT00120)

### Purpose

To support tuition fee contribution calculations and tuition fee monitoring.

### **Business rules**

#### General:

*Client Tuition Fee* is the rate (in cents per hour excluding GST) that the student was charged for training in a Subject Enrolment undertaken in a particular calendar year.

The *Client Tuition Fee* reported for a student's enrolment in a particular Subject that is delivered over more than one calendar year may vary from year to year.

Refer to the Guidelines about Fees available on the SVTS Homepage for full details of the requirements for the calculation and charging of client tuition fees for government subsidised training.

#### Specific:

All Subjects in which a student enrols, for which tuition fees may be charged, and that are part of the same Program Enrolment, should generally be charged and reported with the same hourly rate.

- For students who are not eligible for student tuition fee concession rates, fee exemptions or fee waivers: Report the actual hourly rate (in cents) that the student was charged as their student tuition fee for their enrolment in the Subject.
- For students who are eligible for student tuition fee concession rates: Report the actual hourly rate (in cents) that the student was charged as their student tuition fee for their enrolment in the unit, being 20 per cent of the standard hourly tuition fee as published at the time of enrolment.
- The Client Tuition Fee must be zero value for subjects reported with Outcome Id National values of:
  - RECOGNITION CURRENT COMPETENCY (53,54) OR
  - Credit Transfer (60) or
  - NOT YET STARTED (85) OR
  - The enrolment is reported with a fee waiver.

#### This field must not be blank.





## Client Tuition Fee (continued)

### **Field format**

Value	Description
Length	5
Туре	Numeric
Justification	Right
Fill character	Zero

Value	Description
00000	Where no Client Tuition Fee is charged.
00001-99999	Hourly rate in cents for training delivery (excluding GST). Positive amounts are only valid.



# Commencing Program Cohort Identifier

### **Element description**

*Commencing Program Cohort Identifier* identifies students belonging to a specific cohort/s as defined by the Victorian Department of Jobs, Skills, Industry and Regions and is self-determined by the student.

### File

Program Completed (NAT00130)

### Purpose

To allow for the identification and analysis of specific student cohorts in program enrolments.

### **Business rules**

#### General:

If the student self identifies as belonging to one or more of the specific cohort/s specified by the Department, use this data element to report the cohort at the commencement of the enrolment.

Training Providers should ensure that the <u>Standard enrolment form</u> contain a link, or a more detailed description of the value.

### Specific:

There is no priority order. For example, a student who is both an Asylum Seeker and a Learner with Literacy, Numeracy, and Digital Literacy needs can be reported as either ASLN or LNAS. A maximum of three cohorts can be reported.

Unless the CPCI is directly linked to an FSI or a Concession Type Identifier that requires evidence, there will be no extra requirement on the provider to collect any form of verification for a cohort a student has nominated. All other forms of verification will remain for state government-funded enrolments.

This field must not be blank for new commencements from 2023 or superseding programs that are being superseded from 2023.

Examples: No cohort NNNNNN Asylum Seeker only As Asylum Seeker and A learner with Literacy, Numeracy, or Digital Literacy needs. Asylum Seeker and A learner with Asylum Seeker and A learner with

Asylum Seeker and A learner with Literacy, Numeracy, or Digital Literacy needs and Retrenched Workers

ASLNRW or RWASLN or LNASRW, etc.



# Commencing Program Cohort Identifier (continued)

### Field format

Value	Description
Length	6
Туре	Alpha
Justification	None
Fill character	Space

Value	Description
AS	Asylum Seeker – a person is forcibly displaced from their home country and waiting for their request for sanctuary to be processed.
FS	Learner Facing Financial stress – having difficulty meeting basic financial commitments due to a shortage of money, particularly in cases of insecure housing and/or food.
HS	Head Start Apprentice/Trainee. For Skills First enrolments as part of the Head Start program for apprentices and trainees within a school setting (not to be used for SBAT). If there are continuing students under the HPL FSI values, then report this value as the Commencing Program Cohort Identifier.
VL	Jobs Victoria Employment Services. For Skills First enrolments by individuals who are clients of a Jobs Victoria Employment Services provider. If there are continuing students under the JVL or JVP FSI values, then report this value as the Commencing Program Cohort Identifier.
LN	A learner with Literacy, Numeracy, or Digital Literacy needs.
RW	Retrenched Workers. A person who is retrenched or made redundant due to a specific role no longer being required due to operational changes within a business.
RC	Reconnect. For Skills First enrolments by individuals who are referred to the training provider through the Reconnect Program. For new and continuing enrolments where FSI value RCL or RCP then report this value as the Commencing Program Cohort Identifier.
VT	Veteran - A person who has served, or is serving, as a member of the Australian Defence Force, or as a member of the Reserves, with at least one day of continuous full-time service
WR	Women returning to work - Women who are engaging in training with the intention of gaining employment after a career break.
NNNNN	No specific cohort
@@@@@@@	Not stated - question asked of the student but no answer provided.





### **Element description**

A value that indicates whether a student is undertaking Subject only training or is undertaking a Program that is commencing or continuing.

### File

Training Activity (NAT00120)

### Purpose

To measure the number of VET students who commence in a given year.

### **Business rules**

### General:

Correct identification of Subject-only training is important to the accurate calculation of Program completion rates.

Victoria allows a *Program Identifier* to be reported for a unit of competency or subject only training (which has *Commencing Program Identifier* 8) as SVTS needs the *Program Identifier* to calculate any payments due to the RTO.

### Specific:

If the student is undertaking this training as Subject only training report a Commencing Program Identifier value of 8.

If a student has commenced their Program training linked to this Subject training:

- in this collection year the value must be 3; or in
- a previous collection year the value must be 4.

For Subjects reported with a *Program Commencement Date* in a previous collection year, the *Commencing Program Identifier* cannot be '3 - COMMENCING TRAINING IN A QUALIFICATION OR PROGRAM'.

For Programs with a *Program Commencement Date* in the current collection year, the *Commencing Program Identifier* cannot be '4 - CONTINUING TRAINING IN A QUALIFICATION OR PROGRAM FROM A PREVIOUS YEAR'.

*Commencing Program Identifier* can only be '4 – CONTINUING TRAINING IN A QUALIFICATION OR PROGRAM FROM A PREVIOUS YEAR' if the student is re-commencing in the same program that was previously attempted in a prior year but not completed.

Commencing Program Identifier must be the same and not equal to '8 – SUBJECT-ONLY TRAINING' for each unique Client Identifier and Program Identifier in combination.

Note: For reporting requirements of this data element in relation to Superseded Programs, please refer to most recent Fact Sheet on reporting Superseded Programs.

This field must not be blank.



# Commencing Program Identifier (continued)

### Field format

Value	Description
Length	1
Туре	Numeric
Justification	None
Fill character	None

Value	Description
3	Commencing training in a qualification or program.
4	Continuing training in the qualification or program from a previous year.
8	The student is training in a program that is limited to certain subjects and not intended to lead to the award of that program or unit of competency/subject-only training.



# Commenced While At School Flag

### **Element description**

A flag that indicates whether a student is attending secondary school at the time of Program commencement.

### File

Program Completed (NAT00130)

### Purpose

To enable identification of students that were at school at the time of commencement.

### **Business rules**

### General:

The training organisation normally collects this information via a standard question on the student's enrolment form.

### Specific:

If a student is, at the time of Program commencement:

- still attending secondary school, set the flag to Y
- not attending secondary school, set the flag to  $\ensuremath{\mathbb{N}}$

If the student's Highest School Level Completed Identifier = 02 (DID NOT GO TO SCHOOL) set the Commencing While At School Flag to N.

During the life of an enrolment or for new enrolments, if the student's school status changes, the *At School Flag* can be updated on the Client (NAT00080) file. The *Commenced While at School Flag* CANNOT be changed on the Program Completed (NAT00130) file. The original status whether the flag is Y or  $\mathbb{N}$  at the time of a student's commencement in a program, must remain the same for the life of the program, therefore reported until reported with a final outcome.

**Note:** If the student is attending school and the flag is set to Y then the student cannot commence a government subsidised Program unless the enrolment is a school-based apprenticeship or traineeship, then the *VET in Schools Flag* must be N and the *Commenced While At School Flag* must be Y.

### This field must not be blank.

Field format

Value	Description
Length	1
Туре	Alphanumeric
Justification	None
Fill character	None

Value	Description
Y	Yes - the student commenced while attending secondary school.
Ν	No - the student is not attending secondary school.



# **Contact Name**

### **Element description**

The name of the person within a training organisation who is responsible for the communication of student statistical information.

### File

Training Organisation (NAT00010)

### Purpose

To provide a point of contact with the training organisation.

### **Business rules**

### General:

The person's full name should be provided, with the surname listed first, followed by a comma, the given names and optionally the person's title and position.

The Contact Name must be up to date in every submission.

This field must not be blank.

### Field format

Value	Description
Length	60
Туре	Alphanumeric
Justification	Left
Fill character	Space

Value	Description
Text	The contact name in format: surname, given name, title and position (optional).





# **Country Identifier**

### **Element description**

A code that uniquely identifies the student's country of birth, or the training organisation delivery location.

The classification is based on the Australian Bureau of Statistics, Countries (SACC) - ABS Release 27/6/2016

### Files

Training Organisation Delivery Location (NAT00020)

Client (NAT00080)

### Purpose

To provide information to support the demographic analysis of participation in VET.

### **Business rules**

### General:

The training organisation normally collects this information via a standard question on the student's enrolment form. For more information, go to <u>Appendix 1: Standard enrolment questions</u>.

In the Client (NAT00080) file, where the country of birth is inadequately described, the *Country Identifier* must be 0000 and if *Country identifier* is unknown, the *Country Identifier* must be 0000.

### Specific:

The country should be matched with a valid ABS Standard Australian Classification of Countries (SACC) 4-digit code.

### Country Identifier - Training Organisation Delivery Location (NAT00020) file

If the Postcode field displays OSPC then the Country Identifier field must not be:

- 1100 AUSTRALIA (INCLUDES EXTERNAL TERRITORIES)
- 1101 Australia
- 1102 NORFOLK ISLAND
- 1199 AUSTRALIAN EXTERNAL TERRITORIES.

This field must not be blank.





### Field format

Value	Description
Length	4
Туре	Alphanumeric
Justification	None
Fill character	None

Value	Description
0000	Inadequately described. (Not a valid value for the Training Organisation Delivery Location (NAT0020) file).
0001	At sea.
1000-9999	Other valid 4-digit SACC code.
@@@@	Not stated - question asked of the student but no answer provided. (Not a valid value for the Training Organisation Delivery Location (NAT0020) file).







# Date of Birth

### **Element description**

The date on which a student was born.

### File

Client (NAT00080)

### Purpose

This field is used to determine the student's age. For statistical purposes, the age of the student is calculated at 30 June of the collection year.

### **Business rules**

### General:

The training organisation normally collects this information via a standard question on the student's enrolment form. For more information, go to <u>Appendix 1: Standard enrolment questions</u>.

*Date of Birth* should be checked against the client's personal identification by the training organisation for complete and correct data.

### Specific:

The year of birth must precede the collection year.

All components must represent a valid date.

Date of Birth is mandatory. A valid date of birth in format DDMMYYYY must be provided.

This field must not be blank.

### **Field format**

Value	Description
Length	8
Туре	Date
Justification	None
Fill character	None

Value	Description
DDMMYYYY	Valid date.



# Date Program Completed

### **Element description**

This element identifies the date that the program or skills set was completed and includes the on-the-job component.

Date Program Completed reflects the actual completion of the program rather than the date in which the training organisation issued the certificate of completion.

### File

Program Completed (NAT00130)

### Purpose

Date Program Completed is used to analyse the number of programs of study completed each year.

### **Business rules**

#### Specific:

Date Program Completed must be the date that the activity in the program was completed, including any on-the-job training components and the time required for the trainer to determine the final outcome.

Date Program Completed should not be defaulted to the date in which the training organisation issued the certificate of completion.

The Date Program Completed field must not be:

- in the future, or
- more than 10 years before the collection period
- after Parchment issue date.

If the Date Program Completed is not within the collection year:

- The Program Identifier specified in each Completion record must appear in the Program (NAT00030) file.
- The Client Identifier specified in each Completion record must appear in the Client (NAT00080) file.

#### This field may be blank.

#### **Field format**

Value	Description
Length	8
Туре	Date
Justification	None
Fill character	None

Value	Description
DDMMYYYY	A valid date, not in the future or more than 10 years before the collection period.
Blank	Not yet completed.



# **Delivery Mode Identifier**

### **Element description**

Delivery Mode Identifier identifies whether a subject comprises internal, external or workplace-based delivery - or a combination of these modes.

### File

Training Activity (NAT00120)

### Purpose

*Delivery Mode Identifier* is used to analyse training activity by training delivery modes. It can be used to differentiate classroom-based delivery from self-paced learning. It can also be used to identify training that is delivered in more than one mode, for example, internal and workplace-based delivery.

### **Business rules**

### General:

Delivery Mode Identifier is a 3-character field composed of Ys and Ns that identifies the mode(s) of delivery of a unit of competency or module where each of the three positions indicates a type of delivery. The field comprises the following structure:

- first position indicates internal,
- second position indicates external,
- third position indicates workplace-based delivery.

Technology underpins much training delivery in today's world so providing additional materials online or incorporating technology into training that is otherwise face-to-face does not constitute external delivery.

### Specific:

**Internal delivery: i.e., classroom-based** (i.e., first position in field) is where the client **and** the trainer both interact in realtime and physically attend training delivery locations organised or managed by the training organisation. This includes workshop, laboratory, simulator, and classroom-based training even when the training is delivered using video or internet links in real time. The client and trainer must interact in real time and must attend a training delivery location to be classified as internal.

**External delivery: i.e., online** (i.e., second position in field) is where the client does not attend a physical training delivery location but instead undertakes training at a location of their choosing and using training materials that are provided online or by correspondence. A client learning at home either by engaging with self-paced materials or interacting with a trainer in real-time would be classified as external.

**Workplace-based:** (i.e., third position in field) includes training activity conducted in the workplace whether it is conducted by the training organisation or the employer; for example, industrial/work experience, field placement, fully on-the-job training or structured workplace training delivered at a place of employment.

Where a unit of competency or module is recognition of prior learning, recognition of current competency or credit transfer then all three values must be set to  $\mathbb{N}$ .

### This field must not be blank.



# Delivery Mode Identifier (continued)

### Field format

Value	Description
Length	3
Туре	Alphanumeric
Justification	None
Fill character	None

Value			Description
Internal	External	Workplace-based	
Y	Ν	Ν	Internal only.
N	Y	Ν	External only.
N	Ν	Y	Workplace-based only.
Y	Y	Ν	Combination of internal and external.
Y	Ν	Y	Combination of internal and workplace-based.
N	Y	Y	Combination of external and workplace-based.
Y	Y	Y	Combination of all modes.
N	Ν	Ν	Not applicable (RPL, RCC or credit transfer).



# **Delivery Provider ABN**

### **Element description**

Australian Business Number (ABN) of the organisation, contracted or subcontracted, delivering training or assessment.

### File

Training Activity (NAT00120)

### Purpose

To distinguish between training delivered by your RTO and a subcontracted organisation (RTO or non-RTO).

### **Business rules**

### General:

For each Subject Enrolment on the Training Activity (NAT00120) file, report the ABN of the training organisation delivering the training. If your RTO is delivering the training and assessment directly then report your RTO's ABN.

If your RTO subcontract's part or all the training and assessment, then the ABN of the subcontracted organisation must be reported against the training on the Training Activity (NAT00120) file. This includes:

- training and assessment subcontracted to another RTO that has a VET Funding Contract; and
- training subcontracted to another organisation (RTO or non-RTO) that does not have a VET Funding Contract, but the arrangement has been approved by the Department.

Where multiple subcontracted organisations are employed to deliver the same subject then use the ABN of the subcontractor delivering most of the training.

Where training and assessment is delivered by an individual that may hold their own ABN, this is not considered subcontracting, and **the contracted RTO should report its own ABN**.

Specific:

The ABN must be a valid ABN.

This field must not be blank for government subsidised training.

This field may be blank subject to rules above.

### **Field format**

Value	Description
Length	11
Туре	Numeric (Integer)
Justification	None
Fill character	None

Value	Description
Text	A valid training organisation's Australian Business Number (ABN).







# **Disability Flag**

### **Element description**

A flag to indicate whether a student considers themselves to have a disability, impairment or long-term condition.

### File

Client (NAT00080)

### Purpose

To provide information to support the analysis of VET participation by students declaring a disability.

### **Business rules**

### General:

The training organisation normally collects this information via a standard question on the student's enrolment form. For more information, go to <u>Appendix 1: Standard enrolment questions</u>.

If a student has indicated that he or she has a disability, impairment or long-term condition then the *Disability Flag* must be Y regardless of whether the specific nature of the disability has been stated.

### Specific:

If the specific nature has not been stated, then the *Disability Type Identifier* on the Client Disability (NAT00090) file would be 99 - NOT SPECIFIED.

If the *Disability Flag* = Y, one or more records describing the student's disabilities must be provided in the Client Disability (NAT00090) file.

If the Disability Flag = N, there must be no records for this student in the Client Disability (NAT00090) file.

### This field must not be blank.

### **Field format**

Value	Description
Length	1
Туре	Alphanumeric
Justification	None
Fill character	None

Value	Description
Y	Yes - the student has a disability, impairment or long-term condition.
Ν	No - the student does not have a disability, impairment or long-term condition.
@	Not stated - question asked of the student but no answer provided.



# Disability Type Identifier

### **Element description**

A code that uniquely identifies the type of disability of a student.

### File

Client Disability (NAT00090)

### Purpose

To provide information to support the analysis of VET participation by students declaring a disability.

### **Business rules**

### General:

This information is normally collected via a standard question on the student's enrolment form. For more information, go to <u>Appendix 1: Standard enrolment questions</u>. A student may be classified as having any number of disability types.

The *Disability Type Identifier* classification is consistent with the International Classification of Impairments, Disabilities and Handicaps as published by the World Health Organisation (Geneva 1980) and on which the Australian Bureau of Statistics bases its national surveys.

### Specific:

Disability Type Identifier 19 - Other must only be used when values 11 to 18 are not applicable.

Disability Type Identifier 99 - Not Specified should only be used where the disability type is not known.

If a student has specified multiple disability types, then an entry for each type should be submitted and the *Disability Type Identifier* 99 - Not specified must not be used.

### This field must not be blank.

# Disability Type Identifier (continued)

### Field format

Value	Description
Length	2
Туре	Numeric
Justification	None
Fill character	None

Value	Description
11	Hearing/Deaf
12	Physical
13	Intellectual
14	Learning
15	Mental Health Condition
16	Acquired Brain Impairment
17	Vision
18	Medical Condition
19	Other
99	Not Specified





### **Element description**

An indicator that flags students who are otherwise ineligible for government funding but who have been granted a government subsidised place by the training provider under a specific initiative.

### File

Training Activity (NAT00120)

### Purpose

To facilitate payment of government subsidised training delivery for students who have been granted an exemption from relevant eligibility criteria (to enrol in a nationally recognised Program).

### **Business rules**

### General:

Eligibility exemptions may only be granted, and the Eligibility Exemption Indicator field reported as 'Y" when subjects:

- being undertaken by students who do not meet the Skills First eligibility criteria; **AND** who have been granted an Eligibility Exemption; OR
- being undertaken by students who have presented an approved referral form or related documentation demonstrating their eligibility for an Eligibility Exemption to their training provider under approved specific initiatives.

For all other Subject Enrolments, this field must be reported as N.

### Specific:

The same *Eligibility Exemption Identifier* must be recorded for each subject or unit of competency undertaken by a given student in each Program Enrolment.

This field must not be blank.



# Eligibility Exemption Indicator (continued)

### **Field Format**

Value	Description
Length	1
Туре	Alphanumeric
Justification	None
Fill character	None

### Field value

Value	Description
Y	Yes - An eligibility exemption has been granted.
Ν	No - An eligibility exemption has not been granted.

ment

# E-mail Address

### **Element description**

An e-mail address that can be used to contact a student or organisation.

### Files

Training Organisation (NAT00010)

Client Contact Details (NAT00085)

### Purpose

To facilitate contact with training organisations and students.

### **Business rules**

#### General:

Neither of the e-mail addresses should be generic but be direct e-mail addresses enabling direct contact with the appropriate person.

**Training Organisation (NAT00010) file:** The *E-mail Address* provided should be appropriate to respond to queries about your data submission (preferred) or, should be the official *E-mail Address* of the training provider.

The E-mail Address should be up to date in every submission.

**Client Contact Detail (NAT00085) file:** The *E-mail Address* should be a student's personal e-mail address that they use as their primary e-mail contact. It should not be the e-mail address created by the Training Organisation for contact with student. Only if the student does not have a personal e-mail address, it may be an e-mail address generated by the training provider.

### Specific:

The entry in the *E-mail Address* field must be a valid e-mail address including the @ symbol.

The @ symbol must not be the first or last character.

The e-mail address must not have embedded spaces.

Training Organisation (NAT00010) file: The E-mail Address must not be blank.

This field may be blank subject to rules above.

### **Field format**

Value	Description
Length	80
Туре	Alphanumeric
Justification	Left
Fill character	Space

Value	Description
Text	A valid e-mail address.



# E-mail Address (Alternative)

### **Element description**

An e-mail address that can be used to contact the client.

### File

Client Contact Details (NAT00085)

### Purpose

To facilitate contact with the students.

### **Business rules**

### General:

The entry in the *E-mail Address* field must be a valid e-mail address including the @ symbol.

The @ symbol must not be the first or last character.

The e-mail address must not have embedded spaces.

The *E-mail Address (Alternative)* provided on the Client Contact Detail (NAT00085) file should be appropriate to contact the student.

The e-mail addresses should not be generic but be direct e-mail addresses enabling direct contact with the appropriate person.

This field may be blank.

### **Field format**

Value	Description
Length	80
Туре	Alphanumeric
Justification	Left
Fill character	Space

Value	Description
Text	A valid e-mail address.



# **Enrolment Date**

### **Element description**

The earlier date of the *Program Commencement Date* or the date the student incurred any costs towards their training, (including any deposit or similar).

### File

Training Activity (NAT00120)

### Purpose

To provide a mechanism for capturing the date an agreement was made between a student and a training provider that the student will undertake government subsidised training.

### **Business rules**

#### General:

An *Enrolment Date* is the earlier date of either the date the student incurred any costs (including any deposit or similar), to commence training or the *Program Commencement Date* which is generally the earliest *Activity Start Date* of a Subject.

The *Enrolment Date* is to be reported for all enrolments commencing on or after the 1 January 2015 and must remain consistent for all Subject Enrolments within the one Program (including any superseding enrolments).

Fee for Service Delivery: The field may be blank.

This field may be blank subject to rules above.

### **Field format**

Value	Description
Length	8
Туре	Date
Justification	None
Fill character	None

Value	Description
DDMMYYYY	Valid date.



# Facsimile Number

### **Element description**

A telephone number that can be used to contact a training organisation via facsimile.

### File

Training Organisation (NAT00010)

### Purpose

To facilitate contact with training organisations.

### **Business rules**

### General:

The Facsimile Number must include the area code extension.

This field may be blank.

### **Field format**

Value	Description
Length	20
Туре	Alphanumeric
Justification	Left
Fill character	Space

Value	Description
Text	A valid facsimile number.
Blank	Leave blank if a facsimile number is not available.



# Fee Exemption/Concession Type Identifier

### **Element description**

A code that allows determination of any fee waiver or concession a student may be eligible for when undertaking study.

### File

Training Activity (NAT00120)

### Purpose

To support the analysis of student demographics, and to enable the calculation of any fee waiver or concession payable by the Department.

### **Business rules**

### General:

Training organisations must report this information for each subject enrolment.

### Specific:

With respect to the *Fee Concession/Exemption Type Identifier* value 'O' (Other), this should only be used where a concession has been granted, in accordance with the Guidelines About Fees, to:

- · Indigenous Students without concession cards, or
- Asylum Seekers without concession cards (only valid until the end of 2023).

Where an asylum seeker is undertaking training reported with a funding source code other than ASL/ASP (and does not hold a concession entitlement otherwise), they are to be reported with the Fee Concession Exemption Type Identifier 'A - Asylum Seeker NOT currently holding a relevant Pensioner Concession Card, Heath Care Card or Veteran's Gold Card'. Students reporting with ASL/ASP may continue to be reported with the *Fee Concession Exemption Type Identifier* 'O' for the remainder of the 2023 collection year but will need to report Fee Concession Exemption Type Identifier 'A - Asylum Seeker NOT currently holding a relevant Pensioner Concession Card, Heath Care Card or Veteran's Gold Card' Seeker NOT currently holding a relevant Pensioner Concession Card, Heath Care Card or Veteran's Gold Card' after the 2023 collection year to ensure you keep receiving Concession Contribution payments for Asylum Seekers.

For training organisations offering a student a fee waiver, the applicable waiver identifier must be reported in the second character of the field.

Example: For a student without a concession card but a Fee Waiver, you would report ZY as this field value.

Whenever a fee waiver value is reported, the Client Tuition Fee must be reported with zero value.

This field must not be blank.

### **Field format**

Value	Description
Length	2
Туре	Alphanumeric
Justification	Left
Fill character	Space





# Fee Exemption/Concession Type Identifier (continued)

### Field value (first character)

Value	Description	Eligible for concession contribution from the Department?
A	Asylum Seeker NOT currently holding a relevant Pensioner Concession Card, Heath Care Card or Veteran's Gold Card.	Yes
Н	Health Care Card.	Yes
0	Other.	*No
Р	Pensioner Concession Card.	Yes
V	Veteran Gold Card.	Yes
Z	None.	No

\*Students reported with this code are only eligible for a concession contribution from the Department if they are Indigenous Students without a concession card.

### Field value (second character)

Value	Description	Eligible for a waiver contribution from the Department?
С	Fee Waiver for students training in a skill set under the Construction Industry Skill Sets initiative.	Yes (only for commencements prior to 1/1/2023)
F	Fee Waiver for students eligible for the Skills First Aboriginal Access fee waiver	Yes (from 1/1/2024)
E or I	Skills First Youth Access Initiative.	Yes
R	Fee Waiver for students training in a skill set under the JobTrainer Skill Sets initiative.	Yes (only for commencements prior to 1/1/2023)
S	Fee Waiver for student training in a Free TAFE Short Course (to be reported by TAFE Institutes and Dual Sector Universities only).	Yes (for new and continuing enrolments from 1/1/2024)
Т	Fee Waiver for a student training in a course under the Free TAFE for Priority Courses initiative (to be reported by TAFE Institutes and Dual Sector Universities only).	Yes
x	Individuals who are required to undertake the program pursuant to a community- based order made under the Children, Youth and Families Act 2005 or individuals held in the Judy Lazarus transition Centre.	Yes
Y	Fee Waiver for a student with a letter from the Department providing them with a Fee Exemption.	Yes
NULL	No waiver.	No



# Funding Eligibility Key

### **Element description**

A key that identifies a student's funding eligibility.

### File

Training Activity (NAT00120)

### Purpose

*Funding Eligibility Keys* are issued to students by the Department and allow identified students to be funded. These are often used alongside fee-waivers or eligibility exemptions.

### **Business rules**

#### General:

Applicable students will provide their Training Organisation with the *Funding Eligibility Key* when enrolling in a government subsidised Program. The *Funding Eligibility Key* will be documented on the referral letter or equivalent type of letter that the student needs to present to the RTO before their enrolment.

### Specific:

The Funding Eligibility Key will need to remain consistent for the same Client ID, Program Identifier and Program Commencement Date combination.

### This field may be blank.

### **Field format**

Value	Description
Length	10
Туре	Alphanumeric
Justification	Left
Fill character	Space

Value	Description
Alphanumeric	Valid 10-digit Funding Eligibility Key.
Blank	Where the student has not been provided with this key by the Department.



# Funding Source Identifier - National

### **Element description**

A code that uniquely identifies the predominant national source of funding for the delivery of a Subject Enrolment.

### File

Training Activity (NAT00120)

### Purpose

To analyse VET activity by source of funding.

### **Business rules**

Specific:

- '11 Commonwealth and State general purpose recurrent' is funding provided under the National Agreement on Skills and Workforce Development (NASWD) or succeeding agreement for general and recurrent purposes; or funding provided for recurrent purposes by the state or territory training authority.
- '13 Commonwealth specific funding program' is funding provided by the Commonwealth to provide training for a specific purpose or initiative.

Funding may come from a Commonwealth department other than the Department of Jobs, Skills, Industry and Region, for example, job search incentives on training provided by Centrelink or health training initiatives funded by the Commonwealth. Programs can be administered by state and territory training authorities or by a direct contract with the Commonwealth.

**Note:** selecting *Funding Source Identifier - National* '13' will require a subsequent entry in the data element *Specific Funding Identifier*. The *Specific Funding Identifier* reference list is available from the NCVER website.

- '15 State specific funding program' is funding provided by state or territory governments to provide training for specific purposes.
- '20 Domestic client other revenue' is revenue provided by or for a student to undertake education and training, whose funding source does not come from categories '11', '13' or '15' and whose citizenship status is Australian, New Zealand or permanent resident.

Examples for revenue provided for a student include enterprise/employers or industry training their own staff, a training organisation providing free training to selected students, or a charity providing scholarships.

- '31 International onshore client other revenue' is revenue provided by or for an international client who temporarily resides in Australia, holding a student visa or temporary residency, to undertake education and training and whose funding source does not come from any of the other funding categories.
- '32 International offshore client other revenue' is revenue provided by or for an international client who resides in an overseas country while undertaking education and training and whose funding source does not come from any of the other funding categories.
- '80 Revenue earned from another training organisation (TAFE use only)' is revenue earned by a TAFE that is
  delivering training which receives funding from another registered training organisation in terms of subcontracting,
  auspicing, partnership arrangements or similar arrangements. The TAFE delivering the training does not issue the
  statement of attainment. This activity needs to be submitted only when required for state training authority
  submissions.





# Funding Source Identifier - National (continued)

### **Business rules (cont.)**

**Note on VET Student Loans:** VET student loans are not considered to be a type of funding source for AVETMISS purposes. This is because they are loans to cover some of the fees, not a final source of funding, and the actual *Funding Source Identifier - National* will still be one of the existing classification values. For example - a client receiving a VET student loan may be using the loan to pay for all their own training (reported as '20 - Domestic client - other revenue' or the predominant source of funding for their training may still be via a Commonwealth and State general purpose recurrent program (reported as '11 - Commonwealth and State general purpose recurrent').

The only classification values that cannot apply in this scenario '31 - International onshore client - other revenue' and '32 - International offshore client - other revenue', as international students are not eligible for VET student loans.

### This field must not be blank.

### **Field format**

Value	Description
Length	2
Туре	Numeric
Justification	None
Fill character	None

Value	Description
11	Commonwealth and State general purpose recurrent.
13	Commonwealth specific funding programs.
15	State specific funding programs.
20	Domestic client - other revenue.
31	International onshore client - other revenue.
32	International offshore client - other revenue.
80	Revenue earned from another training organisation (TAFE use only).





# Funding Source Identifier - State Training Authority

### **Element description**

A code that uniquely identifies the state source of funding for the Subject Enrolment.

### File

Training Activity (NAT00120)

### Purpose

To facilitate analysis of VET activity by the purpose of state funding.

### **Business rules**

### General:

Each Subject enrolment must be associated with one Funding Source Identifier - State Training Authority code.

Once a *Funding Source Identifier - State Training Authority* has been reported correctly, it must remain constant and be reported consistently for the duration of the Program Enrolment.

For funding codes applicable to government subsidised program commencements in 2022 under *Skills First* please refer to the Funding Source Identifier - STA Supplement which can be accessed on SVTS or the <u>Departments website</u>.

### Specific:

For a given student's enrolment in each instance of a program (same Client Id, Program Identifier and Program Commencement Date) under Skills First, all subjects/units of competency that make up that Program Enrolment must have the same Funding Source Identifier - State Training Authority.

This field must not be blank.

### Field format

Value	Description
Length	3
Туре	Alphanumeric
Justification	Left
Fill character	Space

### Field value

Refer to Funding Source Identifier - STA Supplement which can be accessed on SVTS or the Departments website.



### Gender

### **Element description**

A student's self-assessed flag that identifies the gender of a student.

### File

Client (NAT00080)

### Purpose

To assist with the analysis of student demographic characteristics.

### **Business rules**

### General:

The training organisation normally collects this information via a standard question on the student's enrolment form. For more information, go to <u>Appendix 1: Standard enrolment questions</u>.

*Specific:* The value must be in upper case.

This field must not be blank.

### **Field format**

Value	Description
Length	1
Туре	Alphanumeric
Justification	None
Fill character	None

Value	Description
F	Female.
Μ	Male.
X	Indeterminate/Intersex/Unspecified.
@	Not stated - question asked of the student but no answer provided.





# Highest School Level Completed Identifier

### **Element description**

A code that identifies the highest level of school that a student has successfully completed.

### File

Client (NAT00080)

### Purpose

To enable analysis of access and entry to VET by students with different educational backgrounds.

### **Business rules**

### General:

This information is normally collected by the training organisation via a standard question on the student's enrolment form. For more information, go to <u>Appendix 1: Standard enrolment questions</u>.

Where a student is still at school, the *Highest School Level Completed Identifier* field refers to the highest level that has been completed, not the level currently being undertaken - these students should have the *At School Flag* in the Client (NAT00080) file set to Y.

### Specific:

If *Highest School Level Completed Identifier* is reported as '02 - Did not go to school', ensure that the *At School Flag* is set to 'N'.

Where a student previously attended a special school and their highest year level was "Ungraded", report *Highest School Level Completed Identifier* as '08 - Year 8 or below'.



# Highest School Level Completed Identifier (continued)

### This field must not be blank.

### Field format

Value	Description
Length	2
Туре	Alphanumeric
Justification	None
Fill character	None

Value	Description
02	Did not go to school.
08	Year 8 or below.
09	Completed year 9 or equivalent.
10	Completed year 10.
11	Completed year 11.
12	Completed year 12.
@@	Not stated - question asked of the student but no answer provided.





### Hours Attended

### **Element description**

A value that identifies the hours attended by a student who withdraws/discontinues from a Subject without completing all training in that Subject. It is comprised of only the hours of supervised training and assessment prior to withdrawal, or the subject being superseded.

### File

Training Activity (NAT00120)

### Purpose

To quantify hours associated with incomplete training due to withdrawal/discontinuation.

### **Business rules**

### General:

Provision of the hours attended relating to a student's withdrawal from a Subject or when a Subject is reported as being superseded but not complete and continuing under the new Subject Identifier, is mandatory for all providers. Training providers determine the method for calculating the hours attended.

When a student withdraws or the subject is superseded, the hours attended must be reported, but the full scheduled hours should <u>continue</u> to be reported in the relevant field.

In both these instances, the Activity End Date must be updated to match the date of withdrawal or subject being superseded. See the Glossary (<u>Withdrawn/discontinued enrolments</u>) for information on the correct combination of fields and values for withdrawn/discontinued students.

### Specific:

There are three instances when Hours Attended must be reported (not null), these are;

- where a student has withdrawn/discontinued (Outcome Identifier National code 40 or 82), or,
- where a subject is superseded and continuing under the new Subject Identifier (Outcome Identifier National code 61), or,
- where the subject is incomplete due to RTO closure (Outcome Identifier National code 41)

For all other Outcome Identifier - National values, it must be blank.

Hours Attended must not exceed the Scheduled Hours for the Subject.



# Hours Attended (continued)

This field may be blank subject to rules above.

### **Field format**

Value	Description
Length	4
Туре	Numeric (Integer)
Justification	Right
Fill character	Zero

Value	Description
Number	This element is mandatory for all withdrawn/discontinued enrolments for all training providers submitting data to SVTS





# Indigenous Status Identifier

### **Element description**

A code that indicates a student who self-identifies as being of Australian Aboriginal or Torres Strait Islander descent.

### File

Client (NAT00080)

### Purpose

To provide information on the VET participation of Aboriginal/Torres Strait Islanders.

### **Business rules**

### General:

The *Indigenous Status Identifier* is intended as a self-assessment response by the student and must not be determined by the training organisation.

The classification is based on the Australian Bureau of Statistics, Standards on Cultural and Language Diversity (ABS Release 22/2/2022).

The training organisation normally collects information about a student's Indigenous status via a standard question on the enrolment form. For more information, go to <u>Appendix 1: Standard enrolment questions</u>.

### This field must not be blank.

### **Field format**

Value	Description
Length	1
Туре	Alphanumeric
Justification	None
Fill character	None

Value	Description
1	Yes, Aboriginal.
2	Yes, Torres Strait Islander.
3	Yes, Aboriginal AND Torres Strait Islander.
4	No, neither Aboriginal nor Torres Strait Islander.
@	Not stated - question asked of the student but no answer provided.



# Industry Code (ANZSIC)

### **Business rules**

This field must be blank.



### **Issued Flag**

### **Element description**

A flag that indicates whether a student has been issued with a recognised credential for the successful completion of a recognised Qualification, Program or Skill Set.

### File

Program Completed (NAT00130)

### Purpose

To acknowledge that a completed qualification has been issued.

### **Business rules**

### General:

When training has not yet completed (i.e., the Program Enrolment includes Subject Enrolments with end dates in the future) this field should be reported as N.

A credential issued is either a certificate or statement of attainment. As per the Student Identifier Act 2014, a registered training organisation must not issue a VET qualification or VET statement of attainment (within the meaning of the National Vocational Education and Training Regulator Act) without collecting and verifying a *Unique Student Identifier*, unless that student has an exemption.

### Specific:

Where the training organisation has issued the acknowledgment that a student has completed the requirements of a recognised qualification, the *Issued Flag* must be Y.

If the Issued Flag is Y, then Parchment Date and Parchment Number must not be blank.

Where the training organisation has not issued the acknowledgment that a student has completed the requirements of a recognised qualification, the *Issued Flag* must be N.

### This field must not be blank.

### Field format

Value	Description
Length	1
Туре	Alphanumeric
Justification	None
Fill character	None

Value	Description
Y	Qualification acknowledgment issued.
N	Qualification acknowledgment not issued.



# Labour Force Status Identifier

### **Element description**

A code that describes a student's employment status.

# File

Client (NAT00080)

# Purpose

To provide information on VET participation by students' declared employment status.

## **Business rules**

### General:

The training organisation normally collects this information via a standard question on the student's enrolment form. For more information, go to <u>Appendix 1: Standard enrolment questions</u>.

It should reflect the student's employment status at the time of their most recent enrolment.

For employment such as casual, seasonal, contract and shift work, use the current number of hours worked per week to determine whether full time (35 hours or more per week) or part-time employed (less than 35 hours per week).

### This field must not be blank.

# **Field format**

Value	Description
Length	2
Туре	Alphanumeric
Justification	None
Fill character	None

Value	Description
01	Full-time employee.
02	Part-time employee.
03	Self-employed - not employing others.
04	Self-employed - employing others.
05	Employed - unpaid worker in a family business.
06	Unemployed - seeking full time work.
07	Unemployed - seeking part-time work.
08	Not employed - not seeking employment.
@@	Not stated - question asked of the student but no answer provided.





# Language Identifier

### **Element description**

A code that uniquely identifies the student's main language other than English spoken at home.

# File

Client (NAT00080)

## Purpose

To provide information to support the demographic analysis of VET participation.

## **Business rules**

### General:

The training organisation normally collects this information via a standard question on the student's enrolment form. For more information, go to <u>Appendix 1: Standard enrolment questions</u>.

The language specified by a student must be matched with a valid 4-digit code as specified in the Australian Standard Classification of Languages (Australian Bureau of Statistics).

### Specific:

If the main language spoken at home is:

- inadequately described, the Language Identifier must be 0000.
- not stated, fill the Language Identifier field with @@@@.

Where a student indicates a sign language as their main language 0001 - non-verbal must not be used and one of the following codes must be used:

- 9700 Sign Language,
- 9701 Auslan,
- 9702 Makaton, or
- 9799 Sign Language, not elsewhere classified



# Language Identifier (continued)

## This field must not be blank.

# Field format

Value	Description
Length	4
Туре	Alphanumeric
Justification	None
Fill character	None

Value	Description
0000	Inadequately described.
0001	Non-verbal.
1000-9999	Valid 4-digit Australian Standard Classification of Languages code.
@@@@	Not stated - question asked of the student but no answer provided.





# Name for Encryption

### **Element description**

A field that contains the student's full name.

# File

Client (NAT00080)

# Purpose

The student's name is provided and encrypted by the Department to assure the anonymity of individual students while still allowing matching of students across RTOs and across years for research purposes including longitudinal studies of participation in VET.

### **Business rule**

General:

To ensure privacy and confidentiality, this field is encrypted by a non-reversible encryption process during software validation by the State Training Authority prior to provision to the National VET Provider Collection.

Name for Encryption must contain the full legal name (given names and family name) of the student.

Specific:

It is important that the *Name for encryption* (*Client first name* and *Client family name*) is spelled correctly, contains the full name of the client, and does not include initials or a title.

The *Name for encryption* must be recorded in the following order: *Client family name* (maximum 40 characters) (comma) (space) Client first given name (space) followed by the *Client's second given name* if provided (maximum 40 characters).

While the AVETMISS data element definitions specify field lengths of 40 characters for both the client's name fields, other systems, such as those used to obtain or verify a USI, may need more characters for *Client first given name* or *Client family name* to capture a client's full name resulting in longer field lengths in your student management system. For AVETMISS reporting purposes, these fields must be restricted to 40 characters.

Where the full *Name for encryption*, including commas and spaces exceeds 60 characters, you will need to enter the full name in the order above and truncate to 60 characters.

Name for encryption must contain valid characters. Valid characters are:

- A-Z
- a-z
- hyphen
- apostrophe
- Comma
- Spaces
- Full stop (no consecutive full stops, a full stop must follow immediately from a character)

This field must not be blank.



Jobs, Skills, Industry and Regions

# Name for Encryption (continued)

# Field format

Value	Description
Length	60
Туре	Alphanumeric
Justification	Left
Fill character	Space

Value	Description	
Text	Type the student's full name using the following format: Surname (comma) (space) - (max 40 characters)	
	First given name (space) Second given name - (max 40 characters between First given name and Second given name)	
	For example: Jones, David Andrew	



# **Nominal Hours**

## **Element description**

The nominal anticipated hours of supervised learning or training deemed necessary to adequately present and assess the educational material associated with the delivery of training.

# Files

Program (NAT00030)

Subject (NAT00060)

## Purpose

To allow analysis of training delivery that requires supervision.

## **Business rules**

### General:

The value of *Nominal Hours* should not include any prerequisites for the program or subject that have previously been achieved. *Nominal Hours* are allocated assuming a typical classroom-based delivery and assessment strategy and do not include hours associated with non-supervised work experience, field work, work placement or private study. In instances where a program or subject consists entirely of one or more of these components, the *Nominal Hours* value must be '0000'.

Nominal Hours for qualifications are found on the Victorian Purchasing Guide.

Nationally agreed hours for units of competency and accredited units (only those accredited units listed on the National Training Register <u>TGA</u>) are found on the <u>NCVER Portal</u>.

### Specific:

Where a curriculum document shows:

- fractional hours, round the value to the nearest whole number of hours; round exact half-hours to the nearest odd number
- a range of hours, ensure the value is the midpoint of the range.

Nominal Hours must be between 0 and 9999.

### This field must not be blank.

# **Field format**

Value	Description
Length	4
Туре	Numeric
Justification	Right
Fill character	Zero

Value	Description
0000-9999	Value that nominally represents anticipated hours of supervised training for a program or subject.





# Outcome Identifier - National

### **Element description**

A code that uniquely identifies the result or outcome of a student's participation in a Subject enrolment.

## File

Training Activity (NAT00120)

# Purpose

To measure output and activity in the VET system.

### **Business rules**

Assessed:

### Competency Achieved/Pass (Code 20)

The student has been assessed and satisfies all requirements of the Subject.

### Competency Achieved/Pass as determined via Gap Training and Assessment (Code 25)

Like Outcome 20, the student has been assessed and satisfies all the requirements for the Subject, however competency has been recognised via Gap Training and Assessment.

Gap Training and Assessment is where the training organisation has identified a student's existing skills and supplemented those skills with a lessor amount of training than that required for the delivery of the Subject to a learner with no prior skills.

### Competency Not Achieved/Fail (Code 30)

The student has attempted all the requirements for the assessment and has been assessed as not competent or has not satisfying one or more of the requirements for the Subject.

For example: If a student attempted ten of ten required assessments and was assessed as not competent in one or more of the assessments. If a student had only attempted nine of the ten assessments, this code would not be used as the client must attempt all the assessments in order to be assessed and reported as 'Competency not achieved/fail' code.

### Withdrawn/discontinued (Code 40)

Withdrawn/discontinued is reported for a student who has engaged in some training and assessment and has:

- notified the training organisation that they don't intend to complete the training (official withdrawal), or
- stopped participating in training without notifying the training organisation.

Note: The withdrawn code applies if the student has not attempted all assessment requirements for the subject. For all withdrawn/discontinued subjects, report the *Hours Attended* prior to withdrawal.

- Report a zero or null Hours Attended for subjects that are withdrawn/discontinued with no attendance.
- You must use code 40 for withdrawn/discontinued from any unit of competency or Subject Enrolment for which
  payment is being claimed from the Department.

You must amend the Activity End Date of the withdrawn/discontinued subject to match the date of withdrawal. The date of withdrawal is either:

- the date of official withdrawal (as noted in the student file or on an internal withdrawal form)
- in the case of no official withdrawal, the date the training provider has decided the student has withdrawn.

Students can return to their training following a withdrawal. For instructions on reporting a student's return to training refer to Attachment 1 of the <u>Guide to withdrawals</u>



## **Business rules (cont.)**

### Incomplete due to RTO Closure (Code 41)

Incomplete due to RTO closure is reported when the training organisation ceases operations while training activity is still in progress. Outcome '41 - incomplete due to RTO Closure' should be reported rather than outcome '40 - Withdrawn/discontinued' or outcome '70 - Continuing enrolment' to ensure that the client's *Unique Student Identifier* transcript displays a final outcome indicating that the inability to complete the training activity was due to circumstances beyond the client's control.

Wherever possible, the *Hours Attended* should be reported against subjects that would otherwise still be in progress if it were not for the RTO closure.

Examples of who may report Outcome Identifier - National 41:

- Training organisations (for all incomplete activity) when they know that their organisation is ceasing operations before the training activity can be completed.
- State and territory authorities for incomplete activity received from training organisation that have closed.

### Recognition of Prior Learning (RPL) (Codes 50, 51, 52)

Recognition of prior learning (RPL) means an assessment process that assesses the competency of an individual that may have been acquired through formal, non-formal (such as previously unrecognised skills and knowledge), or informal learning. This process determines the extent to which an individual has achieved the required learning outcomes, competency outcomes, or standards for entry into, and/or partial or total completion of a program of study.

For national reporting, RPL and RCC do not include any additional training at the unit of competency or subject level: they are assessment-only activities.

If a unit of competency or subject has any training activity associated with it, codes 50, 51 or 52 must not be used.

• Recognition of Prior Learning assessment started and result not yet available (Code 50)

The student is in the process of being assessed for recognition of prior learning, but no result is yet available. This code will be valid for final reporting for a collection year only if the *Activity End Date* is in a future year. Also refer to information on continuing enrolments and *Outcome Identifier - National* code 70 below.

• Recognition of Prior Learning granted (Code 51)

The student has been assessed and recognition of prior learning has been granted.

• Recognition of Prior Learning not granted (Code 52)

The student has been assessed and recognition of prior learning has not been granted.

#### Recognition of Current Competency (Codes 53 and 54)

- RCC applies if a student has successfully completed the requirements previously for a Subject and is now required to be reassessed.
- Only report Subjects being recognised through Recognition of Current Competency (RCC) arrangements in the collection year in which the RCC recognition is finalised.
- If a Subject has any training activity associated with it, codes 53 or 54 must not be used.



## **Business rules (cont.)**

### Credit Transfer/national recognition (Code 60)

- Credit transfer is training credit for a Subject previously completed by a student and includes granted application for mutual recognition. Credit transfer and a granted application for mutual recognition are essentially administrative processes but can only be reported once the first subject with training activity has commenced.
- These are not formal enrolments in the normal sense, because they involve neither delivery nor assessment of the student's knowledge. However, credit transfers need to be recorded and reported, firstly to exempt the student from the need to enrol in the subject, and secondly for the purposes of provider and systems calculation of qualification eligibility.

Upon application by the student, the provider consults curriculum documents, or official lists to determine the extent to which the student's previously achieved program or subject is equivalent to the required learning outcomes, competency outcomes, or standards in a qualification they are now undertaking.

Only report units of competency or subjects being recognised under Credit Transfer arrangements in the collection year in which the Credit Transfer recognition is finalised.

#### Superseded subject (Code 61)

Superseded subject is used when training activity started in a Subject but was not completed when superseded by another Subject (where the final outcome is recorded).

- This outcome must not be selected for the superseded Subject until training activity has commenced in the replacement Subject.
- The corresponding *Program Identifier* field should be populated with the original Subject's *Program Identifier* unless the superseding Subject is being reported within a superseded Program in which case the superseded *Program Identifier* should be used.
- Activity listed with this code in an AVETMISS data submission will not be populated on Unique Student Identifier transcripts.

Where a provider chooses to report *Outcome Identifier - National* '61 - Superseded Subject' they need to report the *Hours Attended* and update *Activity End Date* to the date they will transition into the superseding subject.

The superseding subject is reported with a new Activity Start Date, Scheduled Hours are reduced by the Hours Attended in superseded subject and when completed, will be reported with a valid final outcome.

### Not yet Assessed

### **Continuing Enrolments (Code 70)**

This code is used when the student has engaged in learning activity but has not completed all the training and assessment criteria by the end of the collection period, therefore the training activity is still in progress. Training activity reported with this code must be reported with a valid final outcome within 90 days of the *Activity End Date* (Reject 27).

The enrolment retains the original Activity Start Date until the subject is finalised and resulted.

While it is generally expected that training activity reported with this code will have an *Activity End Date* after the collection period end date, there is some leniency for activity for interim collection points (i.e., fortnightly, monthly, or quarterly reporting) where *Activity End Date* is in the current collection year.

### Waiting employer signoff (Code 79)

This code is used for enrolments where the student has completed the supervised training and/or assessment component of the training at an RTO and is now awaiting employer signoff to be deemed competent.

Note: this value is expected for apprenticeships but can be used for other enrolment types where the student is waiting for employer signoff.



# **Business rules (cont.)**

#### Non assessable

A non-assessable enrolment is reported when an enrolment in a program is designed so that the student is not required to undertake an assessment, or the student has elected by agreement with the training organisation at enrolment not to be assessed.

Outcome Identifier - National can only be one of the following for non-assessable enrolments:

#### Non-assessable enrolment - satisfactorily completed (Code 81)

The student has completed the program of study in a way that satisfies the requirements of the training organisation.

#### Non-assessable enrolment - withdrawn or not satisfactorily completed (Code 82)

The student has not completed the program of study in a way that satisfies the requirements of the training organisation, or the student has withdrawn after engaging in the program's activities.

For both accredited and pre-accredited training, when a student withdraws from a non-assessable subject, the training provider must report the number of hours the student attended prior to withdrawal in the *Hours Attended* field.

For pre-accredited training delivery, if the student didn't satisfy the requirements of the training organisation after attending some training, the training provider only reports the *Outcome Identifier – National* value of 82 and does not report anything for the *Hours Attended* field.

#### Not yet started - (Code 85)

This is a preliminary outcome code that may be used when the client has enrolled in a subject but has not yet commenced activity.

It is not compulsory for 'Not yet started' activity to be included in an AVETMISS data submission but is available for use to accommodate some student management system requirements.

Activity listed with this code in an AVETMISS data submission will not be included on Unique Student Identifier transcripts and not included in any national reports from NCVER.

#### General:

The full *Scheduled Hours* must be reported for all enrolments, including continuing enrolments, each time that the enrolment is included in a statistical submission.

Refer to the Field Value table for valid Outcome codes and when they can be used.

#### Specific:

Note: From 1 January 2017 '70 - Continuing Enrolments' replaces code '90 - Not yet available at interim collection'.

Neither code 70, 79 nor code 50 are valid for enrolments where the *Activity End Date* is 90 or more days prior to the latest upload date.

Neither code 70, 79, 85 nor code 50 are valid for enrolments in the final upload for a collection year where the *Activity End Date* is inside the same collection year.

Continuing enrolments that are being assessed under RPL arrangements are to be reported with *Outcome Identifier* - *National* code '50 - Recognition of Prior Learning assessment started and result not yet available' until the end of the collection period in which they are assessed, after which they are generally reported as either:

- 51 Recognition of Prior Learning granted
- 52 Recognition of Prior Learning not granted

Code 82 may only be used for withdrawals from units of competency/subjects that are NOT being claimed for funding from the Department, unless the subject is a non-assessed LNSUPPORT subject. If funding is claimed, code 40 must be used for the withdrawal and the *Hours Attended* prior to withdrawal must be reported.

This field must not be blank.

Page | 118

# **Field format**

Value	Description
Length	2
Туре	Numeric
Justification	None
Fill character	None

Assessed		
Value	Description	Valid in final upload for collection year?
20	Competency achieved/pass.	Yes
25	Competency achieved/pass as determined via Gap Training and Assessment.	Yes
30	Competency not achieved/fail.	Yes
40	Withdrawn/discontinued.	Yes
41	Incomplete due to RTO closure.	Yes
50	Recognition of Prior Learning - assessment started and result not yet available.	Yes (Only if Activity End Date is in a future year).
51	Recognition of Prior Learning - granted.	Yes
52	Recognition of Prior Learning - not granted.	Yes
53	Recognition of Current Competency - granted.	Yes
54	Recognition of Current Competency - not granted.	Yes
60	Credit transfer/national recognition.	Yes
61	Superseded subject.	Yes



# Field value (cont.)

Value	Description	Valid in final upload for collection year?
70	Continuing enrolments.	Yes
		(Only if Activity End Date is in a future year).
79	Waiting employer signoff.	Yes
		(Only if Activity End Date is in a future year).

Non-assessable		
Value	Description	Valid in final upload for collection year?
81	Non-assessable enrolment - Satisfactorily completed.	Yes
82	Non-assessable enrolment - Withdrawn or not satisfactorily completed.	Yes
85	Not yet started.	No



# **Element description**

A code internal to the training provider that uniquely identifies a type of result or outcome that a student achieves in a Subject.

# File

Training Activity (NAT00120)

### Purpose

This field facilitates the mapping of Training Organisations' marking/result schemes to Outcome Identifier - National codes.

## **Business rules**

### General:

The training organisation is required to classify each Subject Enrolment according to the outcome achievement specified for a student within the organisation.

This field may be blank.

## Field format

Value	Description
Length	3
Туре	Alphanumeric
Justification	Left
Fill character	Space

Value	Description
Text	Local code



# Parchment Issue Date

# **Element description**

Parchment Issue Date contains the date a parchment (certificate for a qualification or course) was issued for the completion of a program by a student.

# File

Program Completed (NAT00130)

## Purpose

Parchment Issue Date is used to record the date a parchment is issued and provide statistics on the length of study and how many students are completing the programs they enrol in.

### **Business rules**

### General:

When a parchment is issued to a student for the completion of a program this should be the date entered on the parchment (the creation date) not the application date or the graduation date.

### Specific:

- Parchment Issue Date should not be before Date Program Completed.
- Parchment Issue Date cannot be blank if Parchment Number is not blank.
- When Parchment Issue Date is blank, Issue Flag should be N.

### This field may be blank subject to rule above.

# **Field format**

Value	Description
Length	8
Туре	Date
Justification	None
Fill character	None

Value	Description
Date	A valid date.



# Parchment Number

## **Element description**

Parchment Number contains the recorded number on a certificate which is issued for the completion of a program by a student.

## File

Program Completed (NAT00130)

## Purpose

Parchment Number is used to record the parchment that has been issued to the student for the completion of a program.

### **Business rules**

### General:

When a parchment is issued to a student for the completion of a program this should be the number on the parchment used to keep a record of the issue.

### Specific:

• Parchment Number cannot be blank if Parchment Issue Date is not blank.

This field may be blank subject to rule above.

## **Field format**

Value	Description
Length	25
Туре	Alphanumeric
Justification	Left
Fill character	Space

Value	Description
Alphanumeric	Parchment number





# Postcode

# **Element description**

An Australia Post postcode associated with a physical location or mailing address.

# Files

Training Organisation (NAT00010)

Training Organisation Delivery Location (NAT00020)

Client (NAT00080)

Client Contact Details (NAT00085)

## Purpose

To provide mailing address details and information to support geographic analysis of VET delivery.

### **Business rules**

#### General:

Refer to the <u>Websites</u> section for the Australia Post web site and additional information about the Postal Address File (PAF).

The postcode must be a 4-digit Australia Post postcode that is valid during the collection year.

### Specific:

### Training Organisation (NAT00010) file

The postcode should represent the organisation's physical location and must not be the postcode of a post office box address.

This field must not be blank.

### Training Organisation Delivery Location (NAT00020) file

Where delivery occurs throughout Victoria or does not occur at a physical location (such as online or by distance education), enter the postcode of where the training is being coordinated. This will generally be the RTO address details.

The Address Street Name, Address Street Number and postcode combination once assigned to a unique Training Organisation Delivery Location Identifier, must remain the same. Address details cannot change for the same Training Organisation Delivery Location Identifier. The RTO is required to assign a new Training Organisation Delivery Location Identifier.

The postcode must not be the postcode of a post office box address. The postcode should represent the physical location at which training is delivered.

If delivery occurs at an overseas location, the code OSPC must be used.

This field must not be blank.



# Postcode (continued)

### **Business rules (cont.)**

### Client (NAT00080) file

The postcode must not be the Australia Post postcode of a post office box address. The postcode should represent the student's usual physical residential location, rather than a mailing address. See <u>glossary definition of usual residence</u>.

If a valid residential postcode is not available, the *Postcode* field must be reported as either:

- @@@@ if no postcode is provided
- OSPC for an overseas location or address.

If the State Identifier is '99 - Overseas but not an Australian Territory or DEPENDENCY', the postcode must be 'OSPC'.

*Postcode* must be 'OSPC - Overseas address location' for international students, irrespective of the postcode used in the overseas address or the student's temporary address in Australia.

If *Postcode* is 'OSPC - Overseas address location', the National Source Identifier - National must be '32 - International offshore client - other revenue' or '31 - International onshore client - other revenue'.

The combination of the *Postcode* field and the information in the *Address - Suburb, Locality or Town* field must match the Australia Post listing, if not reporting 'OSPC' or '@@@@'.

This field must not be blank.

### Client Contact Details (NAT00085) file

As the postcode required for this file is part of a mailing address, the postcode for a post office box number is acceptable.

If a valid postcode is not available, the Postcode field must be reported as either:

- @@@@ if no postcode is provided
- OSPC for an overseas location or address.

If the State Identifier is '99 - Overseas but not an Australian Territory or Dependency' the postcode must be 'OSPC'.

This field must not be blank.





# Field format

Value	Description
Length	4
Туре	Alphanumeric
Justification	None
Fill character	None

Value	Description	Valid for
0001-9999	A 4-digit Australia Post postcode that is valid during the collection year. It	(NAT00010)
	must not be the postcode for a post office box number.	(NAT00020)
		(NAT00080)
		(NAT00085)
@@@@	Postcode not provided.	(NAT00080)
		(NAT00085)
OSPC	Overseas address.	(NAT00020)
		(NAT00080)
		(NAT00085)



# Predominant Delivery Mode

### **Element description**

Predominant Delivery Mode identifies which of the modes available in combination in the Delivery Mode Identifier field is the largest or only component of delivery for a subject enrolment.

# File

Training Activity (NAT00120)

## Purpose

To provide additional information for analysing delivery modes reported in the Delivery Mode Identifier data element.

### **Business rules**

### Specific:

Predominant Delivery Mode must be a valid value.

Delivery Mode Identifier identifies whether a subject comprises internal, external or workplace-based delivery - or a combination of these modes.

Predominant Delivery Mode must align with one of the sub-field values identified in Delivery Mode Identifier.

Predominant Delivery Mode 'I - Internal delivery' indicates that internal delivery is specified as one of the values in the Delivery Mode Identifier data element and is the largest or only component.

Predominant Delivery Mode 'E - External delivery' indicates that external delivery is specified as one of the values in the Delivery Mode Identifier data element and is the largest or only component.

Predominant Delivery Mode 'W - Workplace-based delivery' indicates that workplace-based delivery is specified as one of the values in the Delivery Mode Identifier data element and is the largest or only component.

*Predominant Delivery Mode* 'N - Not applicable' indicates recognition of prior learning or credit transfer and reported as 'NNN' in the *Delivery Mode Identifier* data element.

Predominant Delivery Mode is based on delivery mode details reported in Delivery Mode Identifier. Where the training organisation indicates in Delivery Mode Identifier that there is more than one delivery mode, the mode which has the largest component of delivery should be applied as the Predominant Delivery Mode.

Where the training organisation indicates in *Delivery Mode Identifier* that an enrolment has only one delivery mode, that mode should be applied as the *Predominant Delivery Mode*.

Where the training organisation indicates in *Delivery Mode Identifier* that there is no delivery mode, as is the case with recognition of prior learning or credit transfer, the value 'N - Not applicable' should be applied as the *Predominant Delivery Mode*.

This field must not be blank.



# Predominant Delivery Mode (continued)

# Field format

Value	Description
Length	1
Туре	Alphanumeric
Justification	None
Fill character	None

Value	Description
E	External delivery.
1	Internal delivery.
W	Workplace-based delivery.
N	Not applicable - recognition of prior learning/credit transfer.

# Prior Educational Achievement Flag

### **Element description**

A flag to indicate whether a student has completed one or more types of post-secondary school qualifications before the current VET enrolment.

## File

Client (NAT00080)

## Purpose

To provide information to support the analysis of VET participation.

### **Business rules**

### General:

Prior educational achievement details are normally collected from students via a standard question on the enrolment form. For more information, go to <u>Appendix 1: Standard enrolment questions.</u>

### Specific:

If a student has indicated that he or she has completed a post-secondary school qualification before the current enrolment, the *Prior Educational Achievement Flag* field must be Y, regardless of whether the specific prior educational achievement category has been identified.

If the *Prior Educational Achievement Flag* is Y, one or more records describing the student's prior educational achievements should be provided in the Client Prior Educational Achievement (NAT00100) file.

If a student has successfully completed a Certificate I, II, III, or IV in the secondary education system, then the *Prior Educational Achievement Flag* will be Y regardless of whether the student is still at school.

This field is mandatory for all enrolments.

This field must not be blank.

# **Field format**

Value	Description
Length	1
Туре	Alphanumeric
Justification	None
Fill character	None

Value	Description
Y	Yes - a prior educational achievement has been completed.
N	No - a prior educational achievement has not been completed.



# Prior Educational Achievement Identifier

# **Element description**

A code that uniquely identifies a level of prior educational achievement successfully completed by a student from the VET or university sectors.

# File

Client Prior Educational Achievement (NAT00100)

## Purpose

To provide information to support the analysis of VET participation.

### **Business rules**

### General:

The training organisation normally collects this information via a standard question on the student's enrolment form. For more information, go to <u>Appendix 1: Standard enrolment questions</u>. A student may have more than one prior educational achievement type.

Senior secondary education (Year 12 or Year 11) and Junior Secondary Education (Year 10) are not considered prior educational qualifications.

### Specific:

If a student:

- identifies that they have completed a prior educational achievement (and the *Prior Educational Achievement Flag* field displays Y) but has not specified the type(s) of educational achievement, the *Prior Educational Achievement Identifier* field must be coded 990 Miscellaneous Education
- completes a Certificate I or Certificate II in **secondary school**, the *Prior Educational Achievement Identifier* field must be 521 or 524.

When a student has a prior education level of Diploma or above, they cannot be enrolled in a government subsidised foundation level program.

This field must not be blank if the Prior Educational Achievement Flag is Y.





# Prior Educational Achievement Identifier (continued)

# Field format

Value	Description
Length	3
Туре	Numeric
Justification	None
Fill character	None

Value	Description
008	Bachelor Degree or Higher Degree level
410	Advanced Diploma or Associate Degree Level
420	Diploma Level
511	Certificate IV
514	Certificate III
521	Certificate II
524	Certificate I
990	Miscellaneous Education





# Prior Educational Achievement Recognition Identifier

### **Element description**

A code that identifies whether the *Prior Education Achievement Identifier* reported is based on an international qualification, Australian equivalence, or an Australian qualification.

## File

Client Prior Educational Achievement (NAT00100)

### Purpose

To provide information to support the analysis of VET participation.

### **Business rules**

### General:

The training organisation normally collects this information via a standard question on the student's enrolment form. For more information, go to <u>Appendix 1: Standard enrolment questions</u>.

When reporting a *Prior Education Achievement Identifier*, it is important to know whether this qualification is an Australian qualification, an Australian equivalent qualification, or an international qualification.

The definition of an Australian equivalent in this context means the student has had their international qualifications assessed by an appropriate Government Authority. In Victoria this authority is the Overseas Qualification Unit (OQU).

### Specific:

The reporting requirements for students who declare that they have international qualifications, are as follows:

### International but mapped to an Australian equivalent qualification:

If a student indicates that their prior education was achieved overseas and that they have gone through the process of having the qualification assessed by the relevant government authority in Australia, then they will need to report 'E - Australian equivalent' next to the prior education achievement identifier which has been assessed as the Australian equivalent.

### International but not mapped to an Australian equivalent qualification:

If the student has an overseas (international) qualification but has not had it assessed, then they report 'I - International' next to the prior education achievement identifier.

### International and an Australian qualification of the same level:

If the student has an international qualification and has an Australian qualification at the same qualification level, then 'A - Australian' must be reported for that qualification level.

### An Australian equivalent and an Australian qualification of the same level:

If the student has an Australian equivalent qualification and has an Australian qualification at the same qualification level, then 'A - Australian' must be reported for that qualification level. Note that this may be on rare occasions, and they would generally be for different fields of study.





# Prior Educational Achievement Recognition Identifier (continued)

## **Business rules (cont.)**

For enrolments commencing on or after 1 January 2015, when a student holds an international qualification but is not sure what the Australian equivalent is, then report 'I - International'. It is not the responsibility of the student or the RTO to guess what the equivalent is.

The priority order of reporting *Prior Educational Achievement Recognition Identifier* if a student has multiple for the same qualification levels is:

- A Australian
- E Australian Equivalent
- I International

This field must not be blank for enrolments commencing on or after 1 January 2015.

This field may be blank subject to rules above.

## **Field format**

Value	Description
Length	1
Туре	Alphanumeric
Justification	None
Fill character	None

Value	Description
A	Australian qualification
E	Australian equivalent
1	International



# Program Commencement Date

### **Element description**

Date the student commenced training activity in a particular program.

## Files

Training Activity (NAT00120)

Program Completed (NAT00130)

## Purpose

To monitor and facilitate payment of government subsidised training delivery and to support fee maintenance arrangements.

### **Business rules**

### General:

The *Program Commencement Date* is a training activity date (not an enrolment or admission date). The date will generally be the date of the first activity for the first subject towards the completion of the program in which the student has enrolled.

A student enrolled in more than one program during a collection year may have a different *Program Commencement Date* for each Program Enrolment.

This field supports the provision of the appropriate funding up to the published maximum hours for each Program Enrolment. Refer to the Glossary for additional information about <u>*Program Commencement Date.*</u>

The *Program Commencement Date* will normally have the same value as the earliest *Activity Start Date* ever reported for a student enrolled in the same program.

### Specific:

The same *Program Commencement Date* must be recorded for each unit of competency/subject undertaken by a given student in each Program Enrolment.

The *Program Commencement Date* must not change from month to month or year to year for a specific Program Enrolment for a specific student who continues to remain enrolled and active in the program under the same funding arrangements.

The Program Commencement Date reported on the Program Completed (NAT00130) file must be:

- the same as the *Program Commencement Date* that was reported for the related enrolment on the Training Activity (NAT00120) file for which a completion is expected, OR
- the same as the *Program Commencement Date* of an earlier enrolment that has already been completed but not yet reported in the Program Completions (NAT00130) file with the year it was completed in.

For government subsidised training, the *Program Commencement Date* must be consistent with the *Purchasing Contract Identifier*, except for superseding enrolments. Please refer to Fact Sheet on reporting Superseded Programs on SVTS for further details.

A *Program Commencement Date* must be provided for all enrolments including 'unit or subject only enrolments' (that is, where a value of 8 - Unit of competency or Subject Enrolment only - has been recorded in the *Commencing Program Identifier* field). For 'unit of competency/subject only enrolments', the *Program Commencement Date* will be the subject's *Activity Start Date*.

This field must not be blank.



# Program Commencement Date (continued)

# Field format

Value	Description
Length	8
Туре	Date
Justification	None
Fill character	None

Value	Description
DDMMYYYY	Valid date.





# Program Enrolment Identifier

## **Element description**

The Program Enrolment Identifier links the Training Activity (NAT00120) and Program Completed (NAT00130) files.

# File

Training Activity (NAT00120)

Program Completed (NAT00130)

# Purpose

To tie attributes of training in a Subject to attributes of the Program that the student is undertaking.

## **Business rules**

#### General:

This identifier should remain unique for the combination of:

- Client Identifier,
- Program Identifier,
- Program Commencement Date, and
- Purchasing Contract Identifier

once uploaded. If any of these values change once a valid record for the same enrolment was previously uploaded with the same Program Enrolment Id an error will trigger.

When reporting a Program Enrolment Identifier for the first time, these critical data elements can change if the month of the Program Commencement Date associated with the enrolment is the same as the current month. If the program commencement date is in a previous month and has been reported incorrectly, you will need to generate a new Program Enrolment Identifier to change it.

#### Specific:

This field may only be blank under the following circumstances:

Training Activity (NAT00120) file - if there is no associated Program that the Subject forms part of (for example a Subject only enrolment).

### **Field format**

Value	Description
Length	50
Туре	Alphanumeric
Justification	Right
Fill character	Space

Value	Description
Text	A unique Program Enrolment Identifier within the Program Completed (NAT00130) file with one or more associated entries on the Training Activity (NAT00120) file



# Program Field of Education Identifier

# **Element description**

A code that uniquely identifies the purpose of learning.

# File

Program (NAT00030)

# Purpose

To identify the main purpose of the Program.

# **Business rules**

### General:

Each Program has a single Program Field of Education Identifier code according to the content of the program of study.

## Specific:

The code must be a valid narrow level (4-digit) field of education code.

All programs developed by a training organisation that have not been registered for accreditation with a state or national accreditation authority must be coded by the training organisation in accordance with Australian Standard Classification of Education (ASCED) ABS Release 22/8/2001.

Use the <u>ABS website</u> for a complete list of available field of education codes with descriptions.

This field must not be blank.

# **Field format**

Value	Description
Length	4
Туре	Numeric
Justification	None
Fill character	None

Value	Description
BBNN	A valid 4-digit narrow level field of education code.



# **Program Identifier**

# **Element description**

A code that uniquely identifies a Program.

# Files

Program (NAT00030)

Training Activity (NAT00120)

Program Completed (NAT00130)

# Purpose

To identify Programs within a training organisation.

## **Business rules**

### General:

The Program Identifier is a code that identifies:

- Program specified in a national training package,
- an otherwise accredited Program, or
- a Skill Set that is specified in a national training package, or
- a training organisation's self-approved/accredited program or skill set.

If the Program is sourced from a training package or is an otherwise accredited Program, the training organisation must provide the code as specified in the curriculum document. Programs are assigned qualification codes during the process of national accreditation and are listed on  $\underline{TGA}$ .

It is recommended that when creating new training organisation program codes, the training organisation use their TOID as the characters prefixing their local *Program Identifier* and that old superseded/obsolete local codes are not reused as new local program identifiers.

When allocating the Program Identifier, the following hierarchy must be observed:

- where the program is specified in a National Training Package, the *Program Identifier* must be the valid national code as specified on the national training register.
- where the program is approved or accredited by the training organisation, the *Program Identifier* must be the training organisation Program code.

**Note:** Programs that are not nationally recognised must not match the *Program Identifier* code for any current or superseded/obsolete nationally recognised program of training listed on TGA. Once reported, the training organisation must use the same *Program Identifier* code every time, and in every collection year, that the training organisation reports that program.

The Program Identifier must not contain spaces.

### Specific:

This field must be blank on the Training Activity (NAT00120) file if the *Subject Identifier* is not delivered as part of a Program Enrolment.



# Program Identifier (continued)

### **Business rules (cont.)**

### This field must not be blank:

- if the unit of competency or subject is part of a qualification or Program Enrolment in the Training Activity (NAT00120) file.
- if *Client Identifier Apprenticeships* and *Training Contract Identifier* are not blank in the Training Activity (NAT00120) file.
- in the Program (NAT00030) or Program Completed (NAT00130) files.
- in the Training Activity (NAT00120) if the *Subject Identifier* is part of a qualification or Program Enrolment and *Commencing Program Identifier* is 3 or 4.

In Victoria, a *Program Identifier* may be provided for 'Unit of competency or Subject Enrolment only' which have *Commencing Program Identifier* code 8.

The *Program Identifier* may be blank if the Subject is not part of a Program Enrolment. The activity must also be reported with a *Commencing Program Identifier* of 8.

**Note:** for all Subject Enrolments reported with *Commencing Program Identifier* code 8, the *Client Identifier - Apprenticeships* and *Training Contract Identifier* must also be blank.

A training package qualification code comprises of AAABCCDD (see below):

Character	Description
AAA	Is three alpha characters identifying the training package
В	Is one numeric character identifying the AQF level
сс	Is two numeric characters identifying the qualification the sequence of this qualification type in the training package.
DD	Is two numeric characters identifying the version as the calendar year in which the qualification was endorsed.

A training package skill set code comprises of AAASSXXXXX (see below):

Character	Description
AAA	Three alpha characters identifying the training package.
SS	Two alpha characters (always SS) identifying program as a skill set.
xxxxx	Five numeric characters applied sequentially to skill sets (i.e., 00001, 00002).

This field may be blank subject to rules above.



# Program Identifier (continued)

# Field format

Value	Description
Length	10
Туре	Alphanumeric
Justification	Left
Fill character	Space

Value	Description
Text	In hierarchical order: national training package qualifications, or training package skill set, or nationally recognised accredited program, or locally developed skill set, or training organisations approved/accredited program code.

# Program Level of Education Identifier

### **Element description**

A code that identifies the level of complexity of the program of study.

This classification is based on the Australian Standard Classification of Education (ASCED), catalogue no. 1272.0, 2001.

### File

Program (NAT00030)

# Purpose

To provide information to support the analysis of VET participation by qualification level.

### **Business rules**

#### General:

The training organisation is required to provide the appropriate code as specified in the curriculum document for each program. Programs are assigned this code during the process of national/state accreditation.

Where the successful completion of a Program does not lead to a recognised qualification, the program must be given the *Qualification Category* Identifier 999 - Education not elsewhere classified.

#### Specific:

If the *Program Recognition Identifier* = '15 - Higher level qualifications' and are accredited by state or territory government accreditation authorities or higher education institutions with self-accrediting authority in line with the Protocols for Higher Education Approval Processes, then the *Program Level of Education Identifier* must be in the range from '211 - Graduate diploma' to '421 - Diploma'.

If the *Program Recognition Identifier* = 14 (Other program, not a national Training Package or a nationally accredited program) then the *Program Level of Education Identifier* must be in the range 611 - 999.

If the *Program Recognition Identifier* = '13 - Nationally recognised skill set, specified in a national training package' or '16 - Locally recognised skill set' then the *Program Level of Education Identifier* must be '991 - Statement of Attainment Not Identifiable by Level'.

### This field must not be blank.

### **Field format**

Value	Description
Length	3
Туре	Numeric
Justification	None
Fill character	None



# Program Level of Education Identifier (continued)

	Graduate Diploma Level
Value	Description
211	Graduate Diploma/Vocational Graduate Diploma
	Graduate Certificate Level
Value	Description
221	Graduate Certificate/Vocational Graduate Certificate
	Bachelor Degree Level
Value	Description
311	Bachelor Degree (Honours)
312	Bachelor Degree (Pass)
	Advanced Diploma and Associate Degree Level
Value	Description
411	Advanced Diploma
413	Associate Degree
	Diploma Level
Value	Description
421	Diploma
	Certificate III & IV Level
Value	Description
511	Certificate IV
514	Certificate III
	Certificate I & II Level
Value	Description
521	Certificate II
524	Certificate I





	Senior Secondary Education
Value	Description
611	Year 12
613	Year 11
	Junior Secondary Education
Value	Description
621	Year 10
	Other Education - Non-award Programs
Value	Description
912	Other Non-award Programs
	Other Education - Miscellaneous Education
Value	Description
991	Statement of Attainment Not Identifiable by Level
992	Bridging and Enabling Programs Not Identifiable by Level
999	Education not elsewhere classified

ment



# **Program Name**

# **Element description**

The full name of a Program.

# File

Program (NAT00030)

# Purpose

Program names provide more detailed information about Programs than is available from the classifications.

## **Business rules**

### General:

Where the *Program Identifier* is a national qualification code, the *Program Name* must be the exact name as specified in a National Training Package. These are listed on <u>TGA</u>.

Where the Program is approved or accredited by the training provider, the training organisation is required to provide a suitable *Program Name* that avoids the Program being mistaken for a nationally accredited Program.

### Specific:

The training organisation is required to provide the appropriate program name for each program.

### This field must not be blank.

# **Field format**

Value	Description
Length	100
Туре	Alphanumeric
Justification	Left
Fill character	Space

Value	Description
Text	In hierarchical order: national training package qualifications, or training package skill set, or nationally recognised accredited program, or locally developed skill set, or training organisations approved/accredited program code.





### **Element description**

A code that uniquely identifies the organisational level of the authority that has granted recognition of a Program.

### File

Program (NAT00030)

### Purpose

To identify the level of recognition given to Programs.

### **Business rules**

#### Specific:

Nationally accredited Programs specified in an endorsed National Training Package must be coded '11 - Nationally accredited qualification'.

Nationally recognised accredited programs endorsed by state or territory recognition authorities, or registered training organisations with delegated authority to self-manage accreditation must be coded '12 - Nationally recognised accredited program'.

Skill Sets endorsed in a training package must be coded '13 - Nationally recognised Skill Set, specified in a national training package'.

Training organisations reporting other locally accredited programs must be coded '14 - Other programs'.

Higher level qualifications that are not nationally recognised and are approved or accredited by the Training Organisation must be coded '15 - Higher-level qualifications', other than training package qualifications or nationally accredited programs. Use where the local program is at Diploma or above, that is, where the *Program Level of Education Identifier* is less or equal to 421.

Skill sets other than those specified in training packages must be coded '16 - Locally recognised skill set'.

This field must not be blank.



## Program Recognition Identifier (continued)

### **Field format**

Value	Description
Length	2
Туре	Numeric
Justification	None
Fill character	None

Value	Description	
	NATIONALLY RECOGNISED TRAINING PROGRAMS	
11	Nationally accredited qualification designed to lead to a qualification specified in a National Training Package.	
12	Nationally recognised accredited program, other than a qualification designed to lead to a qualification specified in a National Training Package.	
13	Nationally recognized skill set specified in a National Training Package.	
	NOT NATIONALLY RECOGNISED	
14	Other programs.	
	OTHER	
15	Higher-level qualifications, other than training package qualifications or nationally recognised accredited programs.	
16	Locally recognized skill set.	



## **Program Status Identifier**

#### **Element description**

Program Status Identifier identifies the status of a program a client is enrolled in.

### File

Program Completion (NAT00130)

### Purpose

Program Status Identifier is used to determine program completion rates.

#### **Business rules**

#### General:

When reporting *Program Status Identifier* values of (25, 30, 40, 41, 42, 50, 70, 85), the *Date Program Completed* must be blank and the *Issued Flag* must be 'N' as these values do not represent a completion.

When the *Program Status Identifier* value is 10 – PROGRAM COMPLETED (ISSUED) the Date Program Completed, Parchment Issue Date, and Parchment Number cannot be blank, and the *Issued Flag* must be 'Y'.

When the *Program Status Identifier* value is 20 – PROGRAM COMPLETED (NOT ISSUED), the *Date Program Completed* must not be blank and the *Issued Flag* must be 'N'.

When the *Program Status Identifier* value is 80 - STREAMED, the *Specialisation Name* must be reported against that enrolment.

#### Specific:

#### 85 - Not yet started

This is a preliminary outcome code that may be used when the client has enrolled in a program but has not yet commenced training.

It is not compulsory for 'Not yet started' activity to be included in an AVETMISS data submission, but the code is available for use to accommodate some student management system or state training authority requirements.

Activity listed with this code in an AVETMISS data submission will not be included on *Unique Student Identifier* transcripts and not included in any national reports from NCVER.

#### 30 - In training

'In training' is used when the client has commenced training in a program, with activity in that program expected to end in a future collection.

Activity with this status is only required to be reported if the client had activity in the program in the collection year.

#### 41 - Withdrawn - Apparent

'Withdrawn - Apparent' is used when a client has stopped their training without fully completing their enrolment but has not officially notified the RTO of their withdrawal. The Client has lost contact with the RTO and the RTO is deciding to withdraw. This code also covers situations where the training has ceased through no fault of the client (i.e., RTO closure).

#### 40 - Withdrawn - Official

'Withdrawn - Official' is used when a client has stopped their training without fully completing their enrolment and has notified the RTO of their withdrawal.

#### 42 - Withdrawn - Deferred

'Withdrawn - Deferred' is used when a client has stopped their training without fully completing their enrolment and has agreed with the RTO that they can defer training to a later date.

TORIA

## Program Status Identifier (continued)

### **Business rules (cont.)**

#### 25 - Student successfully achieved intended outcome

This value is to be used where a student enrols in a program for a reason other than the completion of a full program and successfully meets these goals (for example a predefined set of subjects that result in a locally defined set of skills). If this enrolment also results in a formal awarding of a Skill Set, we expect to see this additional activity reflected in both the Training Activity (NAT00120) file (with credit transfers and any additional training as required) and the Program Completion (NAT00130) file.

#### 50 - Completion of lower level of program

'Completion of lower level of program' is used when a client has withdrawn from the program they were originally enrolled in, having fully completed a lower level of education within the program, i.e., the client was originally enrolled in a Certificate IV but exited having fully completed a Certificate III.

This code must be used with the Program Identifier of the client's original enrolment.

Activity listed with this code in an AVETMISS data submission will not be included on *Unique Student Identifier* transcripts and not counted separately in national reports from NCVER.

#### 70 - Superseded program

'Superseded program' is used when training activity started in a program which has since been superseded, and the client has been transferred into the superseding/replacement program.

This code should not be selected until the training activity has commenced in the superseding/replacement program.

Activity listed with this code in an AVETMISS data submission will not be included on Unique Student Identifier transcripts and not counted separately in national reports from NCVER.

#### 20 - Program completed (not issued)

'Program completed (not issued)' is used when the client has /fully completed the program, but the training organisation has not issued the certificate/statement of attainment to the client. A program is determined to be completed when all requirements for the completion of the program, including on-the-job requirements, have been met. Completions for Australian Qualifications Framework (AQF) qualifications and programs/courses are achieved when the client is eligible for the award to be conferred.

Records reported with this status will be displayed on the Unique Student Identifier (USI) transcript for nationally recognised training.

If a client has completed a program that entitles the client to receive more than one level of education for the program, only the highest level of education conferred for that program should be reported with this code. Lower levels of education within this program may be reported with the code '60 - Nested program'.

#### 10 - Program completed (issued)

'Program completed (issued)' is used when the client has fully completed the program and the training organisation has issued the certificate/statement of attainment to the client. A program is determined to be completed when all requirements for the completion of the program, including on-the-job requirements, have been met. Completions for Australian Qualifications Framework (AQF) qualifications and programs/courses are achieved when the client is eligible for the award to be conferred.

Records reported with this status will be displayed on the Unique Student Identifier (USI) transcript for nationally recognised training.

If a client has completed a program that entitles the client to receive more than one level of education for the program, only the highest level of education conferred for that program should be reported with this code. Lower levels of education within this program may be reported with the code '60 - Nested program'.

## Program Status Identifier (continued)

### 60 - Fully nested program

'Fully nested program' is used when reporting programs that were completed as part of the client's highest program completed, i.e., a client completed a Certificate IV and as part of that has also achieved a Certificate I, II and III. The primary purpose of reporting these records is for clients who wish all levels completed within their program to appear on their USI transcript. It is not compulsory to report these records unless requested by a client or a state or territory training authority.

Activity listed with this code in an AVETMISS data submission will not be counted separately in national reports from NCVER.

#### 80 - Streamed program

'Streamed program' is used when a client has completed a program twice by completing subjects in different specialisations (i.e., CHC52015 Diploma of Community Services may be used for an award in 'Case Management', 'Social Housing' or 'Statutory & forensic child, youth and family welfare').

A *Program Identifier* reported twice as a completion will only be displayed once on the USI transcript within a year of completion.

This field must not be blank.



## Program Status Identifier (continued)

### **Field format**

Value	Description
Length	2
Туре	Numeric
Justification	None
Fill character	None

Value	Description
10	Program completed (issued)
20	Program completed (not issued)
25	Student successfully achieved intended outcome
30	In training
40	Withdrawn - Official
41	Withdrawn - Apparent
42	Withdrawn - Deferred
50	Completion of lower level of program
60	Fully nested program
70	Superseded program
80	Streamed program
85	Not yet started





## Program Supervised Teaching Activity Completion Date

### **Element description**

The date on which a student is scheduled to complete training or the day on which a student completes training.

### File

Program Completion (NAT00130)

### Purpose

This field provides information about patterns of training activity and student participation in training.

### **Business rules**

#### General:

Where a student has not yet completed their Program, this date should be an estimate of the last date upon which they are scheduled to undertake supervised training and assessment.

Where a student has completed or otherwise discontinued their Program Enrolment, this date should reflect the occurrence of that event.

#### Specific:

The Program Supervised Teaching Activity Completion Date:

- must be after the first subject Activity Start Date,
- on Program completion, will be on or before the last subject Activity End Date,
- must not be before the start of the collection period,
- should reflect the date upon which supervised training and assessment activity is scheduled to complete, in line with the student's Training Plan, and
- should exclude assessment activity where the student is not directly participating, such as the time elapsed between the submission and evaluation of written assessments.

This field is required for all Government funded Program Enrolments.

This field may be blank subject to rules above.

#### **Field format**

Value	Description
Length	8
Туре	Date
Justification	None
Fill character	None

Value	Description
DDMMYYYY	A valid date





## Program Unique Supervised Hours

#### **Element description**

The unique hours of supervised training and assessment activity for a Program Enrolment.

### File

Program Completed (NAT00130)

### Purpose

To help determine the intensity of a student's training experience.

#### **Business rules**

#### General:

The *Program Unique Supervised Hours* (PUSH) must always reflect the unique hours of supervised training and assessment that will occur during the Program.

**Note:** this data element differs from the *Nominal Hours* or *Scheduled Hours* in that it must reflect actual time a student is engaged in supervised training and assessment from the student's point of view across the Program, in line with the student's Training Plan.

Where multiple subjects are being delivered in a clustered fashion, the time to deliver all the subjects concurrently should be reported.

For example, if two subjects each of 10 scheduled hours are being delivered as a cluster, only 10 PUSH should be reported as the student would have only attended 10 hours of supervised training, not 20 scheduled hours.

These hours will generally align with the timetabled hours documented in the student's Training Plan. In most circumstances, these hours may also align with the RTOs timetable.

**Note:** All government subsidised enrolments commencing from 1 January 2016 must report the unique supervised hours it takes a student to complete the Program.

#### Specific:

**Supervised:** this means directed, structured learning, where a student has real time access to a trainer and/or assessor, independent of delivery mode.

All face-to-face classroom-based delivery forms part of PUSH.

**Online delivery:** time spent engaging in this delivery is included in PUSH where the online training and/or assessment is structured and provides real time access to a trainer and/or assessor. Time spent undertaking online activity that is provided purely as a resource should not be included.

**Workplace delivery:** Those parts where the student (including Apprenticeships or Traineeships) is at their employer's premises or at a host organisation and is being trained and/or assessed by an RTO trainer/assessor form part of PUSH. Work supervised by the employer or host organisation without an RTO trainer/assessor being involved does not form part of PUSH.

**Assessment:** Time spent by an RTO with the student in undertaking an assessment task whether knowledge based, or practical assessment should be included in PUSH. Time spent correcting an assessment task away from the student should not be included in PUSH.

**Dual Program Enrolments:** When these are being undertaken, it is expected that two separate records will exist on the Program Completions file and the *Program Unique Supervised Hours* will be distinct for each.

The value for *Program Unique Supervised Hours* must be a whole number of hours. Where fractional hours occur, round the value to the nearest whole number of hours. Round exact half-hours to the odd number.

This field must not be blank for government subsidised enrolments commencing from 1 January 2016.

This field may be blank subject to rules above.





## Program Unique Supervised Hours (continued)

### **Field format**

Value	Description
Length	5
Туре	Numeric
Justification	Right
Fill character	Zero

Value	Description
00000-99999	Unique hours of supervised training and assessment that will occur during the Program delivery.





## **Purchasing Contract Identifier**

### **Element description**

A unique identifier or code for the purchasing or funding contract between the State Training Authority and the training provider (Registered Training Organisation - RTO).

### File

Training Activity (NAT00120)

### Purpose

Contract management.

#### **Business rules**

#### General:

The Purchasing Contract Identifier is unique to the RTO.

The Purchasing Contract Identifier must be consistent with the year the student commenced their Program Enrolment.

#### Specific:

Provision of the identifier is mandatory for all training organisations submitting claims for payment through SVTS.

The Purchasing Contract Identifier remains constant for a given Client Identifier, Program Identifier and Program Commencement Date.

The Purchasing Contract Identifier should be left blank for all activity that is not paid through SVTS.

This field should be blank for all Subject Enrolments for which payment is not being claimed through SVTS.

This field may be left blank subject to rules above.

#### **Field format**

Value	Description
Length	12
Туре	Alphanumeric (must be an integer or blank)
Justification	Left
Fill character	Space

Value	Description
Text	This element is mandatory for TAFEs and private RTOs for all enrolments being claimed through SVTS.
Blank	Blank for enrolments for which payment is not being claimed through SVTS. The identifier is not relevant to ACE delivery and should be left blank.



## Purchasing Contract Schedule Identifier

### **Element description**

An identifier used for government funded enrolments allowing training providers the option to exclude subject level enrolments from claim processing or claim confirmation/invoicing.

### File

Training Activity (NAT00120)

### Purpose

Allow training providers who are receiving government subsidises the option to exclude claims from being processed.

#### **Business rules**

#### General:

Training providers will upload data as per the current reporting requirements, however now those training providers claiming government subsidises will have the option to exclude specific claimable enrolments from being processed either overnight or from claim invoicing.

These exclusion values are optional for training providers to use and are a direct interaction with the claims processing functionality. For further details on the use of these identifiers, please refer to the Guide to Claims.

#### Specific:

The EXC value may be used if a training provider wishes to exclude a specific enrolment from being process overnight.

The R38 value may be used when a claim has already been created but a training provider wishes to exclude this claim from being invoiced.

This field may be left blank subject to rules above.

### **Field format**

Value	Description
Length	3
Туре	Alphanumeric
Justification	Left
Fill character	Space

Value	Description
EXC	Exclude from claims processor.
R38	Exclude from claim confirmation/invoicing.
ERA	Exclude from reapportioning. (This value will not be valid for any commencements post 2021).
Blank	When neither of the above values apply.





## **Scheduled Hours**

### **Element description**

The hours of supervised teaching activity (including assessment times) that the provider schedules for a Subject.

### File

Training Activity (NAT00120)

### Purpose

To cater for local variations from the stated nominal hours in measuring VET activity.

#### **Business rules**

#### General:

The Scheduled Hours will usually be the same as the nominal hours specified for a Subject. However, different local circumstances or delivery strategies may result in a variation from the standard nominal hours. Refer to the Glossary for further details on <u>scheduled</u> and <u>nominal</u> hours.

The value for *Scheduled Hours* must be a whole number of hours. Where fractional hours occur, round the value to the nearest whole number of hours. Round exact half-hours to the odd number.

Scheduled Hours should normally be in the range 0000-0400 hours for a Subject Enrolment.

#### Specific:

Hours attributed to fully unsupervised work experience or industry placement must not be included.

If the Outcome Identifier - National field relates to Credit Transfer (Code 60 credit transfer), the Scheduled Hours for this enrolment may be reported but are not eligible for payment.

Providers must report the full *Scheduled Hours* for the unit of competency or subject every time that the enrolment is reported in a statistical submission, including when the student has withdrawn from the unit of competency or subject.

#### Withdrawn/discontinued students.

When a student withdraws from an assessable subject, the withdrawal must be reported using the *Outcome Identifier* - *National* code 40 (withdrawn/discontinued) and the hours of training delivered prior to withdrawal must be recorded in the *Hours Attended* field.

When a student withdraws, the *Activity End Date* must also be updated to match the date of withdrawal. See the Glossary (<u>Withdrawn/discontinued enrolments</u>) for further information on reporting student withdrawals.

This field must not be blank.





## Scheduled Hours (continued)

### **Field format**

Value	Description
Length	4
Туре	Numeric
Justification	Right
Fill character	Zero

Value	Description
0000-9999	Number of hours. Only positive amounts are valid.





## School Type Identifier

### **Element description**

This data element is applicable only to schools who previously used the VET in School Collection supplement. It has been merged into the main body of the collection to assist providers who submit this data to NCVER as part of the AVETMISS 8 implementation.

RTOs are not required to report this data element, so no further details are included in these Victorian VET Student Statistical Collection Guidelines.

#### **Business rules**

This field must be left blank.



## Software Product Name

## **Element description**

Name of the Student Management System software used by the provider.

### File

Training Organisation (NAT00010)

### Purpose

To facilitate communication with RTOs in relation to data validation and data quality issues.

#### **Business rules**

# *General:* Provide the application name.

Include the version number if known.

This field must not be blank.

#### **Field format**

Value	Description
Length	20
Туре	Alphanumeric
Justification	None
Fill character	None

### Field value

 Value
 Description

 Text
 The name of software product, including the version number if known.





## Software Vendor E-mail Address

### **Element description**

Student Management System Vendor e-mail address.

### File

Training Organisation (NAT00010)

### Purpose

To facilitate communication with Student Management System Vendors in relation to SVTS system changes and data quality issues.

### **Business rules**

#### General:

The e-mail Address should be up to date in every submission.

Specific:

The entry in the e-mail Address field must be a valid e-mail address including the @ symbol.

The @ symbol must not be the first or last character. The e-mail address must not have embedded spaces.

### This field must not be blank.

### **Field format**

Value	Description
Length	80
Туре	Alphanumeric
Justification	Left
Fill character	Space

Value	Description
Text	A valid e-mail address.



## **Specialisation Name**

### **Element description**

*Specialisation Name* identifies the name of the specialisation a student completed where it is part of the options under a Program. This is the program name that is on the student's testamur.

### File

Program Completed (NAT00130)

### Purpose

Specialisation Name allows differentiations between versions of programs based on the specialisation/stream (including completions).

#### **Business rules**

#### General:

This field is used alongside Programs to report when a student is granted a testamur showing a specialisation stream of a Program.

#### Example:

A student is enrolled in and completes a Diploma of Information Technology Program (ICT50220). They are specifically interested in the gaming area and complete a few additional subjects to enable them to specialise in this area of programming.

In addition to receiving a testamur for ICT50220 – Diploma of Information Technology, they also receive a testamur for ICT50220: Diploma of Information Technology Program (Game Programming).

#### Specific:

When a student is undertaking a Program with specialisations (and/or extra subjects to complete multiple specialisation area of a Program), the Department expects this to be highlighted through the Specialisation Name field.

When a student completes multiple streams, we expect multiple Program enrolments with different *Program Commencement Date(s)* and credit transfers for all subjects already completed. If additional training is required, this would be reported under this subsequent enrolment.

This field must not be blank when reporting a Program Status Identifier value of 80 - Streamed program.

### **Field format**

Value	Description
Length	100
Туре	Alphanumeric
Justification	Left
Fill character	Space

Value	Description
Text	Specialisation Name
Blank	No specialised Program Stream



## Specific Funding Identifier

### **Element description**

Specific Funding Identifier uniquely identifies training in a program funded or initiated by the Australian Government.

### File

Training Activity (NAT00120)

### Purpose

Specific Funding Identifier allows for analysis of data by specific Australian Government programs relevant to vocational education and training.

#### **Business rules**

#### General:

This field is only for use by state or territory training authorities or by training organisations as directed by the Department of Jobs, Skills, Industry and Region. It must only be used when *Funding Source Identifier - National* is '13 - Commonwealth specific purpose programs'.

Specific Funding Identifier must not be blank if Funding Source Identifier - National is '13 - Commonwealth specific funding program'.

#### Specific:

This field is for use by state or territory training authorities or those training organisations receiving funding directly from the Commonwealth.

While most programs are administered by the Department of Jobs, Skills, Industry and Region other Commonwealth departments may offer funding for training. For example, job search incentives on training programs provided by Centrelink or health training initiatives funded by the Commonwealth. Programs can be administered by state and territory training authorities or by a direct contract between the Commonwealth and the training organisation.

Please refer to the <u>NCVER Portal</u> for an up-to-date list of *Specific Funding Identifier* values as codes are updated when new programs are introduced or discontinued.

This field may be blank subject to rules above.



## Specific Funding Identifier (continued)

### **Field format**

Value	Description
Length	10
Туре	Alphanumeric
Justification	Left
Fill character	Space

### Field value

Value	Description
14	Industry Skills Fund
21	Skills for Education and employment program
22	PaTH – Employability Skills Training
23	Foundation Skills for Your Future Program
42	Adult Migrant English Program
91	Dual award – VET AMC
92	Dual award – HE AMC
93	Commonwealth funded – VET AMC
99	Other Commonwealth government funding

nent

## State Identifier

### **Element description**

A code that uniquely identifies the state/territory of a physical location.

### Files

Training Organisation (NAT00010)

Training Organisation Delivery Location (NAT00020)

Client (NAT00080)

Client Contact Details (NAT00085)

### Purpose

To provide information to support geographic analysis of VET delivery.

#### **Business rules**

#### Specific:

The State Identifier must be consistent with the postcode in the Postcode field in the same file.

If the *Postcode* is OSPC, the *State Identifier* field must be 99 - Other (Overseas but not an Australian Territory or Dependency).

If a valid Postcode is entered the State Identifier must not be '@@'.

This field must not be blank.





## State Identifier (continued)

## Field format

Value	Description
Length	2
Туре	Numeric (NAT00010 & NAT00020) Alphanumeric (NAT00080 & NAT00085)
Justification	None
Fill character	None

Value	Description
01	New South Wales
02	Victoria
03	Queensland
04	South Australia
05	Western Australia
06	Tasmania
07	Northern Territory
08	Australian Capital Territory
09	Other Australian Territories or Dependencies
99	Other (Overseas but not an Australian Territory or Dependency)
@@	Not Specified (only valid for NAT00080 & NAT00085)





## Statistical Area Level 1 Identifier

**Business rules** 

This field must be blank.





## Statistical Area Level 2 Identifier

**Business rules** 

This field must be blank.





## Study Reason Identifier

### **Element description**

A code that identifies a student's main reason for studying.

### File

Training Activity (NAT00120)

### Purpose

To facilitate analysis of students' intentions. These codes correspond with codes used for similar questions in the Student Outcomes Survey.

### **Business rules**

#### General:

The training organisation normally collects this information via a standard question on the student's enrolment form. For more information, go to <u>Appendix 1: Standard enrolment questions</u>.

This field must not be left blank.



## Study Reason Identifier (continued)

### **Field format**

Value	Description
Length	2
Туре	Alphanumeric
Justification	Left
Fill character	None

Value	Description	
Job related		
01	To get a job	
02	To develop my existing business	
03	To start my own business	
04	To try for a different career	
05	To get a better job or promotion	
06	It was a requirement of my job	
07	I wanted extra skills for my job	
Further study		
08	To get into another program or study	
Other		
11	Other reasons	
12	For personal interest or self-development	
13	To get skills for community/voluntary work Valid for activity from 1 January 2019	
@@	Not specified	



## Subject Enrolment Identifier

### **Element description**

Value that uniquely identifies a student's enrolment in a Subject.

### File

Training Activity (NAT00120)

### Purpose

To provide a mechanism for linking information relating to individual enrolments at subject level.

### **Business rules**

#### General:

The Subject Enrolment Identifier is a unique identifier on the Training Activity (NAT00120) file which relates to:

- a student's enrolment in training, or
- assessment in a standalone subject, or
- a subject forming part of a program.

Data elements that cannot change within a subject enrolment record (identified with a *Subject Enrolment Identifier*), once it has been successfully submitted without any errors to SVTS, are as follows:

- Client Identifier,
- Subject Identifier,
- Purchasing Contract Identifier,
- Program Commencement Date,
- Program Identifier,
- Associated Program Identifier (if reported,
- Activity Start Date; and
- Program Enrolment Identifier.

If providers are planning to change their Student Management System, they need to notify the Department prior to any data migration to discuss how consistent reporting of the *Subject Enrolment Identifier* will be managed.

The Training Activity (NAT00120) file must not contain any duplicate records and the *Subject Enrolment Identifier* must be unique for each record on the Training Activity (NAT00120) file. This value must remain unique over time.

#### The field must not be blank.

#### **Field format**

Value	Description
Length	50
Туре	Alphanumeric
Justification	Left
Fill character	Space

Value	Description
Text	A unique Subject Enrolment Identifier within the Training Activity file





## Subject Field of Education Identifier

### **Element description**

A code that uniquely identifies the objects of interest taught in a Subject.

### File

Subject (NAT00060)

### Purpose

To allow analysis of training delivery by the type of education field applicable.

#### **Business rules**

#### General:

A Subject is classified to a single field of education at the detailed (6-digit) level.

A Subject must be classified according to the object of interest of the Subject, independently of the context in which it may be delivered.

All Subjects developed by a training organisation that have not been registered for accreditation with a state or national accreditation authority must be coded by the training organisation.

For Subjects belonging to national training package qualifications, the Subject field of education identifier must be obtained from the <u>National Training Register</u>.

If the field of education code for nationally registered units of competency or subjects cannot be sourced from <u>TGA</u>, use the ABS website for a complete list of available fields of education codes and descriptions.

#### Specific:

For locally coded programs, the last two digits must not be zero.

This field must not be blank.

### **Field format**

Value	Description
Length	6
Туре	Alphanumeric
Justification	None
Fill character	None
Fill character	None

Value	Description
BBNNDD	A valid 6-digit major level field of education code.





## Subject Identifier

### **Element description**

A code that uniquely identifies a Subject.

### Files

Subject (NAT00060)

Training Activity (NAT00120)

### Purpose

To identify components of training programs within the training organisation.

### **Business rules**

#### Specific:

Where Subjects are part of a training package qualification or national program, the code assigned during the accreditation process must be used.

Where Subjects are locally approved or accredited, the training organisation must assign the Subject Identifier.

The assigned Identifier for a locally approved or accredited subject, must not match a Subject Identifier code of any current or superseded/obsolete nationally recognised subject listed on TGA.

Locally assigned identifiers must not contain spaces.

There must be one record in the Subject (NAT00060) file for each unique *Subject Identifier* on the Training Activity (NAT00120) file.

#### This field must not be blank.

### **Field format**

Value	Description
Length	12
Туре	Alphanumeric
Justification	Left
Fill character	Space

Value	Description
Text	Use the subject identifier code that corresponds to the highest level of recognition. For example, a nationally accredited subject or unit of competency code or training organisation approved/accredited subject code.





## Subject Name

### **Element description**

The title of the Subject associated with a Subject Identifier code.

### File

Subject (NAT00060)

### Purpose

Subject names provide more detailed information than can be expressed by an identifier code.

#### **Business rules**

#### General:

The name must be in upper case.

When deciding on the name, where the subject or unit of competency is:

- nationally accredited, the nationally recognised name must be used.
- accredited by the training organisation, the training organisation approved/accredited subject name must be used. The name cannot be a national name.

#### Specific:

For locally developed modules, the subject name should meaningfully indicate the subject matter of the module, for example, 'Basic Numeracy 1' and not 'C100MOD007'.

### This field must not be blank.

### **Field format**

Value	Description
Length	100
Туре	Alphanumeric
Justification	Left
Fill character	Space

Value	Description
Text	In hierarchical order, type the name of the:
	<ul><li>nationally accredited subject</li><li>training organisation approved/accredited subject.</li></ul>



## Survey Contact Status

### **Element description**

Survey Contact Status identifies reasons to exclude clients from the Student Outcomes Survey and other communications.

### File

Client (NAT00080)

### Purpose

Survey Contact Status is used to exclude clients from participating in the Student Outcomes Survey and other communications.

#### **Business rules**

#### General

The values in this field are specifically applicable to the national Student Outcomes Survey. For state government funded enrolments, the Department still reserves the right to contact any student it deems fit.

The classification value 'E - Excluded from survey use' should only be used if the client (or parent/guardian) objects to being surveyed or requests address information is withheld. RTOs are not required to ask clients if they fall into this category, i.e., use the code only when the information is volunteered.

#### Specific

If *Date of birth* indicates that a client will be under the age of 15 at the end of the collection year, then Survey contact status may be left blank.

This field must not be blank for all enrolments from 1 January 2018.



## Survey Contact Status (continued)

## Field format

Value	Description
Length	1
Туре	Alphanumeric
Justification	None
Fill character	Space

Value	Description
A	Available for survey use.
С	Correctional facility (address or enrolment).
D	Deceased student.
E	Excluded.
I	Invalid address/Itinerant student (very low likelihood of response).
Μ	Minor - under age of 15 (not to be surveyed).
0	Overseas (address or enrolment).



## **Telephone Number**

### **Element description**

A number that can be used to contact a training organisation by telephone.

### File

Training Organisation (NAT00010)

### Purpose

To facilitate contact with training organisations.

### **Business rules**

#### Specific:

When completing the Telephone Number field you must:

- include the area code,
- use the recommended format: 0388308830.

### This field must not be blank.

#### **Field format**

Value	Description
Length	20
Туре	Alphanumeric
Justification	Left
Fill character	Space

Value	Description
Text	A valid telephone number.



## Telephone Number - Home

### **Element description**

A home (landline) telephone number that can be used to contact a student.

### File

Client Details (NAT00085)

### Purpose

To facilitate contact with the student.

### **Business rules**

#### General:

For more information about mobile numbers, go to: Telephone Number - Mobile.

#### Specific:

When completing the Telephone Number - Home field you must:

- include the area code,
- use the recommended format: 0388308830.

#### This field may be blank.

### **Field format**

Value	Description
Length	20
Туре	Alphanumeric
Justification	Left
Fill character	Space

Value	Description
Text	A valid telephone number.



## Telephone Number - Mobile

### **Element description**

A mobile telephone number that can be used to contact a student.

### File

Client Details (NAT00085)

### Purpose

To facilitate contact with the student.

### **Business rules**

#### General:

When completing the *Telephone Number - Mobile* field, you must use the recommended format: 0408308830.

This field may be blank.

### **Field format**

Value	Description
Length	20
Туре	Alphanumeric
Justification	Left
Fill character	Space

### Field value

Value	Description
Text	A valid telephone number.



Jobs, Skills, Industry and Regions

## Telephone Number - Work

### **Element description**

A work telephone number that can be used to contact a student.

### File

Client Details (NAT00085)

### Purpose

To facilitate contact with the student.

### **Business rules**

#### General:

When completing the Telephone Number - Work field, you must:

- include the area code,
- use the recommended format: 0388308830.

### This field may be blank.

#### **Field format**

Value	Description
Length	20
Туре	Alphanumeric
Justification	Left
Fill character	Space

Value	Description
Text	A valid telephone number.



## Training Contract Identifier

#### **Element description**

A code that uniquely identifies an Apprenticeship/Traineeship Training Contract for Australian apprenticeships.

### File

Training Activity (NAT00120)

### Purpose

The code for the *Training Contract Identifier* is used in combination with the code for the *Client Identifier* - *Apprenticeships* for data cross-referencing.

#### **Business rules**

#### General:

This field is only used where an enrolment in a subject or unit of competency relates to a student undertaking an apprenticeship or traineeship under a registered Apprenticeship/Traineeship Training Contract.

For each *Training Contract Identifier* code in the Training Activity (NAT00120) file, there must be a corresponding *Client Identifier - Apprenticeships*.

The *Training Contract Identifier* code is assigned by the Department's EPSILON registration system when a contract of training is registered. In Victoria, this identifier is usually eight digits in length.

All Victorian values must be numeric but other characters are allowed where the *Funding Code - State Training Authority* has a value of Z75 (NSW registered apprentices) or Z70 (Interstate apprentices/trainees excluding registered NSW Apprentices) or S (Fee for Service).

#### Specific:

This field must not be blank and must contain a valid value when the *Funding Source Code - State Training Authority* is specific to apprentices/trainees.

#### **Related fields**

If the value in the *Funding Source Identifier - State Training Authority* field is specific to apprentices/trainees, then ensure the following fields are not blank:

- Client Identifier Apprenticeships (Client Identifier Australian Apprenticeships)
- Training Contract Identifier (Training Contract Identifier Australian Apprenticeships).

If the value in the *Funding Source Identifier* - *State Training Authority* field is **NOT** specific to apprentices/trainees, then ensure the following fields **ARE** blank:

- Client Identifier Apprenticeships (Client Identifier Australian Apprenticeships)
- Training Contract Identifier (Training Contract Identifier Australian Apprenticeships).

This field may be blank subject to rules above.



## Training Contract Identifier (continued)

### Field format

Value	Description
Length	10
Туре	Alphanumeric
Justification	Left
Fill character	Space

Value	Description
Text	A unique identifier.
Blank	Leave this field blank if, and only if, the Client Identifier - Apprenticeships field is blank.



### Training Organisation Delivery Location Identifier

#### **Element description**

A code to identify a training organisation delivery location.

#### Files

Training Organisation Delivery Location (NAT00020)

Training Activity (NAT00120)

#### Purpose

To distinguish between training organisation delivery locations.

#### **Business rules**

#### General:

For each *Training Organisation Delivery Location Identifier* in the Training Organisation Delivery Location (NAT00020) file, there must be at least one corresponding *Training Organisation Delivery Location Identifier* in the Training Activity (NAT00120) file.

For each location, the *Training Organisation Delivery Location Identifier* must be the same code in all collections in all collection years.

Where delivery occurs throughout Victoria or does not occur at a physical location (such as online or by distance education), the *Training Organisation Delivery Location Identifier* for the location from which the training is being coordinated must be used. This will generally be the RTO's own delivery location identifier or a nominal address representing the region where majority of the training delivery has occurred.

Use discretion when identifying delivery locations. For example, two annexes at the same street address should be reported as the same training location.

#### Specific:

An old or existing *Training Organisation Delivery Location Identifier* CANNOT be reused for a new training organisation delivery location.

#### This field must not be blank.

#### **Field format**

Value	Description
Length	10
Туре	Alphanumeric
Justification	Left
Fill character	Space

Value	Description
Text	A unique training organisation delivery location identifier code.



### Training Organisation Delivery Location Name

#### **Element description**

The name used by the training organisation to refer to a delivery location.

#### File

Training Organisation Delivery Location (NAT00020)

#### Purpose

To record the name of a training organisation delivery location.

#### **Business rules**

#### General:

Delivery locations are generally the places where the training is conducted; discretion must be used when identifying individual delivery locations. For example, two annexes of an institute at the same street address should be reported as the same training provider location.

*Training Organisation Delivery Location Name* must not contain meaningless or coded names such as 'Room 101' or '11 Pitt Street'.

#### Specific:

A unique Training Organisation Delivery Location Name is required for each Training Organisation Delivery Location Identifier.

#### This field must not be blank.

#### Field format

Value	Description
Length	100
Туре	Alphanumeric
Justification	Left
Fill character	Space

Value	Description
Text	A valid training organisation delivery location name.



### Training Organisation Identifier (TOID)

#### **Element description**

A numeric code that uniquely identifies a training organisation.

#### Files

Training Organisation (NAT00010)

Training Organisation Delivery Location (NAT00020)

Training Activity (NAT00120)

Program Completed (NAT00130)

#### Purpose

To identify training organisations within the VET sector.

#### **Business rules**

#### General:

The Training Organisation Identifier must be the valid, unique national code where a training organisation is listed on TGA.

Only registered training organisations can provide nationally recognised training.

Training organisations that are registered by a different body, such as ACFE for Learn Local Organisations, should report their registering agency's code for their TOID.

The training organisation should always use this identifier when communicating with the Department or the Regional Council of ACFE.

The field must be right justified and have leading zeros.

#### Specific:

The value of these fields should match across all files within a single submission.

This field must not be blank.

#### **Field format**

Value	Description
Length	10
Туре	Alphanumeric
Justification	Right
Fill character	Zero

Value	Description
Text	A valid identifier. SVTS will only accept numeric values.





### Training Organisation Name

#### **Element description**

The name of a training organisation.

#### File

Training Organisation (NAT00010)

#### Purpose

To provide a meaningful name for the training organisation to be used for validation and reporting purposes.

#### **Business rules**

#### General:

A Training Organisation Name is required for each Training Organisation Identifier.

#### Specific:

The name is the name under which a training organisation is registered and must be the exact legal or trading name listed on the National Training Register: it must not be an acronym.

This field must not be blank.

#### Field format

Value	Description
Length	100
Туре	Alphanumeric
Justification	Left
Fill character	Space

Value	Description
Text	A valid name.



### Training Organisation Type Identifier

#### **Element description**

A code that uniquely identifies the type of training organisation.

#### File

Training Organisation (NAT00010)

#### Purpose

To identify VET activity and outputs by type of training provider.

#### **Business rules**

#### General:

The *Training Organisation Type Identifier* must reflect the type of training provider and not the type of training organisation delivery or location.

Specific:

In Victoria:

- TAFE institutes and TAFE divisions within universities should be coded 31.
- Learn Local Organisations and Adult Education Institutions registered with the Adult Community and Further Education Board should be coded 61.
- Private RTOs should be coded 91.

This field must not be blank.

#### **Field format**

Value	Description
Length	2
Туре	Numeric
Justification	None
Fill character	None

Secondary School	
Value	Description
21	School - Government
25	School - Catholic
27	School - Independent



## Training Organisation Type Identifier (continued)

### Field value(continued)

TAFE	
Value	Description
31	Technical and Further Education Institute or similar public institution

University		
Value	Description	
41	University - Government	
43	University - Non-Government Catholic	
45	University - Non-Government Independent	
Value	Description	
51	Enterprise - Government	
53	Enterprise - Non-Government	
Community-based Adult Education		
Value	Description	
61	Community-based Adult Education Provider	
Other Training Provider		
Value	Description	
91	Education/training business or centre, Privately Operated Registered Training Organisation	
93	Professional association	
95	Industry association	
97	Equipment and/or product manufacturer or supplier	
99	Other - not elsewhere classified	



## Training Organisation Type Identifier (continued)

#### Notes

Values	Description
21, 25, 27	<b>School</b> A school is established or recognised under an Act of Parliament to provide programs of instruction in pre-school, primary or secondary education. This definition includes schools in institutions and hospitals, mission schools and similar establishments.
31	<b>TAFE</b> Technical and Further Education (TAFE) institutes are created by an Act of Parliament. Their responsibilities are specified in the Act, in other legislation, and via Ministerial Directions. TAFE institutes are public bodies in receipt of government funding and include TAFE divisions within universities.
41, 43, 45	University Australia's universities are all established or recognised under state or territory legislation except the Australian National University, which is constituted under an Act of the Federal Parliament. Universities have three categories: government; for example, La Trobe University non-government Catholic; for example, Australian Catholic University non-government independent; for example, Bond University.
51, 53	<ul> <li>Enterprise</li> <li>An enterprise, or the training function or department of an enterprise, is registered to provide nationally accredited training. The training is provided according to the standards of the Australian Quality Training Framework. Once an enterprise adopts the framework, they are regarded as a registered training organisation (RTO). Training is delivered to their employees or cadets.</li> <li>Enterprises fall under two categories:</li> <li>Government: for example, the Department of Defence, the Australian Customs Service, Department of Correctional Services, Centrelink, and Virtual College</li> <li>Non-government: for example, Woolworths, Qantas and Toyota Australia.</li> </ul>
61	<b>Community-based Adult Education Provider</b> A not-for-profit, community-based organisation with a primary focus on adult education. Community- based adult education delivers programs relating to leisure, personal and community development, employment skills, preparation for VET, and nationally recognised training programs.
91	Education/training business or centre A privately operated, registered training organisation ('private provider').



## Training Organisation Type Identifier (continued)

### Notes (cont.)

Values	Description
93	Professional association Professional associations may exist for every industry and perform a variety of functions including: providing and promoting professional and career development activities establishing and monitoring industry standards and professional codes of practice advising educational institutions on curriculum development. Examples of professional associations include: the Institute of Chartered Accountants, the Australian Institute of Management, and the Australian Computer Society.
95	Industry association Any national industry association that represents the interests of its members; for example, the Internet Industry Association or industry unions.
97	Equipment and/or product manufacturer or supplier Provides certification and training for employees and non-employees; for example, CISCO or Microsoft.
99	<ul> <li>Other training provider not elsewhere classified</li> <li>This group is comprised of:</li> <li>for-profit private training providers; for example, private one-on-one music teachers, or private tutors</li> <li>not-for-profit training providers; for example, Mission Australia or the Salvation Army.</li> </ul>

nent

### Unique Student Identifier

#### **Element description**

The Unique Student Identifier (USI) uniquely identifies an individual who accesses Vocational Education and training (VET) over his or her lifetime.

#### File

Client (NAT00080)

#### Purpose

The USI allows collation of a student's educational attainments for analysis and research purposes while protecting the student's privacy.

#### **Business rules**

#### General:

A USI is assigned by the USI Registrar and must be verified by the registered training organisation using the USI Registry System against personal identification.

Where a student has already been issued a USI, a new USI must not be requested from the USI Register.

Special care should be taken to capture a student's USI correctly.

Records should be checked to ensure that two or more records with different USIs do not identify the same person.

All characters in the USI must be a combination of (A-H, J-N, P-Z) and numbers (2-9) and will not include the characters '0', '1' or 'O','I' and must be exactly ten digits long.

An exemption code can only be used if the student was exempt from requiring a USI for the whole collection period. Information about USI exemptions can be accessed at <u>Australian Government USI website</u>.

Please note that students exempt from the USI do not have a record in the USI Registry System. Therefore, you should not attempt to verify students with an exemption code in the USI Registry System.

For more information refer to: Australian Government USI website.

#### Specific:

Where a student is accessing a USI exemption, the appropriate exemption code from the classification scheme should be entered into this field.

If Unique Student Identifier is 'INTOFF', a client's Postcode must be 'OSPC'.

This field must not be blank if a student is undertaking at least one unit of a nationally recognised training.



## Unique Student Identifier (continued)

### Field format

Value	Description
Length	10
Туре	Alphanumeric
Justification	Left
Fill character	Space

Value	Description
Alphanumeric	Valid 10-digit USI code.
INDIV	Individual exemption for genuine objection to being assigned a USI.
INTOFF	International offshore student exemption.





### **VET Flag**

#### **Element description**

A flag that indicates whether or not the intention of the training is vocational.

#### Files

Program (NAT00030)

Subject (NAT00060)

#### Purpose

To identify Programs/Subjects where the intention of the curriculum is to provide vocationally (including further education) relevant skills.

#### **Business rules**

#### General:

'Vocational' intent is where the training program is intended to develop relevant skills for the workplace. The VET Flag is assigned during the process of accreditation and must not be altered.

Personal Development programs are non-VET activity. VET activity includes further education activity; for example, ESL, literacy and VCE programs.

General and pre-vocational programs that are designed as prerequisites for other VET programs should also be classified as VET.

Where a Program is locally approved or accredited, the training organisation must determine the VET Flag. The presence of some potential vocational content in a Program does not, of itself, make a program VET.

#### Specific:

If the intention of the training program is:

- vocational, set the VET Flag to Y
- not vocational, set the VET Flag to N.

#### Program (NAT00030) file

If the *Program Recognition Identifier* = 11 or 12 (nationally accredited qualification or nationally recognised accredited program) then the *VET Flag* must be Y.

#### Subject (NAT00060) file

If the Subject is a Unit of Competency, the VET Flag must be Y (as all units of competency are of vocational intent).

This field must not be blank.





## VET Flag (continued)

#### Field format

Value	Description
Length	1
Туре	Alphanumeric
Justification	None
Fill character	None

Value	Description
Y	Yes - the intention of the training program is vocational.
N	No - the intention of the training program is not vocational.



### VET in Schools Flag

#### **Element description**

A flag that indicates whether the Subject is part of a VET in schools Program.

#### File

Training Activity (NAT00120)

#### Purpose

To identify the number of students enrolled in a VET in schools' program.

#### **Business rules**

#### General:

A VET in schools' program:

- is based on national industry/enterprise competency standards based on Training Packages where endorsed, or involves subjects based on available industry/enterprise competency standards.
- relates to, or provides, VET certificates within the Australian Qualifications Framework (AQF) and senior secondary
  certificates endorsed by state and territory Boards of Studies. It is undertaken as part of a senior secondary certificate
  and its completion by the student provides credit towards a recognised qualification within the AQF.

#### Specific:

If the training program is:

- a VET in schools' program, the flag must be Y.
- not a VET in schools' program, the flag must be N.

If the VET in Schools Flag is Y the At School Flag must be Y.

If school-based apprenticeship or traineeships, the VET in Schools Flag must be 'N' and the At School Flag must be 'Y'.

#### This field must not be blank.

#### **Field format**

Value	Description
Length	1
Туре	Alphanumeric
Justification	None
Fill character	None

Value	Description
Y	A VET in schools' program.
Ν	Not a VET in schools' program.





### VET Student Loans (Income Contingent Loan) Indicator

#### **Element description**

A flag to indicate that the student has an income contingent loan as financial support.

#### File

Training Activity (NAT00120)

#### Purpose

To facilitate VET Student Loans, (formally VET FEE-HELP) monitoring and reporting.

#### **Business rules**

#### General:

Income contingent loans are available only to students enrolling in VET programs at Diploma level or above.

#### Specific:

The indicator must be set to Y if the student has an income contingent loan. These students would be enrolled in a program where:

(a) The Program Level of Education Identifier in the Program (NAT00030) file is coded:

- 411 Advanced Diploma
- 421 Diploma, or

(b) The program is offered at the following levels:

- Vocational Graduate Certificate
- Vocational Graduate Diploma

The indicator should be coded N for all other records.

This field must not be blank.

#### Field format

Value	Description
Length	1
Туре	Alphanumeric
Justification	None
Fill character	None

Value	Description
Y	Yes, training is being provided under VET Student Loans.
Ν	No, training is not being provided under VET Student Loans.





# Victorian Student Number (VSN)

### **Element description**

The Victorian Student Number (VSN) is a unique student ID for all Victorian students in school or vocational training from Preparatory school to age 24.

#### File

Client (NAT00080)

#### Purpose

Compliance with legislation mandating the VSN. Supports analysis of student VET pathways and linkages.

#### **Business rules**

General:

The VSN will be supplied to providers either by the enrolling student or by the Victorian Curriculum Assessment Authority (VCAA) from the Victorian Student Register (VSR), following an exchange of enrolment information.

Providers must include the standard VSN enrolment question on their enrolment forms and take necessary steps in obtaining a VSN when the student is under 25 years of age and has or is studying in a Victorian school or participating in vocational training. Providers do not need to store in their student management system details provided by the student on their last school or other VET providers previously attended.

This information is included on enrolment forms for future reference by the training provider if the VSN team requests additional information about the student to help to ensure that each student is always allocated the same VSN over time and regardless of the education or training provider attended.

Specific:

Providers must report the VSN for all students who have been allocated this number.

Code 888888888 is a temporary code that is only valid for students new to the VET sector until the student has had their unique VSN assigned.

Blanks or Null are acceptable in the interim where no VSN is available.

Refer to the Glossary for additional information about the <u>VSN</u>.

This field may be blank subject to rules above.



### Victorian Student Number (VSN) (continued)

#### **Field format**

Value	Description
Length	9
Туре	Numeric
Justification	Right
Fill character	None

Value	Description
00000001-999999999	A unique student ID.
888888888	The student is new to the Victorian Education System and has never attended a school, TAFE or other VET training provider in Victoria.
Blank	Leave blank if VSN not available or not relevant to the student.





### Workplace ABN

#### **Element description**

This element contains the Australian Business Number (ABN) of the organisation:

- providing a practical placement; or
- of the employer/organisation where workplace-based delivery is taking place.

#### File

Training Activity (NAT00120)

#### Purpose

To identify employers/organisations participating in practical placements and workplace-based delivery.

#### **Business rules**

#### General:

The reporting of a Workplace ABN is mandatory for all types of enrolments involving work placements.

This element should be reported for each Subject Enrolment on the Training Activity (NAT00120) file, where the enrolments involve:

- a practical placement (report the ABN of the employer/organisation providing the practical placement); or
- workplace-based delivery (report the ABN of the employer/organisation providing the workplace in which the training and/or assessment is taking place).

#### Specific:

Workplace ABN must not be blank when:

- the delivery mode includes workplace-based delivery, OR
- the subject is a listed practical placement.
- The ABN must be a valid ABN.

#### **Practical placements:**

Where practical placements form part of the overall qualification requirement, but no specific subject requires hours for a practical placement, then training providers would be required to report the following where a Practical Placement Agreement was in place:

- PRAC000001 Practical placement organised by training provider, OR
- PRAC000002 Practical placement organised by student/client themselves.

Where a practical placement hours form part of the assessment requirement of subjects, then those specific subjects must still be reported (i.e., CHCPRT003 Work collaboratively to maintain an environment safe for children and young people).

Where multiple workplaces are involved as standalone **practical placements**, we would expect multiple lines for each standalone placement and the workplace organisation ABN.

These placements must be reported with Predominant Delivery Mode of N and a Delivery Mode Identifier of NNN.





### Workplace ABN (continued)

#### **Business rules (cont.)**

#### Workplace-based training:

Where multiple workplaces are used during **workplace-based training**, we would expect the predominant *Workplace ABN* to be listed and any one of the following *Delivery Mode Identifier* values:

- NNY; or
- YNY; or
- NYY; or
- YYY

This field may be blank subject to rules above.

#### **Field format**

Value	Description
Length	11
Туре	Numeric
Justification	None
Fill character	None

Value	Description
Text	A valid employer/organisation Australian Business Number (ABN).





# Glossary

The glossary defines standard terms used throughout this document.

Term	Description
Australian Qualifications Framework (AQF)	The Australian Qualifications Framework (commonly known as the AQF) is a unified system of national qualifications in schools, vocational education and training (TAFEs and private providers) and the higher education sector (mainly universities). AQF qualifications are:  Senior Secondary Certificate of Education Certificate I Certificate II Certificate III Certificate III Certificate IV Diploma, Advanced Diploma Associate Degree Bachelor Degree Vocational Graduate Certificate Vocational Graduate Certificate Graduate Certificate Graduate Diploma Masters Degree Doctoral Degree The <u>AQF website</u> provides further information. This website provides a helpful diagram showing how the various AQF qualifications are positioned across the school, vocational and higher education sectors.
AVETMISS	<ul> <li>The Victorian statistical collection forms part of a national VET statistical collection often referred to as the AVETMISS (Australian Vocational Education and Training Management Information Statistical Standard) VET Provider Collection.</li> <li>These guidelines are based on AVETMISS Release 8.0 (the Standard), which provides the framework for the collection and the definitions of individual data elements. The Standard was developed to provide data definitions for information related to students, training programs and VET providers.</li> <li>By using a common language and providing required data, VET providers contribute to the effective planning, efficient output, and promotion of VET at the local, state and national levels.</li> </ul>
Client Identifiers	Each student must be assigned a unique identifier. It must be used for every enrolment for that student. The same identifier must be used for that student in every collection period.
Collection year	A collection year (or collection period) is a calendar year. The deadline for reporting a collection year's data is usually 15 January in the following calendar year.
Continuing enrolment	<ul> <li>A continuing enrolment is any training activity that:</li> <li>continues into a future collection year, or</li> <li>has not yet been assessed, or</li> <li>started in a previous collection year.</li> <li>To report continuing enrolments into new collection year:</li> <li>The <i>Outcome Identifier - National</i> code must be code '70 - Continuing Enrolment' or code '50 - Recognition of Prior Learning started and result not yet available' or 79 – Waiting for Employer Signoff.</li> <li>The unit of competency or subject must have an <i>Activity End Date</i> in a future year.</li> </ul>





Term	Description
Department	The Victorian Government Department of Jobs, Skills, Industry and Regions.
Eligibility exemption	An exemption from the <i>Skills First</i> eligibility criterion that may be granted by a training provider to allow an otherwise ineligible student access to government subsidised training. Conditions for granting eligibility exemptions are described in schedule 1 part C of the VET Funding Contract and in the Guidelines About Eligibility.
	Subject Enrolment:
Enrolment (Subject)	A Subject Enrolment is the recording of a student engaging with a training provider for the purpose of undertaking a unit of training. This enrolment can be for a stand-alone subject or can form part of a Program Enrolment.
	A Subject Enrolment occurs when:
	<ul> <li>the student's registration is completed; and/or</li> <li>a student has actively engaged in the learning, assessment or administrative activity associated with the enrolment.</li> </ul>
	It may represent an administrative transaction for granting of credit to a student via Recognition of Prior Learning (RPL) or Recognition of Current Competency (RCC) or Credit Transfer (CT).
	The Subject Enrolment must be included in all statistical submissions between the Activity Start Date and the final submission for the end of the collection year in which the Activity End Date occurred.
	Program Enrolment:
Enrolment (Program)	Subject Enrolments can form part of a Program Enrolment. Program Enrolments can also be administrative constructs in order to give a student a certificate out of time (i.e. to report issuance of a certificate the year after training finished).
	The <i>Client Identifier</i> , <i>Program Identifier</i> and <i>Program Commencement Date</i> should be constant, consistent, and suitable for Subjects that are associated with a particular student's enrolment in a Program.
Government subsidised	A Government Subsidised enrolment refers to an enrolment reported with the intention of claiming a State Government subsidy. For the enrolment to be recognised by SVTS as being a government subsidised enrolment the following conditions must be met;
enrolment	<ul> <li>A <i>Program Id</i> must be reported and must exist on the Funded Programs Report, and the Program Id and Enrolment Type (Apprentice, Trainee, Non-Apprentice/Trainee) combination relevant to the enrolment must be on the Funded Programs Report</li> <li>the <i>Program Commencement Date</i> falls within the year the Program is shown as subsidised on the Funded Programs Report,</li> <li>the <i>Purchasing Contract Identifier</i> must be valid for the period the program is attempting to be claimed, and</li> <li>the <i>Program Id</i> and <i>Funding Source Identifier – State</i> value must be consistent with the Enrolment Type, as approved on the providers Funded Scope.</li> <li>For a Training Provider to be able to claim, the Program Id must;</li> <li>be on their Registered Scope, and</li> </ul>
	be on their Funded Scope
Guidelines	The Victorian VET Student Statistical Collection Guidelines applicable for the relevant collection year.





Term	Description
Guidelines about Fees	The Guidelines about Fees are available on the SVTS Homepage.
Nominal hours	AVETMISS defines <i>Nominal Hours</i> as follows: " <i>Nominal Hours</i> is a value assigned to a structured program of study that nominally represents the anticipated hours of supervised learning and/or training deemed necessary to conduct training/learning and assessment activities associated with the program of study."
	<i>Nominal Hours</i> are thus the anticipated hours of supervised learning or training deemed necessary to adequately present and assess the educational material. These hours are generally specified in the curriculum documentation of programs, or the implementation guides for training package qualifications.
	Onshore training delivery is identified when:
On-shore	<ul> <li>Postcode in the Training Organisation (NAT00020) delivery location file is not 'OSPC'; OR</li> <li>Postcode in the Training Organisation (NAT00020) delivery location file is 'OSPC; AND</li> <li>Postcode in the Client (NAT00080) file is not 'OSPC' or '@@@@@'; AND</li> <li>Delivery Mode Identifier in the Training Activity (NAT00120) file is not 'E - External'.</li> </ul>
Performance	VET providers, the Department and the Commonwealth Department responsible for VET all have an interest in measuring performance.
measurement	VET providers
	VET providers may wish to measure performance against their business plans, contractual arrangements, marketing effort, student satisfaction and local initiatives.
	The Department
	The Department will measure the capacity of VET providers and the State Training System to efficiently meet training demands, maintain contractual obligations, satisfy industry and individual aspirations, minimise risks, and ensure quality and value.
	Commonwealth Government
	The Commonwealth Government and the National Centre for Vocational Education Research (NCVER) publish some data for individual training organisations including through the Statistics menu on <u>MySkills</u> website.
	The Commonwealth Government also measures performance against key performance indicators. These indicators are not individual measures but are used to inform the dialogue about VET activity from a national perspective. Several key performance indicators are formed through the aggregation of statistics provided by training organisations. National key performance indicators include:
	<ul> <li>level of student participation and achievement in vocational education and training</li> <li>level of student employment outcomes and benefits after training and their satisfaction with their training program</li> </ul>
	level of VET participation by Indigenous Australians and the extent of their training success     and post-training outcomes, relative to those of other Australians
	<ul> <li>level of employer adoption of, and satisfaction with, VET in meeting the skill needs of their workforce</li> <li>level of community awareness and adoption of VET to help economic and social</li> </ul>
	development efficiency of Australia's VET system.
Program	Throughout these guidelines the term "Program" is used synonymously with the terms (both training package sourced and locally created):
	Qualification,     Gourse and
	<ul> <li>Course, and</li> <li>Skill Set.</li> </ul>



Term	Description
	Apprenticeships
Program categories	This category comprised all qualifications undertaken under a Training Contract that had been lodged with the VRQA. An individual is undertaking an Apprenticeship (as opposed to a Traineeship) if the qualification undertaken is designated as such in the relevant Approved Training Scheme. All qualifications undertaken as an Apprenticeship are included in this category regardless of the AQF level of the qualification.
	Some programs continue to be classified as Foundation Skills programs for Skills First eligibility purposes.
Program Commencement	The Program Commencement Date is a training activity/delivery date, not an administrative enrolment or admission date. It is defined as the date of the first scheduled training for the first subject towards the completion of the program in which the student has enrolled.
Date	The same Program Commencement Date must be retained if:
	<ul> <li>a student continues in the same program, leading to the same qualification at the same institution under the same funding arrangements.</li> <li>a provider authorises a period of absence from otherwise continuous training and allows the student to resume the program under the conditions of their original enrolment.</li> </ul>
	A new Program Commencement Date may be issued if:
	<ul> <li>The student takes an unauthorised period of absence and decides to re-enroll at a later stage.</li> <li>The student fails to complete the program (and, with support from the Training Provider, decides to re-enroll.)</li> </ul>
	<ul> <li>A student has transitioned into a superseding qualification.</li> </ul>
	The Program Commencement Date is a critical data field that affects both student tuition fees and training provider payments.
	Program Enrolments that commence prior to the RTO having a Purchasing Contract with the Department are not eligible for payment.
Re-commencing a subject enrolment	When a student participated in training and then withdraws from a subject or discontinues without formally withdrawing and has been reported as withdrawn, then decides to re- commence training in the same subject under the same program enrolment, the providers must update their statistical submissions to reflect the re-commencement.
after a withdrawal	When re-commencing the subject, the provider must report a new Subject Enrolment Identifier and Activity Start Date. They need to report the same Subject Identifier and REDUCE Scheduled Hours by the number of hours previously reported as Hours Attended.
	Since the student is continuing in the same Program Enrolment, the <i>Program Commencement Date, Program Enrolment Identifier, Program Identifier, Purchasing Contract Identifier</i> and <i>Funding Source Identifier – STA</i> , remain the same.
Scheduled hours	Scheduled Hours specifies the number of supervised hours, including assessment time, that the training organisation actually allocates for the delivery of a unit of competency or subject.
	Scheduled Hours are thus the supervised hours timetabled for a specific group of students in a subject or unit of competency; they should normally be in the range 0000-0400 hours for a subject or unit of competency enrolment.
	Scheduled hours represent the hours deemed necessary for the whole subject, whether or not delivery is within one collection period.
	Scheduled hours will often be the same as the nominal hours specified for a Subject. However, different local circumstances or delivery types may result in a variation from the nominal curriculum hours. Training organisations are required to provide details of the scheduled hours for each student enrolment in each subject or unit of competency.





Term	Description
Scope of Registration	The scope of registration includes all training programs listed on the Scope of Registration certificate issued to the registered training organisation by the relevant authority i.e., The Victorian Registration and Qualifications Authority (VRQA) or Australian Skills Quality Authority (ASQA).
Skill Set	The reporting of Skill Sets in the <i>Program, Enrolment</i> and <i>Program Completed</i> files was introduced in AVETMISS 7.0 for 2014. A Skill Set is a single unit or a collection of units that link to a license or regulatory requirement, or defined industry needs. Skill Sets belonging to training packages are listed on the <u>National Training Register</u> .
Skills First	Through the <i>Skills First</i> program, the Victorian Government is committed to providing high quality training that aligns with industry and community demands and workforce needs. Skills First sets a high benchmark for training quality and is aimed at supporting the courses that are most likely to lead to employment.
	For further information on the Skills First program please refer to MySkills website.
Standard	Australian Vocational Education and Training Management Information Statistical Standard (AVETMISS) is the national standard. The Victorian Guidelines are compatible with the national standard.
Subject	Throughout these guidelines the term "Subject" is used synonymously with the terms (both training package sourced and locally created):
	<ul><li>Module; and</li><li>Unit (or Unit of Competency).</li></ul>
SVTS	The Skills Victoria Training System (SVTS) accepts and validates training activity data provided monthly by training providers to the Department and supports payment, monitoring, reporting and related business purposes.
Training Organisation Identifier (TOID)	All VET providers are issued with a Training Organisation Identifier (TOID) once their registration with the Victorian Registration and Qualifications Authority (VRQA) or other registering body, including ASQA and the Adult Community and Further Education (ACFE) Board, has been completed.
	The TOID must match the identifier and name listed on <u>national registration</u> records. For submission to SVTS in Victoria, the format of this field is 10 numeric characters and must include leading zeros.
Unique Student Identifier (USI)	The USI uniquely identifies an individual who accesses vocational education and training anywhere in Australia over his or her lifetime. It is issued by the USI Agency. The USI must be reported for all delivery of nationally recognised training. For more information on the USI go to <u>Australian Government USI</u> .
Usual residence	Refers to the physical address where the student usually resides rather than any temporary address at which they reside for training, work or other purposes before returning to their home.
	Usual residence must be a physical address (street number and name) and not a post office box. It must represent the student's own residential address and cannot be that of an organisation or training provider.
Valid final outcome	A unit or subject that has an <i>Activity End Date</i> in the current or future year, will be reported as '70 - Continuing Enrolments' only until one of the following outcomes is reported:
	<ul> <li>20 - Competency Achieved/Pass</li> <li>25 - Competency Achieved/Pass as determined via Gap Training and Assessment</li> <li>30 - Competency Not Achieved/Fail</li> <li>40 - Withdrawn/Discontinued</li> <li>51 - Recognition of Prior Learning - granted</li> <li>52 - Recognition of Prior Learning - not granted</li> <li>53 - Recognition of Current Competency - granted</li> </ul>





Term	Description
	<ul> <li>54 - Recognition of Current Competency - not granted</li> <li>60 - Credit Transfer/National Recognition</li> <li>61 - Superseded Subject</li> <li>81 - Non assessable enrolment - Satisfactorily completed</li> <li>82 - Non assessable enrolment - Withdrawn or not Satisfactorily completed</li> <li>70 - Continuing Enrolments &amp; 50 - Recognition of Prior Learning assessment started and result not yet available or 79 - Waiting Employer signoff (ONLY if Activity End Date is after the reporting collection year).</li> </ul>
	It is very important that one of the above valid outcomes be reported as soon as the unit or subject has been assessed.
	Continuing enrolments that are being assessed under RPL arrangements are to be reported with <i>Outcome Identifier - National</i> code '50 - Recognition of Prior Learning assessment started' and result not yet available until the end of the collection period in which the activity is assessed and will generally then be reported as either:
	<ul> <li>51 - Recognition of prior learning granted</li> <li>52 - Recognition of prior learning not granted.</li> </ul>
	REMINDERS
	Include each continuing enrolment in your statistical submissions in every submission in every year in which the enrolment is active.
	• The full Scheduled Hours must be reported for all enrolments, including continuing enrolments, each time that the enrolment is included in a statistical submission.





Term	Description
	Purpose
Victorian Student Number (VSN)	The Victorian Student Number (VSN) is a unique student ID for all Victorian students in school or vocational training from Preparatory school to age 24.
	Legislation underpinning the VSN provides several uses to which the VSN may be put including;
	<ul> <li>To ensure education or training providers and students receive appropriate resources,</li> <li>For statistical and research purposes relating to education or training, and</li> <li>To ensure students' educational records are accurately maintained.</li> </ul>
	More detailed information on the VSN can be obtained from the <u>VSN</u> website:
	The VSN as a student ID
	<ul> <li>The VSN will co-exist alongside other existing provider system student IDs.</li> <li>It is expected that providers will continue to use their existing student IDs for most student identification business purposes.</li> <li>Some providers may elect to use the VSN as their primary identifier or may use the VSN for a particular application which is consistent with the underpinning VSN legislation.</li> </ul>
	Technical and other information
	<ul> <li>The VSN must be used in a manner consistent with privacy and VSN usage protocols.</li> <li>The VSN 9-digit format includes a check digit. Refer to the VSN website for further details including the check digit algorithm.</li> </ul>
	For further technical, business process or other VSN support, contact the VSN team by emailing mailto:vsr@education.vic.gov.au
	The correct and valid VSN must be reported for all students who have been allocated this number.
	Enrolment forms should be updated to collect VSN information from students as described in <u>Appendix 1: Standard enrolment questions</u> .
	Providers do not need to store in their student management system any details provided by student on their last school or other VET providers previously attended. This information is included on enrolment forms for future reference by the training provider if the VSN team requests additional information about the student to help to ensure that each student is always allocated the same VSN over time and regardless of the education or training provider attended.
	How to report withdrawn subjects
Withdrawn /discontinued	When a student withdraws from a subject or unit of competency training providers must update their statistical submissions to reflect the withdrawal:
enrolments	<ul> <li>amend the Outcome Identifier - National to code "40",</li> <li>amend the Activity End Date to reflect the relevant date of withdrawal,</li> <li>continue to report the Scheduled Hours, and</li> <li>report the Hours Attended prior to the student's withdrawal.</li> </ul>
	Report the withdrawal in your next submission to SVTS.
	Include this subject in all subsequent submissions for the collection year.
	Date of withdrawal
	The date of withdrawal is the date the student either:
	<ul> <li>confirmed their intent to withdraw, as noted in the student's file or on an internal withdrawal form (official withdrawal), or</li> <li>stopped participating in training, or the training provider has decided the student has</li> </ul>
	withdrawn.





Term	Description
	Deadline for reporting withdrawals
	Subject withdrawals need to be reported by the earlier of:
	• two months after the date of withdrawal,
	the final data submission date for the data collection year
	How to report withdrawals if the student didn't participate in a subject or you have no evidence of participation
	If you had already reported the subject to SVTS before you realised that the student withdrew prior to participation, or you have not retained any evidence of their participation:
	<ul> <li>report the subject again with <i>Outcome Identifier – National</i> code "40"</li> <li>report zero <i>Hours Attended</i></li> </ul>
	<ul> <li>update the Activity End Date to match the Activity Start Date.</li> </ul>
	If the <i>Activity Start Date</i> is prior to the current submission month, payment may have already been made. Reporting the enrolment as "Withdrawn/discontinued" with zero <i>Hours Attended</i> will ensure that any payment already made for this subject is recovered.
	This process is also suitable for correcting reporting where a student was enrolled in an incorrect unit of competency or subject.
	This reporting process helps to ensure you are aware of student withdrawals.
	Alternatively, providers may decide to omit units of competency or subjects from future SVTS uploads where the Subject had been reported to SVTS but was subsequently determined to be a "withdrawal with no attendance". If a Subject Enrolment "disappears" from a future upload, all previous payment will be automatically retrieved.
	How to report a student who returns to their training after a withdrawal
	Students can return to their training following a withdrawal. For instructions on reporting a student's return to training refer to Attachment 1 of the <u>Guide to withdrawals</u>



Page | 208



# Appendix 1: Standard enrolment questions

### Introduction

The Standard enrolment questions have been designed to ensure that the data collected via enrolment forms from all VET students across Australia is interpreted consistently.

For each group of questions, the related AVETMIS Standard (AVETMISS) field is listed. In the case of the Victorian specific fields, the field name specified in these Guidelines is listed.

Note: The AVETMISS or Victorian field names do not need to appear on the enrolment form.

Standard wording for inclusion in training provider enrolment privacy notices has been updated to cover the introduction of the Victorian Student Number (VSN) and the Unique Student Identifier. Also see notes on Privacy requirements in the About This Document section.

#### Name

Question			AVETMISS field
1. Enter your full name Please write the name that y applied for your Unique Stuc including any middle names. a USI and want [name of RT on your behalf, you must write	dent Identifier (ÚSI), . If you do not yet have TO] to apply for a USI ite your name, including	Client Family Name (Legal Family Name)  First Name (Legal Given Name)	Client File: Name for Encryption Client Contact Detail File: Client Given Names Client Family Name
any middle names, exactly as written in the identity document you choose to use for this purpose.		Middle Name (Legal Middle Name)	

### Date of birth

Question					AVETMISS field
2. Enter your birth date	Day/Month/Year				Date of Birth
		dd	mm	уууу	_

#### Gender

Question		AVETMISS field
3. Gender (tick one box only)	Male Female (Indeterminate/Intersex/Unspecified)	Gender



### Contact details

Question		AVETMISS field
4. Enter your contact details	Home Phone Work Phone Mobile E-mail Address (alternative) optional	Telephone Number - Home Telephone Number - Work Telephone Number - Mobile E-mail Address E-mail Address (Alternative)

### Usual residence

Question		AVETMISS field
5. What is the address and postcode of the suburb, locality or town in which you usually live?	Client File:	
Please provide the physical address (street number and name not post office box) where	Building/Property	Building/Property Name Flat/Unit Number
you usually reside rather than any temporary address at which you reside for training, work or	Flat/Unit Number	Street or Lot Number
other purposes before returning to your home. If you are from a rural area, use the address	(i.e., 5 or Lot 12) Street Name	Street Name Suburb, locality or town
from your state's or territory's 'rural property addressing' or 'numbering' system as your residential street address.	Suburb, locality ortown	State/Territory
	State/Territory ————————————————————————————————————	Postcode

#### Postal address

Question		AVETMISS field
6. What is your postal address (if different from above)?	Building/Property Name Flat/Unit Number Street Number Street Name PO box or roadside delivery box Suburb, locality or town State/Territory	Client Contact Detail File:  Client Contact Detail File:  Building/Property Name Flat/Unit Number Street Number Street Name PO box or roadside delivery box Suburb, locality or town State/Territory Postcode E-mail address
	Postcode E-mail address	





# Language and cultural diversity

Question		AVETMISS field
7. In which country were you born?	Australia Other - please specify	Country Identifier
8. Do you speak a language other than English at home? (If more than one language, indicate the one that is spoken most often)	No, English Only Yes, other - Please specify	Language Identifier
9. Are you of Aboriginal or Torres Strait Islander origin? (For persons of both Aboriginal and Torres Strait Islander origin, mark both 'Yes' boxes.)	No Yes, Aboriginal Yes, Torres Strait Islander	Indigenous Status Identifier

# Disability

Question		AVETMISS field
10. Do you consider yourself to have a disability, impairment or long-term condition? No – Go to Question 12	Yes No	Disability Flag
<ul><li>11. If Yes, please indicate the areas of disability, impairment or long-term condition:</li><li>(You may indicate more than one area.)</li></ul>	Hearing/deaf Physical Intellectual Learning Mental Health Condition Acquired brain impairment Vision Medical condition Other	Disability Type Identifier

### Schooling

Question		AVETMISS field
12. What is your highest COMPLETED school level? (Tick ONE box only) Never attended school – Go to Question 14	Completed Year 12 Completed Year 11 Completed Year 10 Completed Year 9 or Equivalent Completed Year 8 or Lower Never attended School	Highest School Level Completed Identifier
13. Are you still attending secondary school?	Yes No	At School Flag



### Previous qualification achieved

Question					AVETMISS field
14. Have you SUCCESSFULLY completed any of the qualifications listed in question 15?		Ye Ne	es o		Prior Educational Achievement Flag
Yes - go to question 15.					
No - go to question 16.					
Question					Victorian field
15. If Yes, please enter <b>one</b> of these Prior Educational Achievement Recognition Identifier <b>any</b> applicable qualification level.	A	E	I		Prior Educational Achievement Identifier
A - Australian				008 – Bachelor Degree or Higher Degree	
E - Australian equivalent I - International				410 – Advanced Diploma or Associate Degree	

420 - Diploma or Associate Diploma

514 - Certificate III or Trade Certificate

990 - Certificates other than the above

511 - Certificate IV or Advanced

Certificate/Technician

521 - Certificate II

524 - Certificate I

Note: If you have multiple Prior Educational Achievement Recognition Identifiers for any one qualification, use the following priority order to determine which identifier to use:

Α	-	Aı	ist	ral	liar	۱.

E	- Australian	equivalent

I - International



# Employment

Question		AVETMISS field
16. Of the following categories, which BEST describes your current employment status? (Tick ONE box only)	<ul> <li>01 - Full-time employee</li> <li>02 - Part-time employee</li> <li>03 - Self-employed - not employing others</li> <li>04 - Self-employed - employing others</li> <li>05 - Employed - unpaid worker in a family business</li> <li>06 - Unemployed - seeking full-time work</li> <li>07 - Unemployed - seeking part-time work</li> <li>08 - Not employed - not seeking employment</li> </ul>	Labour Force Status Identifier
Question		Victorian field
<ul><li>17. Which of the following classifications BEST describes your current or recent occupation?</li><li>(Tick ONE box only)</li><li>If never employed go to Question 19.</li></ul>	<ol> <li>Managers</li> <li>Professionals</li> <li>Technicians and Trade Workers</li> <li>Community and Personal Service Workers</li> <li>Clerical and Administrative Workers</li> <li>Sales Workers</li> <li>Machinery Operators and Drivers</li> <li>Labourers</li> <li>Other</li> </ol>	Client Occupation Identifier
18. Which of the following classifications BEST describes the Industry of your current or previous Employer?	<ul> <li>A - Agriculture, Forestry and Fishing</li> <li>B - Mining</li> <li>C - Manufacturing</li> <li>D - Electricity, Gas, Water and Waste Services</li> <li>E - Construction</li> <li>F - Wholesale Trade</li> <li>G - Retail Trade</li> <li>H - Accommodation and Food Services</li> <li>I - Transport, Postal and Warehousing</li> <li>J - Information Media and telecommunications</li> <li>K - Financial and Insurance Services</li> <li>L - Rental, Hiring and real Estate Services</li> <li>M - Professional, Scientific and Technical Services</li> <li>N - Administrative and Support Services</li> <li>O - Public Administration and Safety</li> <li>P - Education and Training</li> <li>Q - Health Care and Social Assistance</li> <li>R - Arts and recreation Services</li> </ul>	Client Industry of Employment



# Study reason

program/traineeship/apprenticeship?       03 - To start my         (Tick ONE box only)       04 - To try for a         05 - To get a be       06 - It was a red         07 - I wanted ex       08 - To get into         12 - For person       11 - Other rease	o my existing business o wn business different career etter job or promotion quirement of my job ktra skills for my job another program of study al interest or self-development



### Victorian Student Number

To be completed by all students aged up to 24 years.

Since 2009 in schools and since 2011 for vocational education and training (VET) organisations and Adult Community Education providers, a Victorian Student Number (VSN) has been allocated upon enrolment to each individual student aged up to 24 years.

Students must report their VSN on all subsequent enrolments at a Victorian school or training organisation. In particular, all students who are currently enrolled in either a VET provider or a Victorian school (including those already participating in a VET in schools' program) should obtain their VSN from their current education or training organisation and report their VSN on this enrolment form.

Students who are enrolling for the first time since the VSN was introduced will get a new VSN.

Question		Victorian field
20. Enter your Victorian Student Number (VSN)		Victorian Student Number
	No more questions if you provided your VSN.	
21. Have you attended any Victorian school since 2009, or done any training with a vocational education and training (VET)	No - I have not attended a Victorian school since 2009 or a TAFE or other VET training provider since	OFFICE USE:
registered training organisation or an Adult and Community Education provider in Victoria since 2011?	the beginning of 2011. No more questions if you answer No above.	Code VSN as 888 888 888
	Yes - I have attended a Victorian school since 2009:	Leave VSN blank
	Most recent Victorian school attended.	
	and / or	
	Yes - I have participated in training at a TAFE or other	Leave VSN blank
training organisation since the beginning of 2 List the most recent training organisations with wh have participated in training in Victoria since 2011 to 3 training organisations)	training organisation since the beginning of 2011	NOTE: Training providers are not required to store details of
	have participated in training in Victoria since 2011 (List up	schools and training organisations previously attended on their student management system. This information may be requested by the VSN team to
		help the team to ensure that they allocate only one VSN to each student over time and over all training organisations attended.





From 1 January 2015, we [insert RTO name] can be prevented from issuing you with a nationally recognised VET qualification or statement of attainment when you complete your program if you do not have a Unique Student Identifier (USI). If you have not yet obtained a USI, you can apply for it directly at <u>http://www.usi.gov.au/create-your-USI/</u> on computer or mobile device.

Question	AVETMISS field
22. Enter your Unique Student identifier (if you already have one)	Unique Student Identifier

Advice to RTOs: if you want to apply for USIs on behalf of your students (clients), please use the questions in the following section. Alternatively, a copy of the ID document can be obtained instead of recording this information.

Australian birth certificate: note that different details are required depending on the jurisdiction of issue. RTOs that wish to include the birth certificate option in their enrolment form should note the information items required set out at. Alternatively, they may wish not to include 'birth certificate' in their form.





### USI application through your RTO (if you do not already have one)

#### Application for Unique Student Identifier (USI)

If you would like us [insert RTO name] to apply for a USI on your behalf you must authorise us to do so and declare that you have read the privacy information at <u>Australian Government USI</u>. You must also provide some additional information as noted at the end of this form so that we can apply for a USI on your behalf.

I [NAME] .....authorise

[insert RTO name].....to apply pursuant to sub-section 9(2) of the Student Identifiers Act 2014, for a USI on my behalf.

□ I have read and I consent to the collection, use and disclosure of my personal information (which may include sensitive information) pursuant to the information detailed at <u>Australian Government USI</u>, and NCVER policies, procedures and protocols published on <u>NCVER's</u> website.

Town/City of Birth \_\_\_\_

(please write the name of the Australian or overseas town or city where you were born)

We will also need to verify your identity to create your USI.

Please provide details for one of the forms of identity below.

Please ensure that the name written in 'Personal Details' section is exactly the same as written in the document you provide below.

Australian Driver Licence

State: \_\_\_\_\_

Licence Number: \_\_\_\_\_

Medicare Card

Medicare card number	
----------------------	--

Individual reference number (next to your name on Medicare card): \_\_\_\_

Blue

Card colour: (select which applies)

Green Expiry date \_\_\_\_/ (format MM/YYYY)

(month/year)

(day/month/year)

Yellow

Australian Birth Certificate

Australian Birth Certificate



Expiry date \_\_\_/\_\_\_\_ (format DD/MM/YYYY)

State/Territory	
Details vary according to State/Territory (see note	e above)
Australian Passport	
Passport number	
Non-Australian Passport (with Australian Visa)	
Passport number	Country of issue
Immicard	
Immicard Number	
Citizenship Certificate	
Stock number	Acquisition date//
day/month/year)	
Certificate of Registration by Descent	
Acquisition date//	
(day/month/year)	

Advice to RTOs: The *Student Identifiers Act 2014* (s.11) requires RTOs to destroy personal information collected from individuals <u>solely</u> for the purpose of applying for a USI on their behalf as soon as practicable after the application has been made or the information is no longer needed for that purpose. If you are required by or under a law to retain this information, then you may wish to include a statement on the form to explain that.

Under Standard 3.6 (d), you are required to ensure the security of the USI and all related documentation under your control, including information stored in your student management systems.



# Commencing program cohort identifier

23. Would you describe yourself as belonging to any of the following cohorts?       AS – Asylum seeker       Commencing Program Cohort Identifier         (You can select up to 3 cohorts)       HS – Head start apprentice/trainee       JV – Jobs Victoria Employment Network client         LN – A learner with literacy, numeracy and digital literacy needs       RW – Retrenched worker       RC – Reconnect program student         VT – Veteran       WR – Woman returning to work       NNNNNN – No specific cohort	Question		Victorian field
	any of the following cohorts?	FS – Learner facing financial stress HS – Head start apprentice/trainee JV – Jobs Victoria Employment Network client LN – A learner with literacy, numeracy and digital literacy needs RW – Retrenched worker RC – Reconnect program student VT – Veteran WR – Woman returning to work	





### Student enrolment privacy notice

Under Victorian and federal privacy legislation, students must be provided with a privacy notice informing them about the ways their personal information will be collected and handled when they enroll for VET.

As part of this process, the following Victorian Government VET Student Enrolment Privacy Notice has been prepared for your use. It must be incorporated into your enrolment forms for all students commencing or re-enrolling from 2011. It should be customised to include your training provider contact details, as relevant.

At the same time, you will need to insert your own Student Enrolment Privacy Notice, describing how your training organisation collects and handles student data following enrolment. As necessary, this should include any relevant privacy notifications relating to Commonwealth initiatives and/or federal privacy requirements (i.e., Commonwealth VET Student Loans formally Commonwealth VET Fee Help or the Unique Student Identifiers scheme). You will also need to meet the privacy statement requirements of the NCVER data collection as outlined on the Australian Government <u>Department of Jobs, Skills, Industry and Regions</u> website. Preferably, privacy notice information should be presented to students in a coordinated way.

Where electronic enrolment forms are provided, appropriate electronic confirmation should be obtained from each student to ensure that the student details provided are correct and that the student has acknowledged the Victorian Government VET Student Enrolment Privacy Notice.





### Victorian Government VET Student Enrolment Privacy Notice

The Victorian Government, through the Department of Jobs, Skills, Industry and Region (the Department), develops, monitors and funds vocational education and training (VET) in Victoria. The Victorian Government is committed to ensuring that Victorians have access to appropriate and relevant VET services. Any personal information collected by the Department for VET purposes is protected in accordance with the *Privacy and Data Protection Act 2014* (Vic) and the *Health Records Act 2001* (Vic).

#### Collection of your data

[RTO] is required to provide the Department with student and training activity data. This includes personal information collected in the [RTO] enrolment form and unique identifiers such as the Victorian Student Number (VSN) and the Commonwealth's Unique Student Identifier (USI).

[RTO] provides data to the Department in accordance with the Victorian VET Student Statistical Collection Guidelines, available at <u>DJSIR website</u>.

#### Use of your data

The Department uses student and training data, including personal information, for a range of VET purposes including administration, monitoring and planning, including interaction between the Department and Student where appropriate.

The data may also be subjected to data analytics, which seek to determine the likelihood of certain events occurring (such as program or subject completion), which may be relevant to the services provided to the student.

#### Disclosure of your data

As necessary and where lawful, the Department may disclose VET data, including personal information, to its contractors, other government agencies, professional bodies and/or other organisations for VET-related purposes. This includes disclosure of VET student and training data to the Commonwealth and the National Centre for Vocational Education Research (NCVER).

#### Legal and Regulatory

The Department's collection and handling of enrolment data and VSNs is authorised under the *Education and Training Reform Act 2006* (Vic). The Department is also authorised to collect and handle USIs in accordance with the *Student Identifiers Act 2014* (Cth) and the *Student Identifiers Regulation 2014* (Cth).

#### **Survey participation**

You may be contacted to participate in a survey conducted by NCVER or a Department-endorsed project, audit or review relating to your training. This provides valuable feedback on the delivery of VET programs in Victoria.

Please note you may opt out of the NCVER survey at the time of being contacted.

#### Consequences of not providing your information

Failure to provide your personal information may mean that it is not possible for you to enroll in VET and/or to obtain a Victorian Government VET subsidy.





#### Access, correction and complaints

You have the right to seek access to or correction of your own personal information. You may also complain if you believe your privacy has been breached.

For further information, please contact [RTO]'s Privacy Officer in the first instance by phone [#] or e-mail [#].

#### Further information

For further information about the way the Department collects and handles personal information, including access, correction and complaints, go to <u>Department of Jobs, Skill, Industry and Regions</u> website.

For further information about Unique Student Identifiers, including access, correction and complaints, go to <u>Australian</u> <u>Government USI</u> website.

I acknowledge that I have read the Victorian Government's VET Student Enrolment Privacy Notice.

[Insert a "tick box" to confirm acknowledgement of the privacy notice as a prerequisite for online enrolments.]





# Appendix 2: Websites and publications

The following websites provide more detailed information about aspects of the statistical collection.

Organisation	Website
Australia Post	http://auspost.com.au/
	Go to this site to download Australia Post's latest postcode reference file - the Postal Address File.
Australian Skills Quality Authority (ASQA)	http://www.asqa.gov.au/
Department of Jobs, Skills, Industry and Region - Data collection	https://www.vic.gov.au/training-data-collection Provides information about submitting data in the statistical collection and a link to a validation supplement to these guidelines which describes the various validations and their impact on data accepted and used by the Department.
Department of Jobs, Skills, Industry and Region - Skills Victoria Training System	URL for submitting your data in the statistical collection and should be bookmarked in your browser. Access the Skills Victoria Training System   vic.gov.au (www.vic.gov.au)
Department of Jobs, Skills, Industry and Region - Skills First	https://www.skills.vic.gov.au/s/how-to-check-your-eligibility
	Go to this site for more information about Skills First.
Department of Education and Training - VSN	vsn number victoria
	Technical information about the VSN can be obtained from the VSN team by emailing vsr@edumail.vic.gov.au.
National Centre for Vocational Education Research (NCVER)	http://www.ncver.edu.au/avetmiss/21055.html
	Contains information on the Australian Vocational Education and Training Management Information Statistical Standard (AVETMISS) and the VET Provider Collection. Data submitted to SVTS is included in the national VET Provider collection.
National Training Register (TGA)	http://www.training.gov.au/
	Information about nationally accredited programs, subjects and training organisations can be accessed on the TGA site.
Office of the Australian Information Commissioner	https://www.oaic.gov.au/privacy-law/rights-and-responsibilities
	provides a summary of the information privacy principles that apply to the statistical collection.
Office of the Victorian Privacy Commissioner	Office of the Victorian Information Commissioner – Freedom of Information   Privacy   Data Protection (ovic.vic.gov.au)
	Information on Victoria's privacy obligations that apply to the statistical collection.





Publications	The following publications are referred to in this document:
	Australian Bureau of Statistics, Australian Standard Classification of Languages (ASCL), Release 18/7/2016
	Australian Bureau of Statistics, Field of Education (ASCED) Release 22/8/2001
	Australian Bureau of Statistics, Country of Birth Standard SACC), Release 24/4/2024
	OSCA – Occupation Standard Classification for Australia, 2024, version 1.0.
	Australian and New Zealand Standard Industrial Classification (ANZSIC)
	Australian Bureau of Statistics, Australian Standard Classification of Countries (SACC), Release 27/6/2016
	Latest information is available on the ABS website www.abs.gov.au
Unique Student Identifier	http://www.usi.gov.au/
Victorian Registration and Qualifications Authority (VRQA)	http://www.vrqa.vic.gov.au/



Page | 224



# Appendix 3: Summary of Changes

The Summary of Changes to Victorian VET Student Statistical Collection Guidelines document is a separate document published on SVTS each time changes are being implemented and maybe outside the annual publication cycle of the guidelines and can be located on the SVTS document section and the <u>DJSIR website</u>.



Page | 225



# Appendix 4: Specific reporting requirements

Note: Training providers should always refer to the latest Contract Notifications (CNs) and other documents such as the Funded Course Report, which may update specific reporting requirements from time to time.

Item	Reporting requirement		
	For participants in the Asylum Seeker VET Program, training providers must:		
Program	<ul> <li>report the Funding Source Identifier 'ASP' or 'ASL', unless they are participating under a different initiative (e.g. 'GSP' for skill sets). Do not use 'L' or 'P'</li> <li>grant a concession for Programs at AQF level 4 and below, so they must be reported with the Fee Exemption/Concession Type Identifier (1st character) as either:</li> </ul>		
	<ul> <li>a value to show the type of concession the individual already holds (i.e., `H' if they hold a Health Care Card), or</li> <li>`A' to indicate they don't hold a concession card, but has been granted a concession as part of the Asylum Seeker VET Program</li> </ul>		
	• report the Commencing Program Cohort Identifier 'AS'.		
	Note: From 1 January 2024, the <i>Eligibility Exemption Indicator</i> no longer needs to be set to 'Y' for new commencements in the Asylum Seeker VET Program.		
Eligibility Exemptions Initiative	The Eligibility Exemption Initiative ended on 31 December 2022. Continuing students originally enrolled with the Eligibility Exemption Indicator set to 'Y' should continue to be reported this way until they complete or withdraw from their program.		
JobTrainer	The JobTrainer initiative ended for new commencements on 31 December 2022. Continuing students, including those who transition to superseding qualifications, should continue to be reported under the relevant JobTrainer Funding Source Identifier.		
'Free TAFE short courses'	Free TAFE Short Courses are identified in the Funded Programs Report and are also identified here: <u>https://www.vic.gov.au/free-tafe</u> .		
	TAFEs must grant a fee waiver to students enrolling in any of these skill sets.		
	TAFEs must report:		
	Funding Source Identifier 'GSP',		
	<ul> <li>The 1<sup>st</sup> character matches a valid value as identified for the Fee Exemption/Concession Type Identifier, which is applicable to the student, and</li> </ul>		
	• Fee Exemption/Concession Type Identifier (2nd character) value of 'S'.		
	A student's participation in these skill sets will not impact their 'Free TAFE' entitlement.		
Free TAFE for Priority Courses (TAFE/Dual Sector	Where the training provider has granted a Fee Waiver for a program on the Free TAFE for Priority Courses List, the associated training activity must be reported using the Fee Exemption/ Type Identifier where:		
only)	<ul> <li>the 1<sup>st</sup> character matches a valid value as identified for the <i>Fee Exemption/Concession Type Identifier</i>, which is applicable to the student,</li> <li>the 2<sup>nd</sup> character must be `T'.</li> </ul>		





Pre-accredited withdrawn or not satisfactorily	ACFE providers who deliver pre-accredited and non-assessable training, where the student either withdraws or doesn't satisfactorily complete the training, are required to continue to report the <i>Outcome Identifier – National</i> value of 82, with two distinctions,
completed delivery	When the student withdraws from the training, training providers are required to continue to report the <i>Outcome Identifier – National</i> value of 82, but now they are also required to report the hours the student attended prior to withdrawal in the <i>Hours Attended</i> field.
	When the student has attended some training but has not met the Training Providers requirements to satisfactorily complete the subject, the Training Provider continues to report the <i>Outcome Identifier – National</i> value of 82 but does NOT report any <i>Hours Attended</i> .
	By combining the reporting of <i>Outcome Identifier – National</i> value of 82 with or without the reporting of <i>Hours Attended</i> , the Department can distinguish between withdrawn and not satisfactorily completed training for pre-accredited training delivery.
Reporting of VCE/VPC units	Where delivering the Victorian Certificate of Education ( $VCE$ ) – including the VCE Vocational Major or the Victorian pathways Certificate ( $VPC$ ), the Training Provider must report all subjects against the relevant $VCE$ or $VPC$ program code as identified in the Funded Programs Report, including VET units undertaken towards completion of the ' $VCE$ ' or ' $VPC$ '.
Skills First Youth Access	If a training provider grants a Fee Waiver under this initiative, they must report: • Fee Exemption/Concession Type Identifier (2nd character) value of 'E' or 'I'
Skills First Aboriginal Access fee waiver	<ul> <li>If a training provider grants a Fee Waiver under this initiative, report the:</li> <li>Indigenous Status Identifier value of either 1, 2 or 3,</li> <li>Client Tuition Fee value of zero ('0'),</li> <li>Fee Exemption/Concession Type Identifier (1<sup>ST</sup> character) value of 'O' (OTHER), and</li> <li>Fee Exemption/Concession Type Identifier (2<sup>ND</sup> character) value of 'F'.</li> </ul> The reason for reporting the 'Fee Exemption/Concession Type Identifier' first character = 'O' (OTHER) is to ensure students who are eligible for the Disengaged Youth Loading receive the loading. As a reminder, this subsidy loading is paid where the student is aged 15-19, does not hold a year 12 or a Certificate II or above qualification, and is eligible for a concession. Training providers are not required to ask Aboriginal and/or Torres Strait Islander students whether they have a concession card.

